

## The Dog Law Enforcement Office Report to the Pennsylvania General Assembly

**April 2012** 

#### **Table of Contents**

Overview	. 2
Dog Licenses	. 3
Kennel Licenses	
Out-of-State Dealers	. 3
Dog Law Inspection and Enforcement Activities	
Citation Issuance	. 3
Dogs Seized and Impounded and Total Reimbursements	. 3
Payments Made from the Dog Law Restricted Account	. 3
Licensing Fees	. 4
Recommendations for 2012	. 4

#### **Overview**

The Pennsylvania Department of Agriculture Act 225 of 1982, as amended by Act 119 of 2008 has been charged with enforcing the commonwealth's Dog Law.

The Dog Law Enforcement Office of the Pennsylvania Department of Agriculture enforces the laws and regulations, including licensing of individual dogs, licensing and inspection of kennels, activities related to dogs that are found running at large or classified as dangerous, and processing claims for livestock damage caused by dogs and coyotes.

As required by Section 906 of the Dog Law, this report to the General Assembly provides:

- State dog wardens by county Appendix A
- Number of dog licenses issued by county Appendix B
- Number of kennel licenses issued in each kennel class by county Appendix C
- Number of out-of-state dealer licenses issued Appendix D
- Total funds collected from license fees
- Number of kennel inspections performed, by kennel class, including the number of dogs kept at each inspected kennel and the county of location
   Appendix E and F
- Number of kennel licenses and out-of-state dealer licenses refused, revoked or suspended and the reasons for such refusals, revocations or suspensions
- Number of citations issued by county and the disposition of each citation Appendix G
- Number of dogs seized and impounded and the total reimbursements made by the department for the transportation, care and feeding of such dogs - Appendix H
- Total payments made by the department from the Dog Law Restricted Account and the reasons for such payments

#### **Dog Licenses**

Individual dog licenses in Pennsylvania are sold through the county treasurers. Revenues from the sale of annual and lifetime licenses are directed to the Dog Law Restricted Account. Philadelphia County and the cities of Harrisburg, Altoona, Erie, Pittsburgh and Scranton maintain local dog licensing programs and retain licensing revenues generated. This report does not include sales or revenue generated within those cities.

In 2011, there were 920,797 individual dog licenses sold, including 884,731 annual and 36,066 lifetime licenses, generating \$5,635,267 in revenue (Appendix B).

#### Kennel Licenses

The Dog Law Enforcement Office licensed 2,185 kennels in Pennsylvania in 2011, producing \$403,075 in license fees directed to the **office's r**estricted account (Appendix C).

#### Out-of-State Dealers

In 2011, 92 out-of-state dealers were licensed, generating \$16,400 in revenue for the restricted account (Appendix D).

#### Dog Law Inspection and Enforcement Activities

A total of 4,742 kennel inspections were completed in 2011(Appendix E).

#### Citation Issuance

The Dog Law Enforcement Office refused one kennel license application in 2011. The application was refused because the applicant was convicted of animal cruelty within the past ten years. No kennel licenses were revoked or suspended.

In 2011, 3,142 summary citations were issued, as well as 50 misdemeanor charges. These numbers included citations related to kennel inspections and other violations of the Dog Law, including but not limited to failure to license, dogs running at large or abandoned and dangerous dogs (Appendix G).

#### Dogs Seized and Impounded and Total Reimbursements

The Dog Law Enforcement Office plays a critical role in managing stray dogs by assisting with capturing and transporting dogs to shelters. In addition, during 2011, shelters and municipalities received payments from the restricted account for reimbursement of costs related to transportation, feeding and care of stray dogs. A total of \$374,670 was paid for 12,489 dogs statewide (Appendix H).

#### Payments Made from the Dog Law Restricted Account

All revenue and expenses related to the Dog Law Enforcement Office are credited and disbursed from the Dog Law Restricted Account, as required by Section 1001 of the Dog Law. No dollars from the general fund are directed to the account.

#### Licensing Fees

The primary source of revenue is the sale of individual dog licenses, supplemented by kennel licenses, and fines that are capped at approximately \$70,000 annually. For 2011, approximately \$5.6 million was generated by the sale of individual dog licenses, representing more than 90 percent of the revenue.

The payments from the Dog Law Restricted Account during 2011 were:

Personnel Costs	\$5,314,088.74
Administrative Overhead	\$411,000.00
Operating Expenses (Including Holding and Disposing Payment)	\$1,739,932.93
Grants and Animal Control Contracts	\$668,100.08
Domestic Animal Damage Claims	\$29,009.96
Purchase of Fixed Assets	\$0.00
Total Payments	\$8,162,131.71
Balance as of 12/31/11	\$1,181,389.49

#### Recommendations for 2012

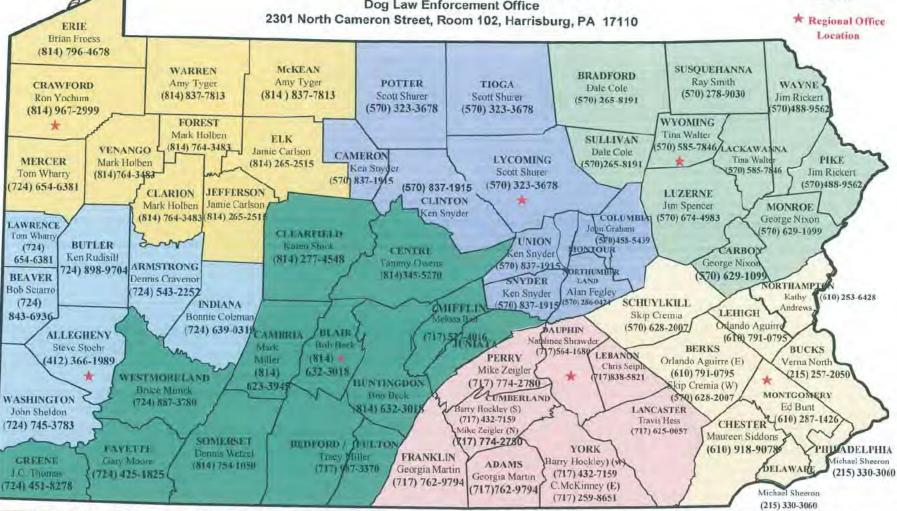
The Dog Law Enforcement Office's main focus for 2012 is to restore the solvency of the Dog Law Restricted Account. Enforcement of the dog law must be maintained and the increased sale of dog licenses is vital to financial future of the office.

### Appendix A

#### PENNSYLVANIA DEPARTMENT OF AGRICULTURE

Dog Law Enforcement Office

Rev 2-1-12



Region I - Brad Shields, Supervisor 13410 Dunham Rd.

Meadville, PA 16335 Region: (814) 332-6890 Office: (814)796-9102

Region II - Ned Lucas, Supervisor 542 County Farm Rd., Suite #102 Montoursville, PA 17754 Region: (570) 433-2640. Office(814)343-2508 Region III - Ellen Howarth, Supervisor Rt. 92 South, Box C Tunkhannock, PA 18657 Region: (570)836-2181, Office: (570) 563-1840 Region VII - Kristen Penn, Supervisor 1015 Bridge Rd Collegeville, PA 19426-1179

Region: (610) 489-1003, Office: (717) 957-4751

Region IV - Brad Shields, Supervisor 6 McIntyre Road Gibsonia PA 15044

Region: (724) 443-1585, Office: (814)796-9102

Region V - Harold Walstrom, Supervisor 1307 7th Street Alloona, PA 16601 Region (814) 946-7315. Office: (814) 857-5473

Lynn M Diehl, Director Dog Law Enforcement Office Headquarters 2301 N. Cameron Street, Harrisburg, PA 17110

Doctor Danielle Ward. State Veterinarian

REGION VI - Kristen Penn, Supervisor Office: (717) 957-4751, Region: (717)787-3062

Kennel Compliance Specialists - KCS 215-969-3595 717-492-9301 717-838-7248 717-751-6886 Joe Loughlin Megan Horst Cole Warminsky Matt Allwein

KCS Supervisor DD Coordinator 717-274-3067 717-392-2692 Kristen Donmoyer Richard Hess

## Appendix B

### COMPILED FROM COUNTY TREASURER'S MONTHLY REPORTS 2011 DOG LICENSE SALES DECEMBER 1, 2010 THROUGH DECEMBER 31, 2011 LICENSE AND INDIVIDUAL SALES BREAKDOWN

REGION 1	Individual Count	Individual Sales	Lifetime Count	Lifetime Sales	Total Count	Total Sales
CLARION	6,223	\$33,059.00	162	\$5,090.00	6,385	\$38,149.00
CRAWFORD .	11,646	\$61,183.00	299	\$9,080.00	11,945	\$70,263.00
ELK	4,173	\$21,816.00	227	\$6,610.00	4,400	\$28,426.00
ERIE	12,888	\$65,329.00	562	\$16,720.00	13,450	\$82,049.00
FOREST	926	\$4,700.00	38	\$1,190.00	964	\$5,890.00
JEFFERSON	8,254	\$44,646.00	272	\$8,830.00	8,526	\$53,476.00
MCKEAN	6,298	\$32,307.00	119	\$3,610.00	6,417	\$35,917.00
MERCER	16,005	\$82,954.00	337	\$9,980.00	16,342	\$92,934.00
VENANGO	7,474	\$39,545.00	400	\$11,970.00	7,874	\$51,515.00
WARREN	4,194	\$21,905.00	368	\$10,940.00	4,562	\$32,845.00
REGION 1 TOTAL	78,081	\$407,444.00	2,784	\$84,020.00	80,865	\$491,464.00

REGION 2	Individual Count	Individual Sales	Lifetime Count	Lifetime Sales	Total Count	Total Sales
CAMERON	845	\$4,275.00	13	\$370.00	858	\$4,645.00
CLINTON	3,224	\$16,976.00	348	\$10,460.00	3,572	\$27,436.00
COLUMBIA	9,257	\$47,715.00	312	\$9,110.00	9,569	\$56,825.00
LYCOMING	10,714	\$54,872.00	670	\$19,750.00	11,384	\$74,622.00
MONTOUR	2,357	\$12,015.00	120	\$3,560.00	2,477	\$15,575.00
NORTHUMBERLAND	8,749	\$44,959.00	349	\$10,350.00	9,098	\$55,309.00
POTTER	2,954	\$15,115.00	. 39	\$1,090.00	2,993	\$16,205.00
SNYDER	4,785	\$26,320.00	128	\$4,010.00	4,913	\$30,330.00
TIOGA	5,756	\$29,385.00	76	\$2,220.00	5,832	\$31,605.00
UNION	4,437	\$23,471.00	148	\$4,600.00	4,585	\$28,071.00
REGION 2 TOTAL	53,078	\$275,103.00	2,203	\$65,520.00	55,281	\$340,623.00

REGION 3	Individual Count	Individual Sales	Lifetime Count	Lifetime Sales	Total Count	Total Sales
BRADFORD	10,774	\$55,306.00	140	\$4,230.00	10,914	\$59,536.00
CARBON	4,506	\$22,897.00	197	\$5,930.00	4,703	\$28,827.00
LACKAWANNA	9,154	\$44,440.00	207	\$6,030.00	9,361	\$50,470.00
LUZERNE	ZERNE 29,330		654	\$19,300.00	29,984	\$167,815.00
MONROE	13,193		277	\$8,320.00	13,470	\$74,207.00
PIKE	5,232	\$26,209.00	150	\$4,290.00	5,382	\$30,499.00
SULLIVAN	1,333	\$6,983.00	21	\$610.00	1,354	\$7,593.00
SUSQUEHANNA	6,491	\$32,330.00	103	\$3,010.00	6,594	\$35,340.00
WAYNE	6,259	\$31,992.00	307	\$8,990.00	6,566	\$40,982.00
WYOMING	4,290	\$22,175.00	96	\$2,770.00	4,386	\$24,945.00
REGION 3 TOTAL	90,562	\$456,734.00	2,152	\$63,480.00	92,714	\$520,214.00

## Appendix B

# COMPILED FROM COUNTY TREASURER'S MONTHLY REPORTS 2011 DOG LICENSE SALES DECEMBER 1, 2010 THROUGH DECEMBER 31, 2011 LICENSE AND INDIVIDUAL SALES BREAKDOWN

REGION 4	Individual Count	Individual Sales	Lifetime Count	Lifetime Sales	Total Count	Total Sales
ALLEGHENY	100,261	\$510,070.00	1,731	\$51,210.00	101,992	\$561,280.00
ARMSTRONG	12,050	\$64,154.00	375	\$11,130.00	12,425	\$75,284.00
BEAVER	20,764	\$105,079.00	342	\$10,140.00	21,106	\$115,219.00
BUTLER	25,166	\$129,481.00	519	\$15,690.00	25,685	\$145,171.00
FAYETTE	14,714	\$78,478.00	392	\$11,640.00	15,106	\$90,118.00
GREENE	6,808	\$37,423.00	56	\$1,830.00	6,864	\$39,253.00
INDIANA	. 12,437	\$68,768.00	523	\$16,130.00	12,960	\$84,898.00
LAWRENCE	13,101	\$68,015.00	232	\$6,840.00	13,333	\$74,855.00
WASHINGTON	21,834	\$108,449.00	508	\$15,000.00	22,342	\$123,449.00
WESTMORELAND	43,329	\$224,849.00	1,825	\$54,960.00	45,154	\$279,809.00
REGION 4 TOTAL	270,464	\$1,394,766.00	6,503	\$194,570.00	276,967	\$1,589,336.00

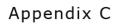
REGION 5	Individual Count	Individual Sales	Lifetime Count	Lifetime Sales	Total Count	Total Sales
BEDFORD	8,189	\$45,248.00	415	\$12,240.00	8,604	\$57,488.00
BLAIR	9,672	\$51,306.00	688	\$20,390.00	10,360	\$71,696.00
CAMBRIA	18,989	\$99,519.00	801	\$24,720.00	19,790	\$124,239.00
CENTRE	13,272	\$68,032.00	697	\$21,470.00	13,969	\$89,502.00
CLEARFIELD	13,311	\$72,623.00	674	\$20,640.00	13,985	\$93,263.00
FULTON	3,392	\$18,538.00	70	\$2,150.00	3,462	\$20,688.00
HUNTINGDON	7,260	\$38,901.00	269	\$8,170.00	7,529	\$47,071.00
JUNIATA	4,275	\$23,965.00	126	\$3,800.00	4,401	\$27,765.00
MIFFLIN	6,733	\$36,662.00	297	\$8,830.00	7,030	\$45,492.00
SOMERSET	16,100	\$86,192.00	233	\$6,970.00	16,333	\$93,162.00
REGION 5 TOTAL	101,193	\$540,986.00	4,270	\$129,380.00	105,463	\$670,366.00

REGION 6	Individual Count	Individual Sales	Lifetime Count	Lifetime Sales	Total Count	Total Sales
ADAMS	9,202	\$47,464.00	400	\$12,170.00	9,602	\$59,634.00
CUMBERLAND	9,228	\$45,833.00	1,239	\$36,290.00	10,467	\$82,123.00
DAUPHIN ·	11,364	\$57,223.00	1,258	\$37,670.00	12,622	\$94,893.00
FRANKLIN	19,968	\$103,738.00	566	\$17,030.00	20,534	\$120,768.00
LANCASTER	35,136	\$185,972.00	2,030	\$60,840.00	37,166	\$246,812.00
LEBANON	10,201	\$52,614.00	641	\$19,210.00	10,842	\$71,824.00
PERRY	5,116	\$26,645.00	278	\$8,760.00	5,394	\$35,405.00
YORK	26,464	\$134,647.00	2,729	\$81,970.00	29,193	\$216,617.00
REGION 6 TOTAL	126,679	\$654,136.00	9,141	\$273,940.00	135,820	\$928,076.00

## Appendix B

## COMPILED FROM COUNTY TREASURER'S MONTHLY REPORTS 2011 DOG LICENSE SALES DECEMBER 1, 2010 THROUGH DECEMBER 31, 2011 LICENSE AND INDIVIDUAL SALES BREAKDOWN

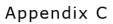
REGION 7	Individual Count	Individual Sales	Lifetime Count	Lifetime Sales	Total Count	Total Sales
BERKS	28,981	\$150,415.00	1,605	\$48,040.00	30,586	\$198,455.00
BUCKS	28,095	\$137,760.00	1,456	\$43,240.00	29,551	\$181,000.00
CHESTER	27,981	\$139,977.00	1,469	\$43,820.00	29,450	\$183,797.00
DELAWARE	11,324	\$55,268.00	758	\$21,280.00	12,082	\$76,548.00
LEHIGH	13,566	\$69,127.00	905	\$27,050.00	14,471	\$96,177.00
MONTGOMERY	27,894	\$137,328.00	1,448	\$42,560.00	29,342	\$179,888.00
NORTHAMPTON	11,571	\$58,456.00	872	\$25,980.00	12,443	\$84,436.00
PHILADELPHIA	0	\$0.00	0	\$0.00	0	\$0.00
SCHUYLKILL	15,262	\$79,697.00	500	\$15,190.00	15,762	\$94,887.00
REGION 7 TOTAL	164,674	\$828,028.00	9,013	\$267,160.00	173,687	\$1,095,188.00
3.				·		PETERS TO THE SENSELE, THE TIME AND AN AND AND AN EXPERIENCE THE SENSE AND AN AND AN AND AN AND AN AND AND AND
GRAND TOTAL	884 - 731	\$4.557.197.00	36 066	\$1 078 070 00	920 797	¢5 635 267 00







THE PARTICULAR SECTION AND ADDRESS AND ADD						r.ciiii	CI LICEIIS	Report	•							78
2011 License Counts	BK1	BK2	ВК3	CK1	CK2	CK3	CK4	CK5	CK6	DK1	DK2	DK3	DK4	DK5	DK6	K1
ADAMS	1	6	4	0	0	0	0	0	0	0	0	0	0	. 0	0	5
ALLEGHENY	6	20	36	0	0	0	0	0	0	0	0	. 0	0	0	0	13
ARMSTRONG	3	5		7.0	0	0	0	0	0	0	0	0	0	0	0	2
BEAVER	4	6	7	0	0	0	0	0	0	0	0	0	0	0	0	13
BEDFORD	2	3	1	0	0	0	0	0	0	0	. 0	0	0	0	0	1
BERKS	10	11	22	0	0	0	0	0	0	0	0	0	0	0	0	26
BLAIR	3	7	5	0	0	1	1	1	0	0	0	0	0	1	0	2
BRADFORD	1	4	2	0	0	0	0	0	0	0	0	0	0	0	0	5
BUCKS	4	4	27	0	0	0	0	1	0	0	0	0	0	0	. 0	49
BUTLER	2	8	. 8	0	0	0	0	0	0	0	0	0	0	0	0	6
CAMBRIA	0	5	5	0	0	0	0	0	0	. 0	0	0	. 0	0	0	2
CAMERON	1	0	0	0	0	0	0	0	0	0	0	0	0	0	0	0
CARBON	3	1	0	0	0	0	0	0	0	0	0	0	0	0	0	2
CENTRE	5	6	4	0	.0	0	. 2	0	0	0	0	0	0	0	0	6
CHESTER	10	12	31	0	1	0	4	. 0	2	0	0	0	0	0	0	26
CLARION	3	. 3	1	0	0	0	0	0	0	0	0	0	0	0	0	1
CLEARFIELD	4	. 3	2	0	0	1	0	0	0	0	0	0	1	0	0	7
CLINTON	2	1	2	0	0	0	0	0	0	0	0	0	0	0	0	0
COLUMBIA	0	8	3	0	0	0	0	0	0	0	0	0	0	0	0	1
CRAWFORD	2	3	1	0	0	0	0	0	0	0	0	0	0	0	0	12
CUMBERLAND	2	4	10	0	0	0	0	2	0	1	0	1	0	1	1	4
DAUPHIN	2	3	10	0	0	1	0	0	0	0	0	0	0	0	0	6
DELAWARE	4	4	10	. 0	0	0	0	0	0	0	0	0	0	0	0	3
ELK	. 0	5	0	0	0	0	0	0	0	0	. 0	0	0	0	0	0
ERIE	11	5	6	0	0	0	0	0	0	0	0	0	0	0	0	12
FAYETTE	0	5	5	0	0	0	0	0	0	0	0	0	0	0	0	12
FOREST	1	2	0	0	0	0	0	0	0	0	0	0	0	0	0	0
FRANKLIN	0	4	5	0	- 0	0	1	1	0	0	0	0	0	0	0	9
FULTON	1	0	0	0	0	0	0	0	0	0	0	0	0	0	0	1
GREENE	0	1	2	0	0	0	0	0	0	0	0	0	0	0	0	2
HUNTINGDON	1	2	1	0	0	0	0	0	0	0	0	0	. 0	0	0	5
INDIANA	2	5	4	0	0	0	0	0	0	0	0	0	0	0	1	2
JEFFERSON	1	2	. 2	0	. 0	0	0	0	0	0	0	0	0	0	0	0
JUNIATA	0	1	1	0	0	0	0	0	0	0	0	0	0	0	1	0
LACKAWANNA	2	2	5	0	0	0	0 .	0	0	0	0	0	0	0	0	3
LANCASTER	1	12	26	1	0	2	8	10	9	0	0	0	0	1	0	23
LAWRENCE	2	4	2	0	D	1	0	0	0	0	0	0	0	0	0	2
LEBANON	8	4	6	0	0	0	1	1	0	0	0	0	0	0	0	7
LEHIGH	2	3	18	0	0	0	0	0	0	0	0	0	0	0	0	8
LUZERNE	4	11	8	0	0	0	0	0	. 0	0	0	0	0	0	0	11
LYCOMING	1	0	3	0	0	0	0	0	0	0	0	0	0	0	. 0	1







Account to the Control of States							ICI LICENS
2011 License Counts	K2	K3	K4	K5	K6	NP	Total
ADAMS	1	0	0	- 0	. 0	4	21
ALLEGHENY	8	1	2	2	7	15	110
ARMSTRONG	0	0	0	0	0	1	12
BEAVER	5	1	0	0	1	4	41
BEDFORD	1	1	0	0	0	1	10
BERKS	6	5	1	4	2	8	95
BLAIR	5	1	1	2	0	2	32
BRADFORD	4	. 2	0	0	0	3	21
BUCKS	2	. 1	2	3	6	26	125
BUTLER	7	0	0	Ò	1	2	34
CAMBRIA	2	0	0	1	1	3	19
CAMERON	0	0	0	0	0	1	2
CARBON	1	0	0	0	1	1	9
CENTRE	6	0	0	0	0	4	33
CHESTER	16	3	0	3	4	17	129
CLARION	2	0	0	0	. 0	1	11
CLEARFIELD	3	0	0	. 1	0	6	28
CLINTON	3	0	0	0	0	1	9
COLUMBIA	3	2	0	0	0	1	18
CRAWFORD	7	1	0	0	0	2	28
CUMBERLAND	6	2	, 0	. 0	2	6	42
DAUPHIN	9	3	0	0	1	13	48
DELAWARE	5	0	2	1	6	4	39
ELK	0	0	0	0	0	2	7
ERIE	1	0	1	0	. 2	10	48
FAYETTE	6	1	0	0	1	. 3	33
FOREST	0	0	0	0	D	0	3
FRANKLIN	5	0	1	1	2	6	35
FULTON	3	0	0	0	0	0	5
GREENE	1	2	0	0	0	1	9
HUNTINGDON	2	0	0	0	0	1	12
INDIANA	4	1	0	0	0	-2	21
JEFFERSON	1	3	0	0	0	4	13
JUNIATA	3	1	0	0	0	0	7
LACKAWANNA	2	0	1	1	1	2	19
LANCASTER	57	4	4	3	2	12	175
LAWRENCE	0	۰. ٥	1	0	0	4	16
LEBANON	11	0	1	0	1	2	42
LEHIGH	4	1	0	. 2	1	5	44
LUZERNE	1	0	2	4	2	3	46
LYCOMING	4	0	0	1	1	1	12
MCKEAN	0	0	0	0	0	2	9







2011 License Counts	BK1	BK2	вкз	CK1	CK2	CK3	CK4	CK5	CK6	DK1	DK2	DK3	DK4	DK5	DK6	K1
MERCER	1	8	5	0	0	0	0	0	0		-0	0	0	0	0	4
MIFFLIN	0	3	1	0	3	0	1	1	0	0	0	0	0	0	1	4
MONROE	2	4	6	0	0	0	1	0	0	0	0	. 0	0	0	0	3
MONTGOMERY	5	6	35	0	0	0	0	0	. 0	0	0	0	0	0	0	12
MONTOUR	0	2	1	0	0	0	0	0	0	0	0	0	0	0	0	
NORTHAMPTON	3	3	. 8	0	0	0	0	1	0	0	0	0	0	0	0	14
NORTHUMBERLAND	0	4	3	0	. 0	0	0	0	0	0	0	0	0	0	0	4
PERRY	3	4	4	0	0	0	0	1	0	0	0	0	0	0	0	4
PHILADELPHIA	(2	1	8	0	0	0	0	0	0	0	0	0	0	0	0	1
PIKE	1	4	1	0	0	0	0	0	0	0	0	0	0	0	0	0
POTTER	2	1	0	0	0	0	0	0	0	0	0	0	0	0	0	1
SCHUYLKILL	5	5	6	0	0	1	0	0	0	0	0	0	0	0	0	8
SNYDER	0	3	2	0	0	0	0	1	0	0	0	0	0	0	0	2
SOMERSET	9	3	2	0	0	0	0	0	0	0	0	0	0	0	0	
SULLIVAN	. 0	0	1	0	0	0	0	0	0	0	0	0	0	0	0	0
SUSQUEHANNA	1	3	0	0	0	0	0	0	0	0	0	0	0	0	0	1
TIOGA	. 1	4	1	. 0	0	0	0	0	0	0	0	0	0	0	0	2
UNION	1	4	0	0	0	0	. 0	1	1	0	0	0	0	0	0	3
VENANGO	1	3	1	0	0	0	0	0	0	0	0	0	0	0	0	1
WARREN	2	1	2	0	0	0	0	0	0	0	0	0	0	0	0	
WASHINGTON	4	. 2	14	. 0	0	0	0	0	0	0	0	0	0	0	0	9
WAYNE	1	4	2	0	0	0	0	0	0	0	0	0	0	0	0	3
WESTMORELAND	7	15	18	0	0	0	0	0	0	0	0	. 0	0	0	0	20
WYOMING	1	2	3	0	0	0	0	0	0	0	0	0	0	0	0	2
YORK	11	9	. 25	. 0	0	2	1	0	0	0	0	0	0	1	0	19
Total	175	295	437	1	4	9	20	21	12	1	0	1	1	4	4	414

BK1: 1-10 dogs at any time

BK2: 11-25 dogs at any time

BK3: 26 or more dogs at any time

CK1: 50 dogs or less per year

CK2: 51-100 dogs per year

CK3: 101-150 dogs per year

CK4: 151-250 dogs per year

CK5: 251-500 dogs per year

CK6: 501 or more dogs per year

DK1: 50 dogs or less per year

DK2: 51-100 dogs per year

DK3: 101-150 dogs per year

DK4: 151-250 dogs per year

DK5: 251-500 dogs per year

DK6: 501 or more dogs per year

K1: 50 dogs or less per year

NP: Non-Profit

K2: 51-100 dogs per year

K3: 101-150 dogs per year

K4: 151-250 dogs per year

K5: 251-500 dogs per year

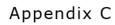
K6: 501 or more dogs per year

## Appendix C





reconstruction of the substitute.						110111	ici Licciis
2011 License Counts	K2	Кз	K4	K5	K6	NP	Total
MERCER	6	1	1	0	0	7	33
MIFFLIN	5	0	0	0	0	2	21
MONROE	1	1	- 1	0	2	. 5	26
MONTGOMERY	12	1	1	2	6	26	106
MONTOUR	0	0	0	0	0	1	4
NORTHAMPTON	3	0	0	2	0	12	46
NORTHUMBERLAND	4	1	0	0	0	2	18
PERRY	5	1	0	0	0	2	24
PHILADELPHIA	2	0	1	3	4	17	39
PIKE	2	0	0	0	. 0	1	9
POTTER	3	0	0	0	0	1	8
SCHUYLKILL	4	1	0	1	0	6	37
SNYDER	4	0	0	0	1	1	14
SOMERSET	4	1	0	0	0	1	24
SULLIVAN	0	0	0	0	0	0	1
SUSQUEHANNA	2	1	0	1	. 0	2	11
TIOGA	. 3	1	0	0	0	4	16
UNION	2	1	0	0	1	1	15
VENANGO	0	0	0	0	D	1	7
WARREN	1	0	0	0	0	2	9
WASHINGTON	5	2	. 0	0	1	6	43
WAYNE	0	1	0	0	0	2	13
WESTMORELAND	11	. 1	0	1	1	7	81
WYOMING	1	1	0	0	D	- 0	10
YORK	11	0	1	6	3	9	98
Total	298	51	24	45	64	304	2,185
					·		







recommendation of the same						Item	iei Liceiis	se izehoi	£							
2011 License Revenue (\$)	BK1	BK2		CK1	CK2	CK3	CK4	CK5	CK6	DK1	DK2	DK3	DK4	DK5	DK6	K1
ADAMS	100		-,,,,,,	0	0	0	0	0	0	- 0	0	0	0	0	0	375
ALLEGHENY	600	3,150	9,075	0	0	0	0	0	0	0	0	0	0	0	0	1,150
ARMSTRONG	300	675		0	0	0	0	0	0	0	0	0	0	0	0	150
BEAVER	400	900	1,750	0	0	0	0	0	0	0	0	0	0	. 0	0	975
BEDFORD	200	450	250	0	0	0	0	0	0	0	0	0	0	. 0	0	75
BERKS	1,100	1,650	5,500	0	0	0	0	0	0	0	0	0	0	0	0	1,950
BLAIR	300	1,050	1,250	0	0	300	400	500	0	0	0	0	0	500	0	150
BRADFORD	100	600	500	0	٥	0	0	0	0	0	0	0	0	. 0	. 0	300
BUCKS	400	600	7,000	0	0	. 0	0	500	0	0	0	0	0	0	0	3,600
BUTLER	200	1,200	2,000	0	0	0	0	0	0	0	0	0	0	0	0	450
CAMBRIA	0	750	1,250	0	0	0	0	0	0	0	0	0	·. 0	0	0	150
CAMERON	100	0	0	0	0	0	0	0	0	0	0	0	0	. 0	0	0
CARBON	300	150	0	0	0	0	0	0	0	0	0	0	0	. 0	0	150
CENTRE	500	900	1,000	0	0	. 0	800	0	0	0	0	0	0	0	0	775
CHESTER	1,050	1,800	8,000	0	200	0	1,600	0	1,500	0	0	0	0	. 0	0	1,950
CLARION	300	450	250	0	0	0	0	0	0	0	0	0	0	0	0	75
CLEARFIELD	400	450	500	. 0	0	300	0	0	0	0	0	0	400	0	0	525
CLINTON	200	150	500	0	0	0	0	0	0	0	0	0	0	0	0	0
COLUMBIA	0	1,200	750	0	0	0	0	0	. 0	0	0	0	0	0	0	75
CRAWFORD	200	450	250	. 0	. 0	0	0	0	0	0	0	0	0	0	0	900
CUMBERLAND	200	450	2,500	0	0	0	. 0	1,500	0	200	0	300	0	500	750	300
DAUPHIN	200	450	2,500	0	0	500	0	0	0	0	0	0	0	0	0	450
DELAWARE	400	600	2,500	0	0	0	0	0	0	0	0	0	0	0	0	225
ELK	0	750	0	0	0	0	0	0	0	0	0	0	0	0	0	0
ERIE	1,100	800	1,500	0	0	0	0	0	0	0	0	0	0	0	0	900
FAYETTE	0	600	1,250	0	0	0	0	0	0	0	0	0	.0	0	0	825
FOREST	100	300	0	0	0	0	0	0	0	0	0	0	0	. 0	0	0
FRANKLIN	0	600	1,250	0	0	0	400	500	0	0	0	0	0	0	0	675
FULTON	100	0	0	0	0	0	0	0	0	0	0	0	0	0	0	75
GREENE	0	150	750	0	0	0	0	0	0	0	0	0	0	0	0	150
HUNTINGDON	100	300	250	. 0	0	0	0	0	0	0	0	0	0	0	0	300
INDIANA	200	750	1,000	0	0	0	0	0	0	0	0	0	0	0	750	150
JEFFERSON	100	300	500	0	0	0	0	0	0	0	0	0	0	0	0	0
JUNIATA	0	150	250	0	0	0	0	0	0	0	0	0	0	0	750	0
LACKAWANNA	200	300	1,250	0	0	0	0	0	0	0	0	0	0	0	0	225
LANCASTER	100	1,800	6,300	75	0	600	3,200	5,000	6,750	0	0	0	0	500	0	
LAWRENCE	200	600	500	0	0	300	0	0	0	0	0	0	0	0	0	1,650
LEBANON	800	600	1,500	0	0	0	400	500	0	0	0	0	0	0	0	450
LEHIGH	200	450	4,500	0	0	0	0	0	. 0	0	0	0	0	0	0	525
LUZERNE	400	1,700	1,750	0	0	0	0	0	0	0	0	0	0	0	0	825
LYCOMING	150	0	750	0	0	0	0	0	0	0	0	0	0	0	0	75
MCKEAN	100	300	250	0	0	0	0	0	0	0	0	0	0	0	0	150
														- 0	U	150

## Appendix C





2011 License Revenue (\$)	K2	КЗ	K4	K5	K6	NP	Total
ADAMS	200	0	0	0	0	100	2,675
ALLEGHENY	1,600	300	800	1,000	5,250	375	23,300
ARMSTRONG	0	0	0	0	0	25	1,400
BEAVER	1,000	300	0	0	750	100	6,175
BEDFORD	200	300	0	0	0	25	1,500
BERKS	1,200	1,700	400	1,500	1,500	200	16,700
BLAIR	1,000	300	400	1,000	0	50	7,200
BRADFORD	800	600	0	- 0	0	75	2,975
BUCKS	400	300	800	1,500	4,500	625	20,225
BUTLER	1,400	0	0	0	750	50	6,050
CAMBRIA	400	0	0	500	750	75	3,875
CAMERON	0	0	0	0	0	25	125
CARBON	200	0	0	0	750	25	1,575
CENTRE	1,200	0	0	0	0	100	5,275
CHESTER	3,200	900	0	1,500	3,500	425	25,625
CLARION	400	0	0	0	0	25	1,500
CLEARFIELD	600	0	0	500	0	150	3,825
CLINTON	600	0	0	0	0	25	1,475
COLUMBIA	600	600	0	0	0	25	3,250
CRAWFORD	1,400	300	0	0	0	50	3,550
CUMBERLAND	1,200	600	0	0	1,500	150	10,150
DAUPHIN	1,800	600	0	0	750	275	7,525
DELAWARE	1,000	0	800	500	4,500	100	10,625
ELK .	′ 0	0	0	0	0	50	800
ERIE	200	0	400	0	1,500	250	6,650
FAYETTE	1,200	300	0	0	750	75	5,000
FOREST	. 0	0	0	0	0	0	400
FRANKLIN	1,000	0	400	500	1,500	150	6,975
FULTON	600	0	0	0	0	0	775
GREENE	200	600	. 0	. 0	0	25	1,875
HUNTINGDON	400	0	0	0	0	25	1,375
INDIANA	800	300	0	0	0	50	4,000
JEFFERSON	200	900	0	0	0	100	2,100
JUNIATA	600	300	0	0	0	0	2,050
LACKAWANNA	400	0	400	500	750	50	4,075
LANCASTER	11,400	1,200	1,600	1,500	1,500	300	43,475
LAWRENCE	. 0	0	400	0	0	100	2,250
LEBANON	2,200	0	400	0	750	50	7,650
LEHIGH	800	300	0	1,000	750	100	8,625
LUZERNE	200	0	800	2,000	1,500	50	9,225
LYCOMING	800	0	0	500	750	25	3,050
MCKEAN	0	0	0	0	0	50	850







2011 License Revenue (\$)	BK1	BK2	BK3	CK1	CK2	CK3	CK4	CK5	CK6	DK1	DK2	DK3	DK4	DK5	DK6	154
MERCER	100	1,200	1,250	0	0	0	0	0	0	T	0	0	0	0	DK8	K1 300
MIFFLIN	0	450	250	0	600	0	400	500	0	0	0	0	0	0	750	300
MONROE	200	600	1,500	0	0	0	400	0	0	0	0	0	0	0	0	225
MONTGOMERY	500	900	8,750	0	0	0	0	0	0	0	0	0	0	0	0	900
MONTOUR	0	300	250	0	0	0	0	.0	0	0	0	0	0	0	0	0
NORTHAMPTON	200	450	2,000	0	0	0	0.	900	0	0	0	0	0	0	0	975
NORTHUMBERLAND	0	600	750	0	0	0	0	0	0	0	0	0	0	0	0	300
PERRY	300	600	1,000	0	0	0	0	500	0	0	0	0	0	0	0	300
PHILADELPHIA	275	150	2,000	0	D	0	0	0	0	0	0	0	0	0	0	0
PIKE	100	600	250	0	0	0	0	0	0	0	0	0	0	0	0	
POTTER	200	150	0	. 0	0	0	0	0	0	0	0	0	0	0	0	75
SCHUYLKILL	500	750	1,500	0	0	300	0	0	0	0	0	0	0	0	0	675
SNYDER	0	450	500	0	0	0	0	500	0	0	0	0	0	0	0	150
SOMERSET	900	450	500	0	0	0	0	0	0		0	0	0	0	0	300
SULLIVAN	0	0	250	0	0	0	0	0	0	0	0	0	0	0	0	0
SUSQUEHANNA	100	450	0	0	0	0	0	0	0	0	0	0	0	0	0	75
TIOGA	100	600	250	0	0	0	0	0	. 0	0	0	0	0	0	0	150
UNION	100	600	0	0	0	0	0	500	750	0	0	0	0	0	0	225
VENANGO	100	450	250	0	0	0	0	0	0	0	0	0	0	0	0	75
WARREN	200	150	500	0	0	0	0	0	0	0	0	0	0	0	0	75
WASHINGTON	400	300	3,500	0	0	0	0	0	0		0	0	0	0	0	675
WAYNE	100	600	500	0	0	0	0	0	0	0	0	0	0	0	0	225
WESTMORELAND	700	2,250	4,500	0	D	0	0	0	0	0	0	0	0	0	0	1,500
WYOMING	100	300	750	0	D	0	0	0	0	. 0	0	0	0	0	0	1,500
YORK	1,050	1,350	6,250	0	0	600	400	0	0	0	0	0	0	500	0	1,475
Total	17,625	44,125	109,375	75	800	2,900	8,000	11,400	9,000	200	0	300	400	2,000	3,000	31,000

BK1: 1-10 dogs at any time

BK2: 11-25 dogs at any time

BK3: 26 or more dogs at any time

CK1: 50 dogs or less per year

CK2: 51-100 dogs per year

CK3: 101-150 dogs per year

CK4: 151-250 dogs per year CK5: 251-500 dogs per year

CK6: 501 or more dogs per year

DK5: 251-500 dogs per year

DK1: 50 dogs or less per year

DK2: 51-100 dogs per year

DK3: 101-150 dogs per year

DK4: 151-250 dogs per year

DK6; 501 or more dogs per year

K1: 50 dogs or less per year

NP: Non-Profit

K2: 51-100 dogs per year

K3: 101-150 dogs per year

K4: 151-250 dogs per year

K5: 251-500 dogs per year

K6: 501 or more dogs per year

## Appendix C





WOLDS TO THE SECTION						1101111	
2011 License Revenue (\$)	K2	K3	K4	K5	K6	NP	Total
MERCER	1,275	300	400	. 0	0	175	5,000
MIFFLIN	875	0	. 0	0	0	50	4,175
MONROE	200	300	400	0	1,500	100	5,425
MONTGOMERY	2,275	300	400	1,000	4,500	650	20,175
MONTOUR	0	0	0	0	0	25	575
NORTHAMPTON	600	0	0	1,000	0	275	6,400
NORTHUMBERLAND	800	300	0	0	0	50	2,800
PERRY	1,000	300	0	0	0	50	4,050
PHILADELPHIA	400	0	400	1,500	3,000	425	8,150
PIKE	475	0	0	0	0	25	1,450
POTTER	600	0	0	0	0	25	1,050
SCHUYLKILL	800	300	0	500	0	125	5,450
SNYDER	800	0	0	0	750	25	3,175
SOMERSET	800	300	0	0	. 0	25	3,275
SULLIVAN	0	0	0	0	0	0	250
SUSQUEHANNA	400	300	0	500	0	350	2,175
TIOGA	600	300	0	0	0	100	2,100
UNION	475	500	0	0	750	25	3,925
VENANGO	0	0	0	0	0	25	900
WARREN	200	0	0	0	0	50	1,175
WASHINGTON	1,000	600	0	0	750	150	7,375
WAYNE	. 0	300	0	0	0	50	1,775
WESTMORELAND	2,400	300	0	0	750	175	12,575
WYOMING	200	300	0	0	0	0	1,800
YORK	2,200	0	400	3,400	2,250	225	20,100
Total	59,775	15,400	9,600	21,900	48,500	7,700	403,075



2011 License Counts	ODK1	ODK2	ODK3	ODK4	ODK5	ODK6	ODKNP	Total
OUT-OF-STATE	18	5	4	5	- 6	9	45	92
Total	18	5	4	5	6	9	45	92

2011 License Revenue (\$)	ODK1	ODK2	ODK3	ODK4	ODK5	ODK6	ODKNP	Total
OUT-OF-STATE	1,350	1,000	1,200	2,000	3,000	6,750	1,100	16,400
Total	1,350	1,000	1,200	2,000	3,000	6,750	1,100	16,400

ODK1: 50 dogs or less per year ODK2: 51-100 dogs per year ODK3: 101-150 dogs per year ODK4: 151-250 dogs per year

ODK5: 251-500 dogs per year

ODK6: 501 or more dogs per year ODKNP: Out of State Dealer Non

Profit

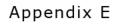
## Appendix E



# Commonwealth of Pennsylvania Dog Law Enforcement Office Kennel Inspection Report From Date: 01/01/2011 To Date: 12/31/2011



	BK1	BK2	BK3	CK1	CK2	CK3	CK4	CK5	CK6	DK1	DK3	DK4	DK5	DK6	K1	K2
ADAMS	3	12	8	0	0	0	0	0	0	0	0	0	0	0	10	
ALLEGHENY	12	41	76	0	0	0	0	0	0	0	0	0	0	0	28	
ARMSTRONG	5	8	2	0	0	0	0	0	0	0	0	0	0	0	4	
BEAVER	7	12	16	0	0	0	0	0	0	0	0	0	0	0	26	11
BEDFORD	4	6	2	0	0	0	0	0	0	0	0	0	0	0	2	
BERKS	20	23	46	0	0	0	0	0	0	0	0	0	0	0	49	12
BLAIR	6	14	11	0	0	1	1	2	0	0	0	0	2	0	4	10
BRADFORD	2	8	4	0	0	0	0	0	0	0	0	0	0	0	10	8
BUCKS	8	8	53	0	0	0	0	1	0	.0	0	0	0	0	98	4
BUTLER	4	15	17	0	0	0	0	0	0	0	0	0	0	0	12	19
CAMBRIA	0	10	10	0	0	0	0	0	0	0	0	0	0	0	4	4
CAMERON	2	0	0	0	0	0	0	0	0	0	0	0	0	0	0	0
CARBON	6	2	0	0	0	0	0	0	0	0	0	0	0	0	4	2
CENTRE	10	12	8	0	0	0	3	0	0	0	0	0	0	0	11	14
CHESTER	17	25	71	0	1	0	8	0	3	0	0	0	0	0	59	40
CLARION	6	6	. 2	0	D	0	0	0	0	0	0	0	0	0	2	40
CLEARFIELD	8	6	4	0	D	1	0	0	0	0	0	2	0	0	14	6
CLINTON	4	3	4	0	0	0	0	0	0	0	0	0	0	0	0	5
COLUMBIA	0	16	6	0	0	0	0	0	0	0	0	0	0	0	2	6
CRAWFORD	4	6	2	0	0	0	0	0	0	0	0	0	0	0	24	
CUMBERLAND	4	7	28	0	0	0	0	2	0	2	2	0	2	2	8	14
DAUPHIN	4	6	20	0	0	4	0	0	0	0	0	0	0	0		13
DELAWARE	7	8	19	0	0	0	0	0	0	0	0	0	0	0	13	23
ELK	0	9	0	0	0	0	0	0	0	0	0	0	0	0	7	9
ERIE	22	10	13	0	0	0	0	0	0	0	0	0	0	0	0	0
FAYETTE	0	8	10	0	0	0	0	0	0	0	0	0	0	0	24	2
FOREST	2	4	0	0	0	0	0	0	0	0	0	0	0	0		12
FRANKLIN	0	8	10	0	0	0	1	1	0	0	0	0	0	0	0	0
FULTON	2	0	0	0	0	0	0	0	0	0	0	0	0	0	17	8
GREENE	0	2	6	0	0	0	0	0	0	0	0	0	0	0	2	6
HUNTINGDON	3	4	2	0	0	0	0	0	0	0	0	0	0	0	7	3
INDIANA	4	10	8	0	0	0	0	0	0	0	0	0	0	2		5
JEFFERSON	2	4	4	0	0	0	0	0	0	0	0	0	0	0	4	8
JUNIATA	0	2	2	0	0	0	0	0	0	0	0	0	0	3	0	2
LACKAWANNA	4	4	11	0	0	0	0	0	0	0	0	0	0	0	0	6
LANCASTER	3	25	51	2	0	5	12	14	20	0	0	0	2	0		4
LAWRENCE	4	8	4	0	0	2	0	0	0	0	0	0	0	0	44	132
LEBANON	16	8	12	0	0	0	1	3	0	0	0	0	0	0	4	0
LEHIGH	4	8	36	0	0	0	0	0	0	0	0	0	0		12	24
LUZERNE	8	22	17	0	0	0	0	0	0	0	0	0	0	0	17	9
LYCOMING	2	0	7	0	0	0	0	0	0	0	0	0	0	0	22	
	-1							. 0	- 0	<u> </u>		- 0	U	0	2	8





# Commonwealth of Pennsylvania Dog Law Enforcement Office Kennel Inspection Report From Date: 01/01/2011 To Date: 12/31/2011



					riomi	Date: 01/0	1/2011
	K3	K4	K5	K6	NP	UNK	TOTAL
ADAMS	0	0	0	0	8	1	44
ALLEGHENY	2	4	5	15	36	2	237
ARMSTRONG	0	0	0	0	4	2	25
BEAVER	2	0	0	- 2	9	3	88
BEDFORD	0	0	0	0	3	3	23
BERKS	9	2	5	4	16	13	199
BLAIR	2	3	5	0	6	0	67
BRADFORD	4	0	0	. 0	9	0	45
BUCKS	2	8	11	14	52	6	265
BUTLER	0	0	0	2	6	2	77
CAMBRIA	0	0	2	2	7	0	39
CAMERON	0	0	0	0	2	0	4
CARBON	0	0	0	2	2	0	18
CENTRE	0	0	0	0	10	2	70
CHESTER	6	0	. 7	8	37	12	294
CLARION	0	0	0	0	2	1	23
CLEARFIELD	0	0	2	0	15	2	60
CLINTON	0	0	0	0	4	0	20
COLUMBIA	4	0	0	0	2	0	36
CRAWFORD	4	0	0	0	ô	2	62
CUMBERLAND	4	7.1 O	0	4	21	3	102
DAUPHIN	5	0	0	2	24	5	106
DELAWARE	0	3	2	12	8	0	75
ELK	Ó	0	0	0	6	0	15
ERIE	0	2	0	4	26	2	105
FAYETTE	2	0	0	2	8	3	67
FOREST	0	0	0	0	0	1	7
FRANKLIN	0	2	3	4	14	3	71
FULTON	0	0	0	0	0	1	11
GREENE	4	0	0	0	4	0	23
HUNTINGDON	0	0	0	0	4	0	25
INDIANA	2	0	0	0	6	1	45
JEFFERSON	6	0	0	0	10	0	28
JUNIATA	2	0	0	0	0	1	16
LACKAWANNA	0	2	2	2	6	0	41
LANCASTER	9	9	8	4	25	. 19	384
LAWRENCE	0	3	0	0	12	0	37
LEBANON	0	2	0	2	4	3	87
LEHIGH	2	0	2	2	11	6	97
LUZERNE	0	4	9	4	12	0	100
LYCOMING	0	0	2	1	4	0	26
				- 1	*		20

#### Appendix E



#### Commonwealth of Pennsylvania Dog Law Enforcement Office Kennel Inspection Report

From Date: 01/01/2011 To Date: 12/31/2011



	, and the state of															
	BK1	BK2	ВК3	CK1	CK2	CK3	CK4	CK5	CK6	DK1	DK3	DK4	DK5	DK6	K1	K2
MCKEAN	2	4	2	0	0	0	0	0	0	0	0	0	0	0	4	0
MERCER	2	16	10	0	0	0	0	0	0	0	0	0	0	. 0	8	15
MIFFLIN	0	. 6	2	0	9	0	1	1	0	0	0	0	. 0	2	6	8
MONROE	4	- 8	12	0	0	0	1	0	0	0	0	0	0	0	6	2
MONTGOMERY	10	12	74	0	0	0	0	0	0	0	0	0	0	0	24	24
MONTOUR	0	4	2	0	0	0	0	0	0	0	0	0	0	0	0	0
NORTHAMPTON	3	7	19	0	0	0	0	4	0	0	. 0	0	0	0	28	5
NORTHUMBERLAND	0	8	7	0	0	0	0	0	0	0	0	0	0	0	8	10
PERRY	6	7	9	0	0	0	0	2	0	0	0	0	0	0	8	8
PHILADELPHIA	4	2	- 15	0	0	0	0	0	0	0	0	0	0	0	0	4
PIKE	2	8	2	0	0	0	0	0	0	0	0	0	0	0	0	4
POTTER	4	2	0	0	0	0	0	0	0	0	0	0	0	0	2	8
SCHUYLKILL	10	10	13	0	0	1	0	0	0	0	0	0	0	0	17	9
SNYDER	0	6	4	0	0	0	0	1	0	0	0	0	0	0	4	8
SOMERSET	18	6	4	0	0	0	0	0	0	0	0	0	0	0	8	8
SULLIVAN	0	0	2	0	0	0	0	0	0	0	0	0	0	0	0	0
SUSQUEHANNA	2	6	0	0	0	0	0	0	0	0	0	0	0	0	2	4
TIOGA	2	9	2	0	0	0	0	0	0	0	0	0	0	0	4	8
UNION	2	8	0	. 0	0	0	0	1	6	0	0	0	0	. 0	6	5
VENANGO	2	6	2	0	0	0	0	0	0	0	0	0	0	0	2	0
WARREN	4	2	4	0	0	0	0	0	0	0	0	0	0	0	2	2
WASHINGTON	8	4	30	0	0	0	0	0	0	0	0	0	0	0	18	10
WAYNE	2	8	3	0	. 0	0	0	0	0	0	0	0	0	0	5	0
WESTMORELAND	14	30	40	0	0	0	0	0	0	0	0	0	0	0	41	22
WYOMING	2	4	6	0	0	0	0	0	0	0	0	0	0	0	4	2
YORK	23	20	54	0	0	3	2	0	0	0	0	0	2	0	37	24
TOTAL	345	593	920	. 2	10	17	30	32	29	2	2	2	8	9	822	646

BK1: 1-10 dogs at any time

BK2: 11-25 dogs at any time

BK3: 26 or more dogs at any time

CK1: 50 dogs or less per year

CK2: 51-100 dogs per year

CK3: 101-150 dogs per year

CK4: 151-250 dogs per year

CK5: 251-500 dogs per year

CK6: 501 or more dogs per year

DK1: 50 dogs or less per year

DK2: 51-100 dogs per year

DK3: 101-150 dogs per year

DK4: 151-250 dogs per year

DK5: 251-500 dogs per year

DK6: 501 or more dogs per year

K1: 50 dogs or less per year

K2: 51-100 dogs per year

K3: 101-150 dogs per year

K4: 151-250 dogs per year

K5: 251-500 dogs per year

K6: 501 or more dogs per year

NP: Non-Profit

NPF: Non Profit Free

ODK2: 51-100 dogs per year

ODK3: 101-150 dogs per year

ODK1: 50 dogs or less per year

ODK4: 151-250 dogs per year

ODK5: 251-500 dogs per year

ODK6: 501 or more dogs per year

ODKNP: Out of State Dealer Non

Profit

## Appendix E



# Commonwealth of Pennsylvania Dog Law Enforcement Office Kennel Inspection Report From Date: 01/01/2011 To Date: 12/31/2011

at

	K3	K4	K5	К6	NP	UNK	TOTAL
MCKEAN	0	0	0	0	7	4	23
MERCER	5	2	0	0	25	0	83
MIFFLIN	. 0	0	0	. 0	4	5	44
MONROE	2	3	. 0	4	8	1	51
MONTGOMERY	4	3	4	14	53	5	227
MONTOUR	0	0	0	0	4	0	10
NORTHAMPTON	0	0	7	0	26	6	105
NORTHUMBERLAND	· 4	0	0	0	4	1	42
PERRY	2	0	0	0	4	2	48
PHILADELPHIA	0	2	10	8	33	4	82
PIKE	0	0	0	0	3	1	20
POTTER	0	0	0	0	2	2	20
SCHUYLKILL	3	0	3	0	12	5	83
SNYDER	0	0	0	2	2	1	28
SOMERSET	3	0	0	0	4	0	51
SULLIVAN	0	0	0	0	0	0	2
SUSQUEHANNA	3	0	2	0	5	0	24
TIOGA	2	. 0	0	0	8	0	35
UNION	4	0	0	2	2	2	38
VENANGO	0	0	0	0	4	1	. 17
WARREN	0	0	0	0	4	0	18
WASHINGTON	4	0	0	2	18	1	95
WAYNE	1	0	0	0	9	0	28
WESTMORELAND	2	0	0	3	18	3	173
WYOMING	2	0	0	0	0	0	20
YORK	0	. 3	15	5	18	5	211
TOTAL	112	57	106	132	718	148	4.742



## Appendix F

#### Commonwealth of Pennsylvania Dog Law Enforcement Office Dogs Per Kennel Count



						2090	i ci iteiii	ici ooui	16							5
2011 KEPT DOGS COUNT	BK1	BK2		CK1	CK2	CK3	CK4	CK5	CK6	DK1	DK2	DK3	DK4	DK5	DK6	K1
ADAMS	0	1,687	3,131	0	0	0	0	0	0	0	0	0	0	0	0	57
ALLEGHENY	795	10,320	150,430	0	0	0	0	0	0	0	0	0	0	. 0	0	286
ARMSTRONG	111	1,423	353	0	0	0	0	. 0	0	0	0	0	0	0	0	46
BEAVER	186	2,421	4,563	0	0	0	0	0	0	0	0	0	0	0	0	271
BEDFORD	200	1,387	82	0	0	0	0	0	0	0	0	0	0	0	0	3
BERKS	387	5,924	28,224	0	0	0	0	0	0	0	0	0	0	0	0	431
BLAIR	230	2,423	1,981	0	0	40	211	155	0	0	0	0	0	0	0	229
BRADFORD	0	869	1,061	0	0	. 0	0	0	0	0	0	0	0	0	0	121
BUCKS	489	4,114	94,462	0	0	0	0	294	0	0	0	0	. 0	0	0	577
BUTLER	249	2,994	13,758	0	0	0	0	0	0	0	0	0	0	0	0	148
CAMBRIA	0	2,120	2,250	0	0	0	0	. 0	0	0	0	0	. 0	0	0	39
CAMERON	160	0	0	0	0	0	0	0	0	0	0	0	0	0	0	0
CARBON	121	251	0	0	0	0	0	0	. 0	0	0	0	0	0	0	14
CENTRE	477	1,483	4,715	0	0	0	307	0	.0	0	0	0	0	0	0	203
CHESTER	1,007	3,310	143,050	0	32	0	305	0	600	0	0	0	0	0	0	438
CLARION	325	803	1,148	0	0	0	0	0	0	0	0	0	0	0	0	28
CLEARFIELD	279	1,506	430	0	0	46	0	0	0	0	0	0	84	0	0	150
CLINTON	261	248	2,522	0	0	0	0	0	0	0	0	0	0	0	0	0
COLUMBIA	0	2,138	1,388	0	0	0	0	0	0	0	0	0	0	0	0	0
CRAWFORD	183	730	2,354	0	0	0	0	0	0	0	0	0	0	0	0	181
CUMBERLAND	89	680	24,365	0	0	0	0	300	0	35	0	3	0	497	4,204	81
DAUPHIN	139	868	16,969	0	0	54	0	0	0	0	0	0	0	0	0	120
DELAWARE	1,735	5,090	48,204	0	0	0	0	0	. 0	0	0	0	0	0	0	62
ELK	0	1,949	0	0	0	0	0	0	0	0	0	0	0	0	0	0
ERIE	851	1,478	4,381	0	0	0	0	0	0	0	- 0	0	0	0	0	198
FAYETTE	0	495	4,773	0	0	0	0	0	0	0	0	0	. 0	0	0	173
FOREST	0	918	0	0	0	0	0	0	0	0	0	0	0	0	0	. 0
FRANKLIN	0	2,238	2,790	0	0	0	152	188	. 0	0	0	0	0	0	0	138
FULTON	236	0	0	0	0	0	0	0	0	0	0	0	0	0	0	35
GREENE	0	1,078	759	0	0	0	0	0	0	. 0	0	0	0	0	0	36
HUNTINGDON	43	617	2,407	0	0	0	0	0	0	0	0	. 0	0	0	0	103
INDIANA	138	1,275	2,706	0	0	0	0	0	0	0	0	0	0	0	989	26
JEFFERSON	186	212	1,271	0	0	0	0	0	0	0	0	0	0	0	0	0
JUNIATA	0	335	42	0	. 0	0	0	0	0	0	0	0	0	0	576	0
LACKAWANNA	180	1,709	4,425	0	0	0	0	0	0	0	0	0	0	0	0	62
LANCASTER	0	9,308	65,417	10	0	67	794	1,856	5,525	0	0	0	0	388	0	805
LAWRENCE	120	1,561	801	0	0	17	0	0	0	0	0	0	0	0	0	31
LEBANON	409	2,210	9,572	0	0	0	146	62	0	0	0	0	0	0	0	107
LEHIGH	726	311	75,951	0	0	0	0	0	0	0	0	0	0	0	0	215
LUZERNE	1,204	2,853	7,339	, 0	0	0	0	0	0	0	0	0	0	0	0	210
LYCOMING	0	0	2,438	0	0	0	0	0	0	0	0	0	0	0	0	10
MCKEAN	116	121	2,942	0	0	0	0	0	0	0	0	0	0	0	0	47

## Appendix F



#### Commonwealth of Pennsylvania Dog Law Enforcement Office Dogs Per Kennel Count



<b>建筑地位20</b> 至7年间建筑风流						5	rei kei
2011 KEPT DOGS COUNT	K2	К3	K4	K5	K6	NP	TOTAL
ADAMS	46	0	0	0	0	523	5,444
ALLEGHENY	76	91	159	623	- 47,111	10,566	220,457
ARMSTRONG	0	. 0	0	0	0	536	2,469
BEAVER	212	39	0	0	10,812	1,217	19,721
BEDFORD	248	69	0	0	0	52	2,041
BERKS	118	306	0	645	9,322	4,184	49,541
BLAIR	191	48	168	504	0	1,499	7,679
BRADFORD	61	49	0	0	0	748	2,909
BUCKS	0	0	500	628	41,214	5,322	147,600
BUTLER	218	0	0	0	8,131	441	25,939
CAMBRIA	75	0	0	421	0	896	5,801
CAMERON	0	0	0	0	0	45	205
CARBON	48	0	0	0	442	243	1,119
CENTRE	45	0	0	0	0	615	7,845
CHESTER	688	237	0	975	27,796	3,210	181,648
CLARION	43	0	0	0	0	8	2,355
CLEARFIELD	145	0	0	298	0	713	3,651
CLINTON	123	0	0	0	0	332	3,486
COLUMBIA	60	76	. 0	0	0	9	3,671
CRAWFORD	283	50	0	0	0	608	4,389
CUMBERLAND	134	59	0	0	22,342	1,487	54,276
DAUPHIN	300	187	0	0	9,369	1,628	29,634
DELAWARE	136	0	334	340	29,925	1,568	87,394
ELK	0	0	0	0	0	206	2,155
ERIE	41	0	0	0	10,999	3,772	21,720
FAYETTE	323	0	. 0	0	6,492	4,784	17,040
FOREST	0	0	. 0	0	0	0	918
FRANKLIN	257	0	120	470	9,312	1,254	16,919
FULTON	62	0	0	0	0	0	333
GREENE	78	120	0	0	0	624	2,695
HUNTINGDON	33	0	0	0	0	300	3,503
INDIANA	210	83	0	0	0	855	6,282
JEFFERSON	32	193	0	0	0	239	2,133
JUNIATA	80	22	0	0	0	0	1,055
LACKAWANNA	0	0	133	333	11,025	1,117	. 18,984
LANGASTER	2,075	213	233	131	20,756	7,169	114,747
LAWRENCE	.0	0	118	0	0	689	3,337
LEBANON	373	0	. 0	0	5,351	602	18,832
LEHIGH	35	0	0	424	9,398	1,647	88,707
LUZERNE	0	0	246	665	7,437	2,414	22,368
LYCOMING	329	0	0	245	0	1,496	4,518
MCKEAN	0	0	0	0	0	617	3,843



### Appendix F

#### Commonwealth of Pennsylvania Dog Law Enforcement Office Dogs Per Kennel Count



The state of the s	Dogs for Refiner Count															
2011 KEPT DOGS COUNT	BK1	BK2	BK3	CK1	CK2	СКЗ	CK4	CK5	CK6	DK1	DK2	DK3	DK4	DK5	DK6	
MERCER	47	2,284	3,065	0	0	0	0	0	0		0	0		DKS	סאט	K1 55
MIFFLIN	0	3,022	625	0	191	0	32	76	0	0	0	0		0	3	82
MONROE	387	638	9,330	0	0	0	138	0	0	0	0	0		0	0	62
MONTGOMERY	198	700	102,674	0	0	0	0	0	0	0	0	0		0	0	3,595
MONTOUR	0	671	1,340	0	0	0	0	0	0	0	0	. 0	0	0	0	0,000
NORTHAMPTON	0	1,678	10,564	0	0	0	0	160	0	0	0	0	0	0	0	284
NORTHUMBERLAND	0	1,872	0	0	0	0	0	0	0	0	0	0	0	0	. 0	27
PERRY	113	527	5,620	0	0	. 0	0	89	0	0	0	0	. 0	0	0	97
PHILADELPHIA	48	1,613	20,798	0	0	. 0	0	0	0	0	0	0	0	0	0	0
PIKE	0	997	197	0	0	0	0	0	0	0	0	0	0	0	0	0
POTTER	29	665	0	0	0	0	0	0	0	0	0	0	0	0	0	29
SCHUYLKILL	96	1,384	1,601	0	0	135	0	0	0	0	0	0	0	0	0	101
SNYDER	0	746	1,121	0	0	0	0	60	0	0	0	0	0	0	0	19
SOMERSET	841	1,546	1,350	0	0	0	0	0	0	0	0	0	0	0	0	95
SULLIVAN	0	0	0	0	0	0	0	0	0	0	0	0	0	0	0	0
SUSQUEHANNA	333	869	0	0	0	0	0	0	0	0	0	0	0	0	0	43
TIOGA	133	3,321	875	0	0	0	0	0	0	0	0	0	0	0	0	100
UNION	10	1,866	0	0	0	0	0	298	720	0	0	0	0	0	0	73
VENANGO	242	1,279	1,747	0	0	0	0	0	0	0	0	0	0	0	0	8
WARREN	97	110	3,127	0	0	0	0	0	0	0	0	0	0	0	0	28
WASHINGTON	281	1,179	30,287	0	0	0	0	0	0	0	0	0	0	0	0	169
WAYNE	34	887	859	0	0	0	0	. 0	0	0	0	o	0	0	Ó	58
WESTMORELAND	260	3,593	18,771	0	0	0	0	0	0	0	0	0	0	0	0	1,115
WYOMING	66	1,183	980	0	0	. 0	0	0	0	0	0	0	0	0	0	21
YORK	821	1,952	43,041	0	0	152	150	0	0	0	0	0	0	566	0	383
TOTAL	15,668	116,039	991,426	10	223	511	2,235	3,538	6,845	35	0	3	84	1,451	5,772	12,125

BK1: 1-10 dogs at any time

BK2: 11-25 dogs at any time

BK3: 26 or more dogs at any time

CK1: 50 dogs or less per year

CK2: 51-100 dogs per year

CK3: 101-150 dogs per year

CK4: 151-250 dogs per year

CK5: 251-500 dogs per year

CK6: 501 or more dogs per year

DK1: 50 dogs or less per year

DK2: 51-100 dogs per year

DK3: 101-150 dogs per year

DK4: 151-250 dogs per year

DK5: 251-500 dogs per year

DK6: 501 or more dogs per year

K1: 50 dogs or less per year

NP: Non-Profit

K2: 51-100 dogs per year

K3: 101-150 dogs per year

K4: 151-250 dogs per year

K5: 251-500 dogs per year

K6: 501 or more dogs per year



# Appendix F Commonwealth of Pennsylvania Dog Law Enforcement Office Dogs Per Kennel Count



and the state of t						Dogs	I CI IXCI
2011 KEPT DOGS CO	JNT K2	К3	K4	K5	K6	NP	TOTAL
MERCER	263	60	141	0	0	963	6,878
MIFFLIN	155	0	0	0	0	164	4,350
MONROE	32	64	382	0	9,949	701	21,683
MONTGOMERY	159	52	250	842	44,075	3,911	156,456
MONTOUR	0	0	0	. 0	0	617	2,628
NORTHAMPTON	67	0	0	336	0	853	13,942
NORTHUMBERLAND	249	243	0	0	0	203	2,594
PERRY .	150	75	0	0	0	. 54	6,725
PHILADELPHIA	0	0	0	1,085	30,495	11,409	65,448
PIKE	87	0	0	0	0	779	2,060
POTTER	119	0	0	0	0	168	1,010
SCHUYLKILL	217	42	0	329	0	960	4,865
SNYDER	96	0	0	. 0	4,213	190	6,445
SOMERSET	102	74	0	0	0	525	4,533
SULLIVAN	0	0	0	0	0	0	0
SUSQUEHANNA	104	65	0	0	۰ 0	646	2,060
TIOGA	118	42	0	0	0	329	4,918
UNION	83	23	0	0	60	0	3,133
VENANGO	0	0	0	0	0	755	4,031
WARREN	59	0	0	0	0	371	3,792
WASHINGTON	8,483	145	0	0	8,285	1,466	50,295
WAYNE	0	417	0	0	0	302	2,557
WESTMORELAND	523	131	0	277	13,084	2,080	39,834
WYOMING	62	143	0	0	0	0	2,455
YORK	245	0	167	1,578	9,393	2,797	61,245
TO	OTAL 18,551	3,418	2,951	11,149	406,788	94,478	1,693,300

## Appendix G



## Commonwealth of Pennsylvania Dog Law Enforcement Office Citation Prosecution Counts

From Date: 01/01/2011 To Date: 12/31/2011



	Citation					
COUNTY NAME	Closed	Open	Withdrawn	TOTAL		
ADAMS	43	16	1	60		
ALLEGHENY	0	4	0	4		
ARMSTRONG	10	24	0	34		
BEAVER	0	15	0	15		
BEDFORD	17	41	1	59		
BERKS	23	14	2	39		
BLAIR	21	45	0	66		
BRADFORD	19	10	0	29		
BUCKS	0	3	0	3		
BUTLER	16	134	2	152		
CAMBRIA	2	108	0	110		
CAMERON	0	0	0	(		
CARBON	0	0	0	(		
CENTRE	5	34	0	39		
CHESTER	45	3	2	50		
CLARION	1	9	1	1.		
CLEARFIELD	28	49	0	7		
CLINTON	4	17	0	2		
COLUMBIA	0	78	0	78		
CRAWFORD	0	30	0	30		
CUMBERLAND	40	5	6	5.		
DAUPHIN	1	16	1	18		
DELAWARE	0	27	0	2		
ELK	6	34	0	40		
ERIE	3	52	0	55		
FAYETTE	` 0	72	0	72		
FOREST	. 1	1	0	4		
FRANKLIN	215	55	15	285		
FULTON	0	31	2	33		
GREENE	6	38	0	44		
HUNTINGDON	35	19	1	55		
INDIANA	0	70	0	70		
JEFFERSON	3	58	0	6		
JUNIATA	0	17	0	17		
LACKAWANNA	0	12	0	12		
LANCASTER	78	30	8	116		
LAWRENCE	4	13	0	17		
LEBANON	2	2:	0	- 4		
LEHIGH	28	50	4	82		

	Citation				
COUNTY NAME	Closed	Open	Withdrawn	TOTAL	
LUZERNE	75	57	1	133	
LYCOMING	94	30	6	130	
MCKEAN	0	15	0	15	
MERCER	0	5	0	5	
MIFFLIN	0	68	0	68	
MONROE	33	0	1	34	
MONTGOMERY	. 6	1	. 0	. 7	
MONTOUR	0	13	0	13	
NORTHAMPTON	83	8	9	100	
NORTHUMBERLAND	0	10	0	10	
PERRY	46	6	0	52	
PHILADELPHIA	0	7	. 0	. 7	
PIKE	8	19	3	30	
POTTER	1	2	0	3	
SCHUYLKILL	18	54	0	72	
SNYDER	23	24	2	49	
SOMERSET	33	53	0	. 86	
SULLIVAN	4	. 1	0	5	
SUSQUEHANNA	22	6	2	30	
TIOGA	0	4	2	6	
UNION	23	6	0	29	
VENANGO	18	15	0	33	
WARREN	0	8	0	8	
WASHINGTON	0	10	0	10	
WAYNE	92	46	13	151	
WESTMORELAND	10	. 42	2	54	
WYOMING	15	1	0	16	
YORK	26	22	0	48	
TOTAL	1,286	1,769	87	3,142	

## Appendix G



#### Commonwealth of Pennsylvania Dog Law Enforcement Office Citation Prosecution Counts

From Date: 01/01/2011

To Date: 12/31/2011



	Misdemeanor					
COUNTY NAME	Closed	Open	Withdrawn	TOTAL		
ADAMS	0	0	0	0		
ALLEGHENY	0	1	0	1		
ARMSTRONG	0	0	0	0		
BEAVER	0	0	0	0		
BEDFORD	0	0	0	0		
BERKS	0	2	0	2		
BLAIR	0	0	0	0		
BRADFORD	0	0	. 0	0		
BUCKS	0	0	0	0		
BUTLER	0	1	0	1		
CAMBRIA	0	0	0	0		
CAMERON	0	0	0	0		
CARBON	0	0	0	0		
CENTRE	0	0	0	0		
CHESTER	. 1	1	0	2		
CLARION	0	0	0	0		
CLEARFIELD	0	0	3	3		
CLINTON	0	0	0	0		
COLUMBIA	0	0	0	0		
CRAWFORD	0	1	0	1		
CUMBERLAND	0	0	0	0		
DAUPHIN	0	0	0	0		
DELAWARE	0	1	0	1		
ELK	0	0	0	0		
ERIE	0	6	0	6		
FAYETTE	0	0	0	0		
FOREST	0	0	0	0		
FRANKLIN	2	1	0	3		
FULTON	0	0	0	0		
GREENE	0	. 0	0	0		
HUNTINGDON	0	0	0	0		
INDIANA	0	0	0	0		
JEFFERSON	0	0	. 0	0		
JUNIATA	0	1	0	1		
LACKAWANNA	0	0	0	0		
LANCASTER	1	3	0	4		
LAWRENCE	. 0	14	0	14		
LEBANON	0	0	0	0		
LEHIGH	0	0	0	0		

	Misdemeanor					
COUNTY NAME	Closed	Open	Withdrawn	TOTAL		
LUZERNE	0	0	0	0		
LYCOMING	0	0	, 0	0		
MCKEAN	0	0	. 0	0		
MERCER	0	0	0	0		
MIFFLIN	0	4	0	4		
MONROE	0	0	0	0		
MONTGOMERY	0	0	0	0		
MONTOUR	0	0	0	0		
NORTHAMPTON	0	0	0	0		
NORTHUMBERLAND	0	0	0	0		
PERRY	0	. 0	0	. 0		
PHILADELPHIA	0	1	0	1		
PIKE	0	0	Ò	0		
POTTER	0	0	. 0	0		
SCHUYLKILL	0	0	0	0		
SNYDER	2	0	0	2		
SOMERSET	0	0	0	0		
SULLIVAN	0	0	0	0		
SUSQUEHANNA	0	0	0	0		
TIOGA	.0	0	0	0		
UNION	0	0	0	0		
VENANGO	0	0	0	0		
WARREN	0	0	0	0		
WASHINGTON	0	0	0	0		
WAYNE	0	0	0	0		
WESTMORELAND	0	0	0	0		
WYOMING	0	0	. 0	0		
YORK	0	3	1	4		
TOTAL	6	40	4	50		



## Appendix H

## Commonwealth of Pennsylvania Dog Law Enforcement Office Dogs Seized And Impounded And Total Reimbursements



COUNTY NAME	DOG COUNT	REIMBURSED AMT
ADAMS	159	\$4,770.00
ALLEGHENY	789	\$23,670.00
ARMSTRONG	118	\$3,540.00
BEAVER	402	\$12,060.00
BEDFORD	148	\$4,440.00
BERKS	0	\$0.00
BLAIR	321	\$9,630.00
BRADFORD	267	\$8,010.00
BUCKS	137	\$4,110.00
BUTLER	137	\$4,110.00
CAMBRIA	324	\$9,720.00
CAMERON	0	\$0.00
CARBON	0	\$0.00
CENTRE	61	\$1,830.00
CHESTER	0	\$0.00
CLARION .	0	\$0.00
CLEARFIELD	126	\$3,780.00
CLINTON	99	\$2,970.00
COLUMBIA	0	\$0.00
CRAWFORD	280	\$8,400.00
CUMBERLAND	0	\$0.00
DAUPHIN	42	\$1,260.00
DELAWARE	0	\$0.00
ELK	37	\$1,110.00
ERIE	268	\$8,040.00
FAYETTE	756	\$22,680.00
FOREST	0	\$0.00
FRANKLIN	554	\$16,620.00
FULTON	0	\$0.00
GREENE	344	\$10,320.00
HUNTINGDON	126	\$3,780.00
INDIANA	366	\$10,980.00
JEFFERSON	91	\$2,730.00
JUNIATA	0	\$0.00
LACKAWANNA	212	\$6,360.00
LANCASTER	677	\$20,310.00

COUNTY NAME	DOG COUNT	REIMBURSED AMT
LAWRENCE	351	\$10,530.00
LEBANON	0	\$0.00
LEHIGH	0	\$0.00
LUZERNE	795	\$23,850.00
LYCOMING	294	\$8,820.00
MCKEAN	175	\$5,250.00
MERCER	337	\$10,110.00
MIFFLIN	0	\$0.00
MONROE	0	\$0.00
MONTGOMERY	460	\$13,800.00
MONTOUR	256	\$7,680.00
NORTHAMPTON	0	\$0.00
NORTHUMBERLAND	0	\$0.00
PERRY	0	\$0.00
PHILADELPHIA	0	\$0.00
PIKE	29	\$870.00
POTTER	. 0	\$0.00
SCHUYLKILL	301	\$9,030.00
SNYDER	0	\$0.00
SOMERSET	194	\$5,820.00
SULLIVAN	0	\$0.00
SUSQUEHANNA	34	\$1,020.00
TIOGA	1	\$30.00
UNION	0	\$0.00
VENANGO	331	\$9,930.00
WARREN	0	\$0.00
WASHINGTON	505	\$15,150.00
WAYNE	160	\$4,800.00
WESTMORELAND	696	\$20,880.00
WYOMING	0	\$0.00
YORK	729	\$21,870.00
2011 TOTAL	12,489	\$374,670.00