Administration of Voter Registration in Pennsylvania

in the second

2023 Annual Report to the General Assembly

June 30, 2024



Table of Contents

Secretary's Letter	3
Executive Summary	4
Opportunities for Improvement	6
Voter Registration Statistics	7
List Maintenance	13
National Voter Registration Act	27
Online Voter Registration	32
Conclusion	35
Annual Report Data: Appendices	36

June 30, 2024

Dear Members of the General Assembly:

As Secretary of the Commonwealth, I am pleased to report on the administration of voter registration in Pennsylvania for calendar year 2023.

The administration of voter registration in Pennsylvania is a joint effort between county and state officials. In 2023, the Department of State worked with the state's 67 county election boards and voter registration commissions to provide voter registration opportunities to eligible residents of Pennsylvania and to enhance our efforts to ensure the accuracy of voter rolls. This partnership between state and county officials promotes civic participation while maintaining the integrity of our elections.

To achieve these dual complementary purposes, the Department supports counties in a variety of ways, including providing voter education materials, making available official voter registration application forms both in print and online in multiple languages, and distributing data to counties identifying voters who may have moved and voters who are deceased. The Department also continues its collaboration with various state agencies designated under the National Voter Registration Act of 1993 (NVRA), and those designated under Executive Order 2022-03 as Voter Registration Distribution Agencies, to administer voter registration programs. The Commonwealth's implementation of automatic voter registration processes through the Pennsylvania Department of Transportation continues this work of providing greater access to qualified electors through a method that keeps Pennsylvania's records secure, verified, and up to date.

The Department remains committed to fulfilling its responsibilities under both the NVRA and Pennsylvania's voter registration law. Under my leadership, the Department will continue to promote voter registration and civic engagement through its outreach efforts across the Commonwealth, and we will continue to provide the tools counties need to maintain the accuracy and integrity of their voter rolls.

If you have questions about this report, please contact the Office of Legislative Affairs at (717) 787-6458.

Sincerely,

Al Schmidt Secretary of the Commonwealth

Executive Summary

As of December 31, 2023, Pennsylvania had approximately 8.66 million registered voters. This represents a .46% decrease in the number of registered voters since the end of 2022 but a 1.31% increase since the end of 2019, the last year preceding a presidential election. Since 2019, the number of voters registered as members of the Democratic Party decreased, the number of voters registered as members of the Republican Party increased, and the number of voters who chose to be unaffiliated or registered with a non-major party increased.

Pennsylvania voters registered in 2023 through a variety of methods, demonstrating the success of the Department's efforts to expand opportunities for Pennsylvanians to obtain or update a voter record. Approximately 128,000 applications for registration as a new voter were submitted online, and approximately 50,120 applications for registration as a new voter were submitted by paper.

The Department continued its partnership with other Commonwealth agencies designated under federal and state law to facilitate registration and to update voter rolls when individuals use that agency's services. Over 29,000 registration applications were submitted through these partner agencies (not including PennDOT), with County Assistance Offices (CAOs) providing the majority of these submissions.

Following the Shapiro Administration's implementation of Automatic Voter Registration (AVR) in September of 2023, the Department saw a notable increase in the number of applications submitted through PennDOT. There were 96,954 applications submitted through PennDOT from the implementation of AVR until the end of the year, compared to 55,755 in the same period two years prior. This revision to the PennDOT motor voter process also increased the number of language offerings from 14 to 31.

During 2023, counties delivered more than 600,000 notices to registered voters relating to list maintenance, the process by which Pennsylvania's counties ensure that their current voter rolls are up to date. Counties processed approximately 466,000 PennDOT transactions indicating that a voter changed their address. Close to 422,000 registrations were cancelled throughout the year.

Lastly, the Department's commitment to civic engagement extended to rewarding voters who had shown an unbreaking commitment to the franchise. A total of 183 Pennsylvanians from 10 counties were inducted into the Pennsylvania Voter Hall of Fame, which honors voters who participate in at least 50 consecutive general elections. The list of inductees has now reached 24,226 total members.

All data referenced in this report is available in this report's appendices. Data from previous years can be found in the respective annual reports, available online at <u>dos.pa.gov</u>.

Opportunities for Improvement

The Commonwealth has made great strides over the past several years to modernize voter registration and voter list maintenance activities, but there is more work to be done.

- The Department is piloting an additional list maintenance mailing that will provide registrants another opportunity to respond to information indicating that they have moved.
- The Department believes county election officials would benefit from the voter rolls accuracy that fully reflects the data available through its Electronic Registration Information Center (ERIC) membership, including credible data regarding deceased registrants. However, county access to this data would require amendments to Pennsylvania's voter registration law, codified at 25 Pa.C.S. § 1505.
- The Department continues to prioritize the modernization of the SURE system to improve the convenience, speed, accuracy, and integrity of the voter registration and list maintenance processes.

Voter Registration Statistics

Through the SURE system, the county voter registration commissions maintain a complete list of all eligible registered voters in the Commonwealth. As of December 2023, there were 8,661,186 registered voters. The charts in this section represent a high-level snapshot of the change in voter registration over both the previous calendar year and the four-year period since the end of 2019. Details broken down by county and party can be found in Appendices A and B.

The chart below (Figure 1) depicts change in voter registration over the four-year period since the end of 2019 and whether that change represented growth or decline in party affiliation. The 2019 data was carried over from the <u>2019 annual report on voter</u> <u>registration</u>; therefore, that data is as of December 31, 2019.

Affiliation	2023 Registrants	2019 Registrants	Change Since 2019
Democratic	3,895,628	4,062,752	-167,124
Republican	3,460,590	3,254,822	205,768
Other/No			
Affiliation	1,304,968	1,231,488	73,480
Total Registration	8,661,186	8,549,062	112,124

Figure 1: Total Voter Registration by Party, 2023 and 2019

Total Voter Registration by Party, trend since 2019

The chart below (Figure 2) displays registrants by party affiliation each year from 2019 to 2023.

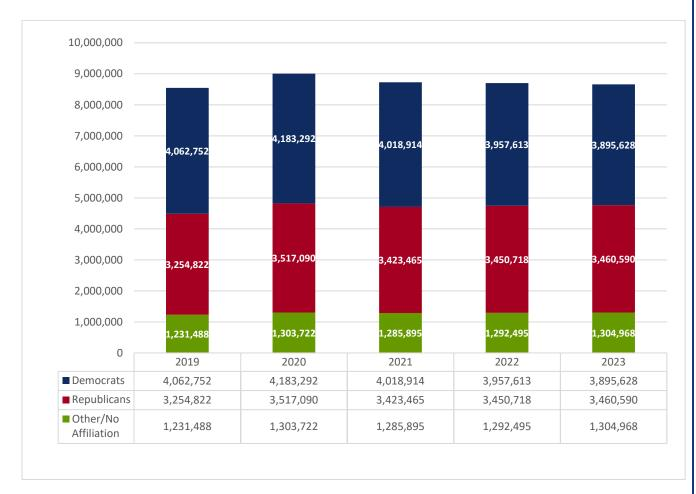
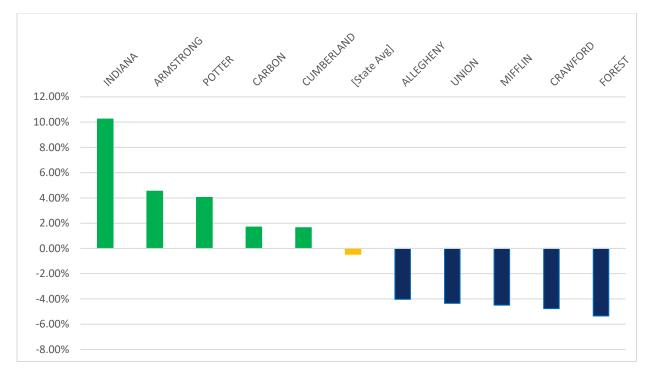


Figure 2: Total Voter Registration by Party, since 2019

Areas of Growth and Decline

This section shows the voter registration growth and decline as compared to the previous year and over a four-year period. The charts are done in two parts: 1) growth and decline in registration for this year as compared to the previous year, and 2) growth and decline in registration over the period between the end of 2019 and the end of 2023. For each section, the charts list counties within each category with their rate of growth or decline when compared to either last year's totals or totals from 2019. The tables show the growth or decline for all 67 counties.

Largest Overall Registration Growth and Largest Overall Decline Since 2022¹



The chart below (Figure 3) shows the five counties with the largest overall registration growth and the five counties with the largest overall decline since last year.

Figure 3: Counties with largest overall registration growth and largest overall decline since last year

Detailed Breakdown of Change Since Prior Year (2022)

Table 1, below, contains the percentage change in total voter registration for each of the 67 counties from 2022 to 2023. The information is organized from greatest growth to least growth or decline, if a county experienced a decrease in overall voter registration.

County Name	% Change
INDIANA	10.25%
ARMSTRONG	4.53%
POTTER	4.04%
CARBON	1.70%

County Name	% Change
CUMBERLAND	1.64%
ADAMS	1.56%
WAYNE	1.54%
DAUPHIN	1.54%

¹ Certain figures presented in this section and in any of the associated appendices, including those figures for Indiana and Armstrong Counties, reflect the re-inclusion of voters whose records were inadvertently cancelled during the 2022 calendar year.

County Name	% Change	
FULTON	1.53%	
BEDFORD	1.47%	
BRADFORD	1.34%	
FRANKLIN	1.33%	
TIOGA	1.31%	
NORTHAMPTON	1.30%	
LEHIGH	1.29%	
SNYDER	1.22%	
MONROE	1.21%	
BERKS	1.19%	
PIKE	1.12%	
SULLIVAN	1.03%	
MONTGOMERY	0.95%	
LUZERNE	0.90%	
McKEAN	0.89%	
LACKAWANNA	0.88%	
WASHINGTON	0.85%	
CENTRE	0.81%	
BUTLER	0.79%	
CAMERON	0.75%	
FAYETTE	0.74%	
WARREN	0.73%	
CAMBRIA	0.61%	
BEAVER	0.60%	
CLEARFIELD	0.58%	
GREENE	0.52%	
JEFFERSON	0.52%	
WESTMORELAND	0.51%	
VENANGO	0.51%	
ELK	0.51%	

County Name	% Change
LANCASTER	0.48%
LYCOMING	0.39%
ERIE	0.29%
JUNIATA	0.04%
CLARION	0.03%
NORTHUMBERLAND	0.01%
PERRY	-0.53%
PHILADELPHIA	-0.64%
YORK	-0.64%
LEBANON	-0.68%
COLUMBIA	-0.72%
WYOMING	-0.87%
CLINTON	-1.19%
SCHUYLKILL	-1.30%
CHESTER	-1.44%
LAWRENCE	-1.57%
BLAIR	-1.64%
SOMERSET	-1.86%
MERCER	-2.08%
DELAWARE	-2.27%
BUCKS	-2.28%
SUSQUEHANNA	-2.79%
MONTOUR	-2.81%
HUNTINGDON	-3.73%
ALLEGHENY	-4.03%
UNION	-4.35%
MIFFLIN	-4.49%
CRAWFORD	-4.77%
FOREST	-5.35%

Table 1: Percentage change in total voter registration for each of the 67 counties from 2022 to 2023

Largest Overall Registration Growth and Largest Overall Decline Since 2019

The chart below (Figure 4) shows counties with the largest levels of growth or decline when comparing the most recent, similar municipal election cycle (2019) to 2023 registration figures. The top five counties are shown for each comparison.

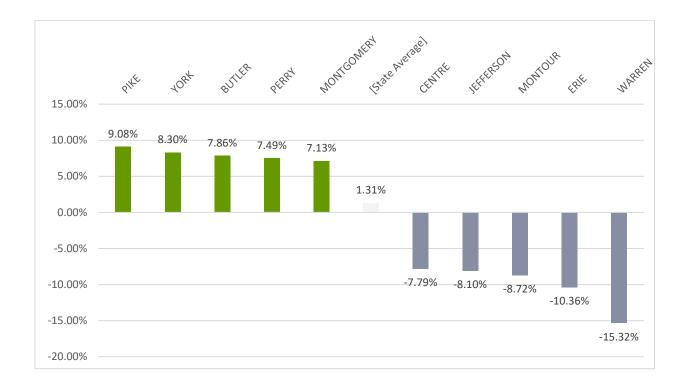


Figure 4: Counties with largest overall registration growth and largest overall decline since 2019

Detailed Breakdown of Change Since Prior Similar Municipal Election Cycle (2019)

Table 2, below, contains the percentage change in total voter registration since 2019 for each of the 67 counties. The information is organized from greatest growth to least growth or decline if a county experienced a decrease in overall voter registration.

County Name	% Change
PIKE	9.08%
YORK	8.30%
BUTLER	7.86%
PERRY	7.49%

County Name	% Change
MONTGOMERY	7.13%
WAYNE	7.05%
ADAMS	6.88%
CHESTER	6.81%

County Name	% Change	
UNION	6.70%	
LEBANON	6.60%	
FRANKLIN	6.50%	
CLEARFIELD	6.06%	
CLINTON	5.82%	
LANCASTER	5.79%	
ELK	5.62%	
LEHIGH	4.93%	
NORTHAMPTON	4.92%	
TIOGA	4.37%	
SOMERSET	4.17%	
DAUPHIN	4.01%	
SCHUYLKILL	3.77%	
HUNTINGDON	3.73%	
SUSQUEHANNA	3.69%	
BUCKS	3.68%	
LAWRENCE	3.65%	
MONROE	3.60%	
BLAIR	3.53%	
COLUMBIA	1BIA 3.53%	
VENANGO	3.52%	
BERKS	3.44%	
BRADFORD	3.44%	
FULTON	3.37%	
POTTER	3.35%	
CAMBRIA	3.27%	
McKEAN	3.22%	
LYCOMING	3.20%	
WESTMORELAND	3.10%	
JUNIATA	2.74%	

County Name	% Change
SNYDER	2.73%
WYOMING	2.65%
NORTHUMBERLAND	2.41%
BEAVER	2.39%
MIFFLIN	2.15%
FAYETTE	1.92%
ARMSTRONG	1.85%
BEDFORD	1.69%
DELAWARE	1.62%
LACKAWANNA	1.56%
CLARION	1.50%
MERCER	1.49%
SULLIVAN	1.19%
CUMBERLAND	0.87%
GREENE	0.24%
WASHINGTON	-1.11%
CAMERON	-1.18%
CARBON	-2.01%
INDIANA	-2.42%
PHILADELPHIA	-2.87%
LUZERNE	-5.94%
ALLEGHENY	-5.99%
FOREST	-6.00%
CRAWFORD	-6.42%
CENTRE	-7.79%
JEFFERSON	-8.10%
MONTOUR	-8.72%
ERIE	-10.36%
WARREN	-15.32%

Table 2: Percentage change in total voter registration since 2019 for each of the 67 counties

List Maintenance

This section summarizes voter list maintenance activities conducted during the 2023 calendar year. Generally, the practice of "list maintenance" encompasses the different methods that county election and voter registration officials use to manage voter registration rolls and ensure they are accurate. Both state and county election officials follow careful and appropriate steps, in compliance with federal and state laws, to determine whether a voter should be transferred to a new address, marked as *Inactive* or removed from the registration rolls.

List Maintenance Mailings

During 2023, counties sent more than 629,000 notices to voters: 201,574 Five-Year Notices; 160,265 National Change of Address (NCOA) Notices; 4,320 Duplicate Notices; 30,997 In-State Update Notices; 44,591 Out-of-State Update Notices; and 187,902 Address Verification Notices (AVNs).

Regarding list maintenance activity summaries below, voter responses to most notices generally fall into six broad categories:

- **Non-Response:** The voter did not respond to the mailed notice.
- **Returned Undeliverable:** The postal service was unable to deliver the notice by mail and the notice was returned as undeliverable to the county voter registration commission.
- **Return Confirmation:** The voter responded to the notice and confirmed their eligibility at their address of registration.
- **Voter Moved In County:** The voter responded to the notice and confirmed they moved to a new address within the same county.
- Voter Moved Out of County: The voter responded to the notice and confirmed they no longer reside in the county but live elsewhere in Pennsylvania.
- **Voter Moved Out of State:** The voter responded to the notice and confirmed that they moved outside of Pennsylvania.

Figures in this section are representative only of actions taken on or before December 31, 2023, as recorded by counties in the SURE system. If additional responses to notices were received after that date, they will not be represented in the below point-in-time data.

2023 Five-Year Notice Responses Summary²

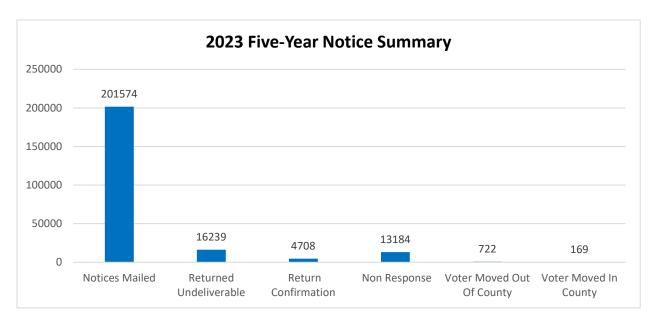


Figure 5: 2023 Five-Year Notice Summary

The Five-Year Notice (FYN) is a statutorily required, one-step mailing process. It is sent via forwardable mail. The purpose of this notice is to contact voters who have not had any activity on their record and have not voted within five years. Upon generation of this notice, the voter's record remains on the rolls but is updated to Inactive status for a statutorily defined period. If the voter does not take any action with respect to their record or does not vote before the passage of this period, the voter's record is cancelled in SURE. The FYN provides an opportunity for the voter to respond, which results in activity that allows the county to reinstate the registrant to *Active* status. Upon a return to *Active* status, the window to eventually cancel the voter record stops.

3,193 voters who were mailed FYNs voted or re-registered after the notice was mailed out, reinstating them to Active status. Appendix D1 represents the activity recorded by counties on FYN mailings.

² Because generating an FYN inactivates the voter, it is not necessary for county officials to record non-responses. Thus, the figures for the results of the FYN mailings presented in this section (and in Appendix D1) may not reconcile with the total number of FYNs mailed.

2023 NCOA Notice Summary³

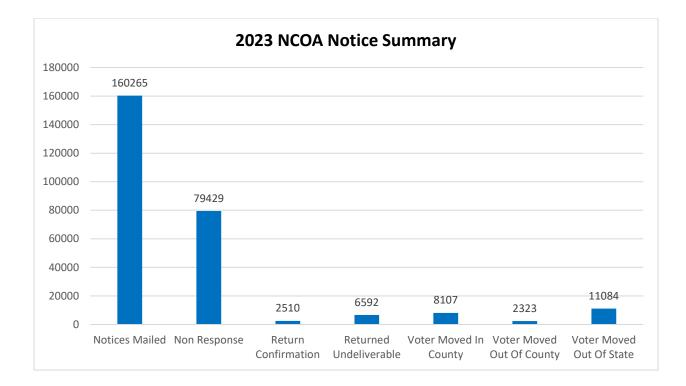


Figure 6: 2023 NCOA Notice Summary

The NCOA Notice is a statutorily required two-step mailing process. The notices in each step of the process are sent via forwardable mail to the address of registration. The first mailing, based on data received from the U.S. Postal Service (USPS) through its National Change of Address Program, is a notice which requires the voter to specify whether they have moved. Then, depending on their response, county officials update their records

³ The SURE system allows counties to queue an Address Verification Notice (AVN) for mailing even if the county has not marked the NCOA record as a non-response. Thus, the figures for the results of NCOA Notice mailings presented in this section (and in Appendix D2) may not reconcile with the total number of NCOA Notices mailed. For information on AVNs, see the section entitled 2023 Address Verification Notices (AVNs), below.

accordingly. These notices provide an opportunity for the voter to confirm their address or provide an update with their latest information to county officials.

Following the initial NCOA Notice mailing, county officials send a second notice to voters who did not respond to the first mailing, or where the initial NCOA Notice was returned as undeliverable. This second notice is commonly referred to as the Address Verification Notice (AVN). With the mailing of the AVN, the record is marked *Inactive*, triggering a waiting period before the voter record can be removed from the registration rolls. The period lasts until two federal general elections have passed. If the voter takes an action to update their record or vote within the waiting period, the voter record is returned to *Active* status, and the voter record is no longer scheduled for cancellation. For example, if a voter was marked as *Inactive* in 2023 during list maintenance activities, and they do not make any changes on their record or vote, the voter would be removed after the 2026 General Election. Appendix D2 represents the activity recorded by counties on NCOA mailings.

2023 ERIC Duplicate Notices ⁴

As part of the Department's membership in the Electronic Registration Information Center (ERIC), the Department receives and distributes data on potential duplicate voter records to county officials. Because ERIC is a consortium of member states, and because there is no national voter registration database, ERIC is in a unique position to compare, without accessing personally identifiable information, the verified data provided by member states to locate records of voters who may be potentially registered in more than one state. ERIC also provides a report on voters who may be registered in more than one Pennsylvania county.

These pairs of voter records are identified for further review by county officials, to confirm whether the same person is potentially registered in more than one jurisdiction. If the

⁴ Because generating an ERIC Duplicate Notice inactivates the voter, it is not necessary for county officials to record non-responses. Thus, the figures for the results of the ERIC Duplicate Notice mailings presented in this section (and in Appendix D3) may not reconcile with the total number of ERIC Duplicate Notices mailed.

county identifies the registrant as potentially duplicated in another jurisdiction, a notice is sent out to the voter's address on record.

During the 2023 calendar year, Pennsylvania counties mailed approximately 4,320 notices of potential duplication. The number of potential duplicate voter registrations has decreased by more than 80% since Pennsylvania started using this ERIC data in 2020, demonstrating the effectiveness of this program over time.

The chart below (Figure 7) represents a summary of the mailing responses. Appendix D3 represents the activity recorded by counties on ERIC Duplicate Notice mailings. After review, county officials update the voter's record to reflect the voter's response (or lack thereof) to the notice.

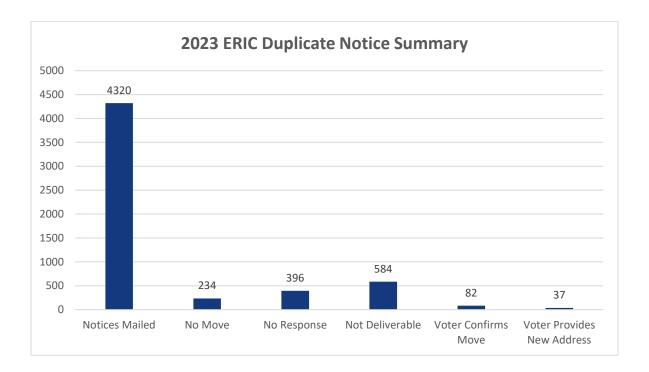


Figure 7: 2023 ERIC Duplicate Notice Summary

2023 ERIC In-State Moves

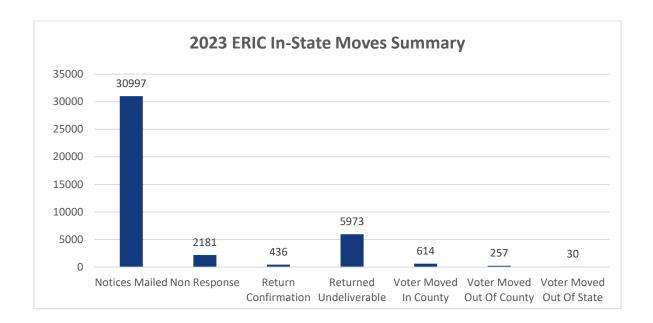


Figure 8: 2023 ERIC In-State Moves Summary

In addition to comparing voter registration information, ERIC provides a report with data comparing voter registration information with PennDOT information to identify voters who may have moved without updating their registration. These data are also provided to counties.

The process for determining whether this new information accurately reflects a voter's current status involves a one-step mailing procedure. Once the notice is queued and confirmed, the affected voter records are updated to *Inactive* status. Depending on the response – or nonresponse – to the mailer, the voter's record may be updated to *Active*, remain in *Inactive* status, or be *Cancelled*. During 2023, approximately 30,997 notices were mailed to voters. Appendix D4 represents the activity recorded by counties on ERIC In-State Move mailings.

2023 ERIC Out-of-State Moves

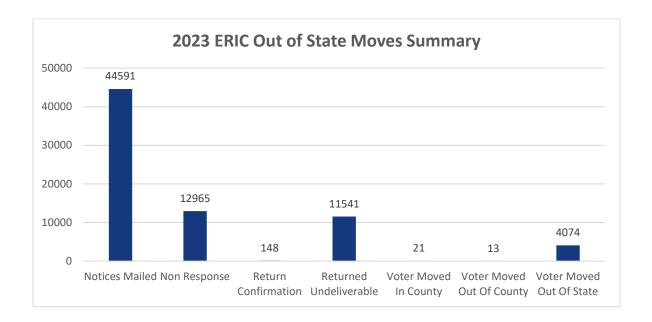


Figure 9: 2023 ERIC Out-of-State Moves Summary

The data for potential out-of-state updates or moves are provided by ERIC. This process captures information where a voter within Pennsylvania appears to match another record from out of state that contains newer information. This may be an indication that the voter no longer resides in the state. Therefore, any identified registrants are sent a notice to confirm their move.

This process is a one-step mailing procedure. Once the notice is queued and confirmed, the affected voter records are updated to Inactive status. Depending on the response to the mailer or non-response, the voter's record may be updated to Active, remain in Inactive status, or be Cancelled. During 2023, approximately 44,590 notices were mailed to voters. Appendix D5 represents the activity recorded by counties in the SURE system on ERIC Out-of-State Move mailings.

2023 Address Verification Notices (AVNs)⁵

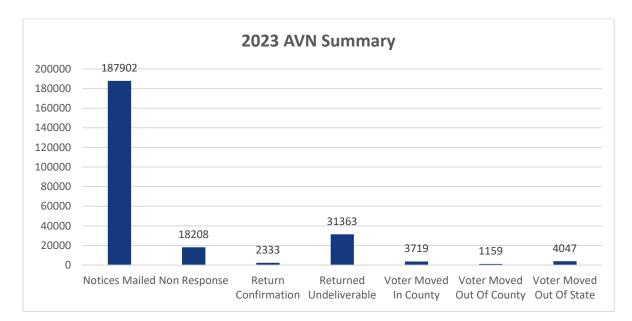


Figure 10: 2023 AVN Summary

A further list maintenance tool is the AVN, which is used in multiple circumstances to determine if a voter is still eligible to vote at their documented address. In addition to the activities described above, with respect to voters who have potentially moved, counties send AVNs to *Inactive* voters when an initial contact attempt is returned as undeliverable. For example, if the USPS returns a voter identification card to the county because it was undeliverable to the address used by the registrant, an AVN may be sent to the voter. In 2023, approximately 187,900 AVNs were mailed to voters by county officials. The chart above (Figure 10) summarizes the responses received by county officials as of December 31, 2023. Appendix D6 represents the activity recorded by counties on AVN mailings.

⁵ Because generating an AVN inactivates the voter, it is not necessary for county officials to record non-responses. Thus, the figures for the results of the AVN mailings presented in this section (and in Appendix D6) may not reconcile with the total number of AVNs mailed.

PennDOT Change of Address Summary

In addition to more traditional means of voter registration such as paper or online applications, the National Voter Registration Act of 1993 (NVRA) requires states to incorporate voter registration opportunities into the driver's licensing application process at state motor vehicle authorities. As part of that process, voters have an opportunity to update their voter registration with their latest information to ensure the voter registration rolls are accurate.

During the 2023 calendar year, 468,503 voter address change applications were processed by county officials to review and update voter records. Appendix D7 represents the activity recorded by counties in the SURE system on PennDOT change-of-address transactions.

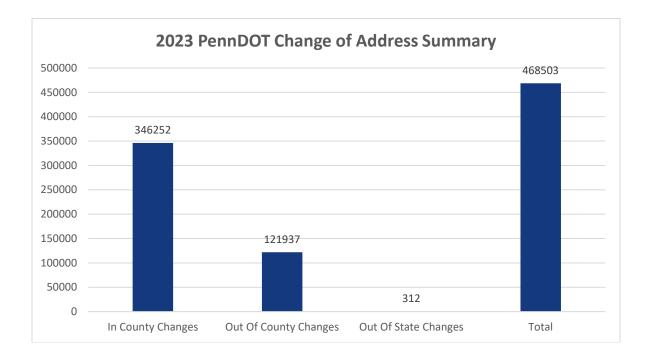


Figure 11: 2023 PennDOT Change of Address Summary

Voter Registration Cancellations

During 2023, the SURE system recorded more than 422,000 voter registration cancellations. When a voter registration is cancelled, the record is tagged in the SURE system to identify the reason for cancellation. The record of an Active voter may be cancelled if, for example, the voter confirms they have moved out of state.

The record of *Inactive* voters, including those marked Inactive following the list maintenance activities described above, who have failed to vote in two consecutive general (even-numbered year) elections must be cancelled pursuant to federal law. Table 3 represents the total number of cancellations by reason for the state. Figures in this section are representative of actions taken on or before December 31, 2023, as recorded by the counties in the SURE system. See Appendix D for details broken out by county.

Classification	Voter Status at Cancellation	Description	2023 Total
Voter's Request	Active	Registration cancelled at the request of the voter.	4,239
Voter's Death	Active	Registration cancelled when the county is notified of a voter's death via state or local officials.	93,593
Other Move Confirmed	Active	The voter has confirmed that they have moved from the address listed on their voter record to a different address through a change of address process other than PennDOT.	43,316
Voter Removal Programs	Active	Voter confirmed they no longer live at the current address when sent an NCOA mailing.	2480
Canvass	Active	The county visits the address on record to confirm the voter no longer lives there.	13
PennDOT Move Confirmed	Active	Voter submitted a PennDOT transaction and provided	107,820

		information that the voter kee	
		information that the voter has changed their address.	
Duplicate Registration	Active	The county or ERIC program	100
		has identified that the	468
		registration is a duplicate.	
Voter Not Qualified	Active	The county identified that the	
		voter was not qualified to be	133
		registered.	
Voter's Request	Inactive	Registration cancelled at the	714
		request of the voter.	/14
Voter's Death	Inactive	Registration cancelled when the	
		county is notified of a voter's	8,023
		death via state or local officials.	
Other Move Confirmed	Inactive	The voter has confirmed that	
	mactive	they have moved from the	
		address listed on their voter	18,351
		record to a different address in	·
		PA.	
Voter Removal Program	Inactive	Voter responded to a voter	
		removal program notice while	
		they were inactive confirming	
		they no longer live at the	129,390
		address, or they failed to	129,390
		respond and did not have any	
		activity for a period of 2 federal	
		general elections.	
PennDOT Move Confirmed	Inactive	Voter submitted a PennDOT	
		transaction and provided	
		information that the voter has	13,961
		changed their address outside	
		of PA.	

Canvass	Inactive	The county visits the address	
		on record to confirm the voter	34
		no longer lives there.	
Duplicate Registration	Inactive	The county or ERIC program	
		has identified that the	212
		registration is a duplicate.	
Voter Not Qualified	Inactive	The county determined through	
		means other than list	
		maintenance activities that the	
		voter was not qualified or no	22
		longer qualified to be	32
		registered. (For example, a	
		voter's registration was	
		successfully challenged).	

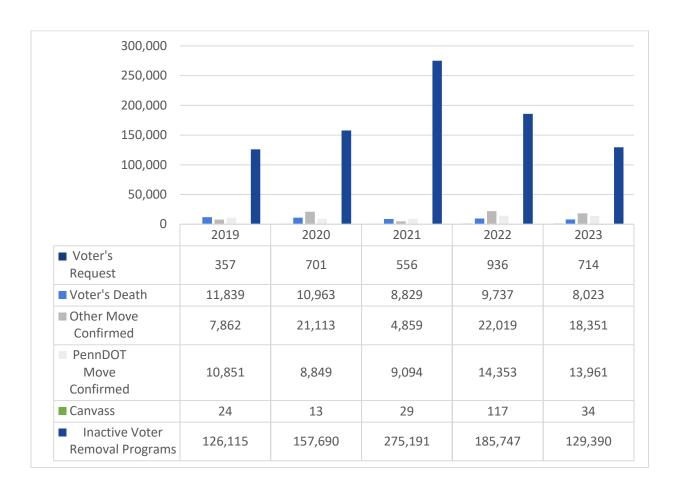
Table 3: Total number of cancellations by reason



Common Active Voter Registration Cancellations by Voter Status and Year

Figure 12: Common Active Voter Registration Cancellations

Appendix D8 represents the county-level summary of active cancellations with reasons.



Common Inactive Voter Registration Cancellations by Status and Year

Figure 13: Common Inactive Voter Registration Cancellations

National Voter Registration Act (NVRA)

NVRA Agency Registrations

The National Voter Registration Act (NVRA) requires that:

"(1) Each state shall designate agencies for the registration of voters in election for Federal offices.

"(2) Each state shall designate as voter registration agencies –

(A) all offices in the state that provide public assistance; and (B) all offices in the State that provide State-funded programs primarily engaged in providing service to persons with disabilities." See 52 U.S.C. § 20506.

Pennsylvania, through its voter registration law, has incorporated these requirements for all elections. *See* 25 Pa.C.S. § 1325.

In consideration of these mandates, the Department continues to work with the covered agencies to ensure that the requirements of federal and state law are met.

The Department also works with PennDOT regularly to ensure that eligible citizens can register to vote or update their voter registration when they use PennDOT services.

PennDOT

Since 1995, PennDOT has played an integral role in voter registration through what is commonly known as the "Motor Voter" registration process. In 2003, the process became electronic. Motor Voter provides Commonwealth citizens with an opportunity to apply to register to vote while receiving or renewing their driver's license or photo ID at a PennDOT center, as well as the opportunity to update their registration at a PennDOT center or online.

PennDOT voter registration applications are organized into two primary groups: 1) initial applications to register to vote (otherwise known as new applications); and 2) change of address applications to update the registrant's address on an existing record (otherwise known as change applications).

Automatic Voter Registration at a PennDOT Center

PennDOT customers visit a photo license center with a driver's license application card provided by PennDOT. The application card contains a printed two-dimensional bar code. The bar code is scanned, and the computer system determines the customer's age and U.S. citizenship status. It then determines which customers will be at least 18 years old by the date of the next election, has verified a Pennsylvania residential address, and is a U.S. citizen. If the PennDOT customer meets these requirements, they are presented with motor voter screens.

The motor voter screens first ask the customer to confirm that they are a U.S. citizen. If they confirm that they are, the screen informs the customer that unless they opt out, they will be shown a series of screens to confirm their information and submit a voter registration application to their county election office.

- Customers must confirm that they are U.S. citizens and qualified to register in the Commonwealth.
- Customers are asked to confirm their county of residence and indicate a party preference. The customer is then offered the opportunity to submit optional information (telephone number and race).
- Customers are advised of the penalty for furnishing false information and are asked to sign a declaration that the information they have provided is true and correct to the best of their knowledge.
- At the end of the AVR process, customers are provided a receipt indicating pertinent information about their voter registration application, including the date on which they applied at the photo license center. The receipt instructs customers to contact their county voter registration office if they do not receive a voter identification card within two weeks.

The completed applications are transmitted electronically to the Department which, in turn, forwards the applications to individual county voter registration offices via the SURE system. For more detail on applications received from PennDOT license centers, see Appendix E.

The process described above reflects the changes implemented on September 19, 2023. Previously, eligible registrants had to choose to opt into the voter registration process. The September 19, 2023, enhancements now require customers to opt out. They also made the process more inclusive and user-friendly, including through the addition of more than a dozen languages, bringing the total number of available languages to 31.

Between its launch in September and December 31, 2023, 96,954 voters made use of the PennDOT AVR process, compared to 55,755 in the same period two years prior.

37,611 total new registrations were processed and approved by county election offices, and 37,878 voter record updates were processed. Out of the new voter registration applications processed, 11,669 were Democratic, 12,688 were Republican and 13,254 belonged to other parties or registered with no affiliation.

NVRA Agencies

Since 2010, the Department has used computer-compatible registration forms with its partner agencies, which allow the Department to identify the source agency of registrations. The Department is thus able to track its efforts and ensure that partnership efforts comply with the requirements of the NVRA and the Pennsylvania voter registration law.

On December 2, 2017, the Pennsylvania Department of Human Services (DHS) became the first Commonwealth agency to publicly deploy an online voter registration service with the Department. Through this online service, DHS clients submitted more than 26,500 applications in 2023. The Department also worked with the Department of Labor & Industry's (L&I) Office of Vocational Rehabilitation and the Department of Health's (DOH) Women, Infants and Children (WIC) program to deploy online services. The Department continues to look for other opportunities to modernize voter registration with state agencies. Table 4 (below) shows voter registration applications processed by counties from NVRA agencies. Appendix C2 shows the voter registration applications processed from each agency by county.

Code	Agency	Description	Applications
WIC	WIC	Women, Infant and Children Nutrition Clinics	315
D.A. AND COUNTY MH/ID	Agencies Serving People with Disabilities and County MH/ID Offices	Blindness and Visual Services (BVS) district offices; BVS Contractors; Centers for Independent Living; State Mental Health Centers; State Mental Health Hospitals; Office of Vocational Rehabilitation district offices; County Mental Health and Intellectual Disabilities	149
CAO	CAO	County Assistance Offices	26,580
соос	соос	Clerk of Orphans' Courts	222
C&Y	Children and Youth	Children and Youth; Children and Early Learning Organizations	7
AAA	AAA	Area Agencies on Aging	69
нс	Health Care	Health Care not for profit, Health Care- managed care and similar for-profit organizations	37
SSHE / SPECIAL ED	SSHE / Special Education Programs	Student Disability Services Offices at Universities within the State System of Higher Education; Bureau of Special Education	7

Code	Agency	Description	Applications
PARA-TRANSIT	Para-transit	Para-transit providers	63
PennDOT COVID Applications	PennDOT	Voter registration applications distributed by mail during COVID office closures	1948
OCDEL	Office of Child Development and Early Learning	Office of Child Development and Early Learning	12
Recruitment Centers		Armed Services Recruitment Centers	0

Table 4: Processed applications from NVRA agencies

For more details on agency voter registration application processing in SURE, see Appendix C. For agency voter registration application offers and declines, see Appendix F.

Online Voter Registration

The Pennsylvania Online Voter Registration (OVR) Application was deployed August 27, 2015. The OVR application provides residents of Pennsylvania with the opportunity to register to vote or change an existing voter registration online and electronically submit voter registration data to their county voter registration office for processing.

During the 2023 calendar year, approximately 214,169 voter registration applications were submitted through the OVR application on the Department's website, including 96,309 applications for new voters. Since its inception, OVR has accounted for more than 3.3 million applications through the end of 2023.

Web Application Programming Interface (Web API)

A Web Application Programming Interface (Web API) was created for individuals and organizations that wish to develop a website to gather voter registration application data during voter registration drives. The Web API application works as an analog to third-party submission of paper voter registration forms and requires the registrant to input the information necessary for the county to process the application. As with paper registration submissions, entities that submit electronic applications through the Web API do not have direct access to the SURE system. This tool also interacts with PennDOT to capture signatures from valid driver's licenses and, if necessary, sends a correspondence when the signature cannot be located.

The Department manages a rigorous certification process to ensure individuals or organizations wishing to use the Web API tool meet Department-identified testing and security standards prior to approving access to the Web API. As with online voter registration, signatures may be uploaded through the Web API interface, or a request to receive a mail-in ballot may be submitted as a separate application in addition to the voter registration application.

During the 2023 calendar year, approximately 38,397 voter registration applications were submitted through the Web API, including 31,052 applications for new voters.

Comparison of Voter Registration Method

The chart below depicts a general comparison of total applications submitted through OVR, OVR Web API (a subset of online voter registration), and paper applications. In addition to method of registration, these statistics are also broken down by month to highlight volume throughout the election cycle. This data will not reconcile with the total OVR registrations processed in the voter registration system because it does not represent the final disposition of the applications submitted via OVR; rather, it reflects the total number of applications submitted. These may diverge, for example, where a registrant submits duplicate applications that are declined after processing.

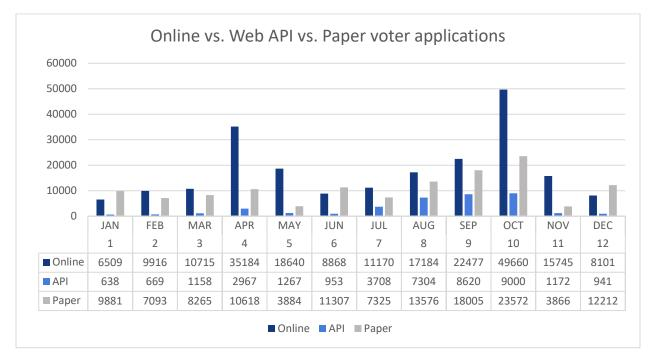


Figure 15: OVR vs. Web API vs. paper applications in 2023

Demographics of Online Voter Registration

The graph below (Figure 16) illustrates a summary breakdown of OVR usage statistics by age group. It provides a general idea of who uses the online service to register to vote or to update their voter registration.

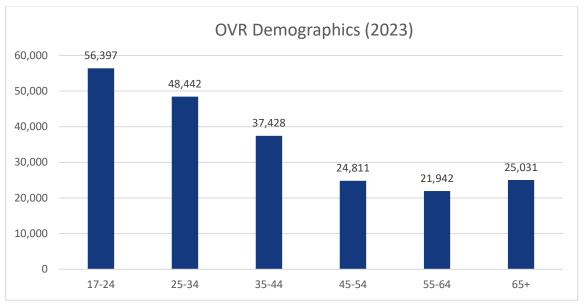


Figure 16: Demographics of OVR Use

Voter Hall of Fame

The Pennsylvania Voter Hall of Fame program is administered by the Department of State's Bureau of Elections. The program was established to promote awareness and to encourage all eligible Pennsylvanians to exercise their right to vote. The Voter Hall of Fame publicly honors Pennsylvanians who have voted in at least 50 consecutive November elections. The inductees serve as ambassadors in their communities – leading by example and encouraging participation in the electoral process. In 2023, the Department inducted 183 citizens from 10 counties into the Voter Hall of Fame. The 183 new members bring total membership to 24,226, with members representing all 67 counties across the Commonwealth.

Conclusion

The administration of voter registration in the Commonwealth relies on a collaborative approach between the Department of State and Pennsylvania's 67 counties. By providing resources and sharing expertise, the Department works with county election officials to promote the secure, efficient, and inclusive composition of voter rolls. Well-maintained voter rolls lead to well-conducted elections.

This report reflects the hard work of the Department and its county partners to expand voter registration opportunities and to ensure the accuracy of Pennsylvania's voter rolls. At the same time, this report details the ways in which the Department hopes to improve on these advances by working with its state and local partners to maintain a voter registration system that accurately and completely reflects the eligible voters of this Commonwealth.

Annual Report Data: Appendices

Appendix A

Voter registration figures by county and political party as of December 31, 2023.

Appendix A POLITICAL PARTY REGISTRATION - DECEMBER 2023

County Name	Democratic	Republican	Green	Libertarian	Other	Total
ADAMS	18,851	41,072	84	404	10,960	71,371
ALLEGHENY	509,574	256,113	1,148	4,476	129,868	901,179
ARMSTRONG	11,592	25,895	29	212	4,642	42,370
BEAVER	48,067	48,225	97	596	14,808	111,793
BEDFORD	5,766	23,608	16	113	2,872	32,375
BERKS	107,976	110,352	379	1,538	41,446	261,691
BLAIR	19,741	47,529	68	348	9,277	76,963
BRADFORD	8,265	23,876	43	202	4,634	37,020
BUCKS	197,796	194,305	511	2,523	76,533	471,668
BUTLER	39,718	78,202	106	806	18,627	137,459
CAMBRIA	32,174	43,293	60	330	8,765	84,622
CAMERON	749	1,826	2	12	348	2,937
CARBON	14,578	21,739	40	232	6,469	43,058
CENTRE	42,305	40,763	138	603	16,839	100,648
CHESTER	158,370	150,300	402	1,876	66,664	377,612
CLARION	5,821	14,873	20	96	2,529	23,339
CLEARFIELD	12,933	29,219	31	234	5,277	47,694
CLINTON	6,509	12,387	21	108	2,681	21,706
COLUMBIA	12,314	20,717	54	225	5,675	38,985
CRAWFORD	14,444	29,345	51	222	5,573	49,635
CUMBERLAND	60,752	87,269	229	1,050	28,219	177,519
DAUPHIN	85,723	74,290	245	981	30,828	192,067
DELAWARE	202,891	145,659	399	1,468	55,523	405,940
ELK	6,325	11,326	21	79	2,205	19,956
ERIE	80,182	67,642	234	981	24,282	173,321

County Name	Democratic	Republican	Green	Libertarian	Other	Total
FAYETTE	32,837	36,995	51	280	7,602	77,765
FOREST	846	1,947	1	10	346	3,150
FRANKLIN	23,252	61,112	82	510	14,116	99,072
FULTON	1,527	6,822	8	44	887	9,288
GREENE	8,301	11,118	23	74	2,010	21,526
HUNTINGDON	6,449	18,161	30	102	2,618	27,360
INDIANA	15,235	27,194	44	250	5,874	48,597
JEFFERSON	5,891	18,524	18	143	2,849	27,425
JUNIATA	2,773	9,602	14	48	1,365	13,802
LACKAWANNA	78,109	47,466	166	580	16,561	142,882
LANCASTER	111,768	176,588	439	2,019	55,472	346,286
LAWRENCE	21,004	27,736	37	257	6,508	55,542
LEBANON	26,238	50,528	91	535	13,772	91,164
LEHIGH	111,712	84,317	264	1,242	45,090	242,625
LUZERNE	87,442	82,928	252	940	25,246	196,808
LYCOMING	18,697	41,976	58	399	9,107	70,237
McKEAN	5,602	15,373	26	139	3,323	24,463
MERCER	25,110	36,100	68	342	9,226	70,846
MIFFLIN	5,462	17,303	22	118	2,569	25,474
MONROE	49,696	39,814	131	598	21,977	112,216
MONTGOMERY	302,330	203,913	661	2,879	93,808	603,591
MONTOUR	3,833	6,328	9	54	1,761	11,985
NORTHAMPTON	95,787	80,778	272	1,229	41,586	219,652
NORTHUMBERLAND	16,311	30,658	80	321	7,156	54,526
PERRY	6,139	19,959	27	186	3,500	29,811
PHILADELPHIA	777,875	116,720	1,580	3,242	132,197	1,031,614
PIKE	13,556	20,782	50	220	9,141	43,749
POTTER	1,889	7,784	11	55	1,129	10,868

County Name	Democratic	Republican	Green	Libertarian	Other	Total
SCHUYLKILL	26,637	49,153	101	469	11,162	87,522
SNYDER	4,715	14,994	25	129	2,548	22,411
SOMERSET	11,634	31,389	29	208	4,572	47,832
SULLIVAN	1,173	2,717	4	23	492	4,409
SUSQUEHANNA	6,420	16,299	36	119	3,407	26,281
TIOGA	5,216	17,322	29	140	3,212	25,919
UNION	7,537	13,625	35	103	3,850	25,150
VENANGO	8,541	19,069	28	202	3,948	31,788
WARREN	6,903	14,972	24	117	3,676	25,692
WASHINGTON	56,101	68,152	113	650	17,172	142,188
WAYNE	9,138	20,292	44	166	5,537	35,177
WESTMORELAND	91,233	123,031	175	1,304	28,859	244,602
WYOMING	4,780	10,607	24	74	1,972	17,457
YORK	96,513	160,617	348	1,960	50,068	309,506
PENNSYLVANIA	3,895,628	3,460,590	9,958	42,195	1,252,815	8,661,186

Appendix B

Comparison of major party voter registration totals from December 2022 to December 2023.

Appendix B

COMPARISON OF VOTER REGISTRATION TOTALS MAJOR PARTIES (December 31, 2022, compared to December 31, 2023)

	2023	2022		2023	2022		
County Name	Democratic	Democratic	% Diff	Republican	Republican	% Diff	
ADAMS	18,851	18,799	0.28%	41,072	40,396	1.67%	
ALLEGHENY	509,574	534,015	-4.58%	256,113	264,088	-3.02%	
ARMSTRONG	11,592	11,294	2.64%	25,895	24,816	4.35%	
BEAVER	48,067	48,940	-1.78%	48,225	47,187	2.20%	
BEDFORD	5,766	5,885	-2.02%	23,608	23,051	2.42%	
BERKS	107,976	108,400	-0.39%	110,352	108,545	1.66%	
BLAIR	19,741	20,500	-3.70%	47,529	47,880	-0.73%	
BRADFORD	8,265	8,274	-0.11%	23,876	23,541	1.42%	
BUCKS	197,796	204,269	-3.17%	194,305	196,845	-1.29%	
BUTLER	39,718	39,936	-0.55%	78,202	77,286	1.19%	
CAMBRIA	32,174	33,044	-2.63%	43,293	42,100	2.83%	
CAMERON	749	780	-3.97%	1,826	1,778	2.70%	
CARBON	14,578	14,704	-0.86%	21,739	21,180	2.64%	
CENTRE	42,305	42,117	0.45%	40,763	40,595	0.41%	
CHESTER	158,370	160,629	-1.41%	150,300	152,736	-1.59%	
CLARION	5,821	5,954	-2.23%	14,873	14,744	0.87%	
CLEARFIELD	12,933	13,332	-2.99%	29,219	28,758	1.60%	
CLINTON	6,509	6,922	-5.97%	12,387	12,174	1.75%	
COLUMBIA	12,314	12,680	-2.89%	20,717	20,541	0.86%	
CRAWFORD	14,444	15,745	-8.26%	29,345	30,011	-2.22%	
CUMBERLAND	60,752	59,769	1.64%	87,269	86,449	0.95%	
DAUPHIN	85,723	85,170	0.65%	74,290	73,508	1.06%	
DELAWARE	202,891	207,230	-2.09%	145,659	150,428	-3.17%	
ELK	6,325	6,573	-3.77%	11,326	11,035	2.64%	

	2023	2022		2023	2022		
County Name	Democratic	Democratic	% Diff	Republican	Republican	% Diff	
ERIE	80,182	81,256	-1.32%	67,642	66,956	1.02%	
FAYETTE	32,837	33,799	-2.85%	36,995	35,682	3.68%	
FOREST	846	974	-13.14%	1,947	1,975	-1.42%	
FRANKLIN	23,252	23,213	0.17%	61,112	60,479	1.05%	
FULTON	1,527	1,590	-3.96%	6,822	6,666	2.34%	
GREENE	8,301	8,541	-2.81%	11,118	10,816	2.79%	
HUNTINGDON	6,449	7,053	-8.56%	18,161	18,422	-1.42%	
INDIANA	15,235	14,085	8.16%	27,194	25,169	8.05%	
JEFFERSON	5,891	6,023	-2.19%	18,524	18,345	0.98%	
JUNIATA	2,773	2,860	-3.04%	9,602	9,546	0.59%	
LACKAWANNA	78,109	78,823	-0.91%	47,466	46,456	2.17%	
LANCASTER	111,768	111,587	0.16%	176,588	176,404	0.10%	
LAWRENCE	21,004	22,049	-4.74%	27,736	27,549	0.68%	
LEBANON	26,238	26,759	-1.95%	50,528	50,567	-0.08%	
LEHIGH	111,712	111,881	-0.15%	84,317	82,985	1.61%	
LUZERNE	87,442	88,347	-1.02%	82,928	81,502	1.75%	
LYCOMING	18,697	18,853	-0.83%	41,976	41,818	0.38%	
McKEAN	5,602	5,676	-1.30%	15,373	15,206	1.10%	
MERCER	25,110	26,514	-5.30%	36,100	36,056	0.12%	
MIFFLIN	5,462	5,996	-8.91%	17,303	17,665	-2.05%	
MONROE	49,696	49,705	-0.02%	39,814	39,068	1.91%	
MONTGOMERY	302,330	300,130	0.73%	203,913	202,734	0.58%	
MONTOUR	3,833	4,041	-5.15%	6,328	6,381	-0.83%	
NORTHAMPTON	95,787	95,591	0.21%	80,778	79,542	1.55%	
NORTHUMBERLAND	16,311	16,735	-2.53%	30,658	30,249	1.35%	
PERRY	6,139	6,266	-2.03%	19,959	19,941	0.09%	
PHILADELPHIA	777,875	783,631	-0.73%	116,720	117,319	-0.51%	

County Name	2023 Democratic	2022 Democratic	% Diff	2023 Republican	2022 Republican	% Diff
PIKE	13,556	13,714	-1.15%	20,782	20,330	2.22%
POTTER	1,889	1,883	0.32%	7,784	7,448	4.51%
SCHUYLKILL	26,637	27,943	-4.67%	49,153	49,036	0.24%
SNYDER	4,715	4,717	-0.04%	14,994	14,808	1.26%
SOMERSET	11,634	12,405	-6.22%	31,389	31,420	-0.10%
SULLIVAN	1,173	1,201	-2.33%	2,717	2,668	1.84%
SUSQUEHANNA	6,420	6,853	-6.32%	16,299	16,533	-1.42%
TIOGA	5,216	5,298	-1.55%	17,322	16,985	1.98%
UNION	7,537	7,898	-4.57%	13,625	14,019	-2.81%
VENANGO	8,541	8,690	-1.71%	19,069	18,875	1.03%
WARREN	6,903	7,088	-2.61%	14,972	14,622	2.39%
WASHINGTON	56,101	57,048	-1.66%	68,152	66,600	2.33%
WAYNE	9,138	9,181	-0.47%	20,292	19,893	2.01%
WESTMORELAND	91,233	92,758	-1.64%	123,031	121,023	1.66%
WYOMING	4,780	4,946	-3.36%	10,607	10,603	0.04%
YORK	96,513	99,051	-2.56%	160,617	160,685	-0.04%
PENNSYLVANIA	3,895,628	3,957,613	-1.57%	3,460,590	3,450,718	0.29%

Appendix C

Contains data for various registration application processing statistics:

- 1. Voter registration applications processed by counties received from non-agency source (excludes applications from public assistance agencies and other NVRA agencies)
- 2. Voter registration applications processed by counties received from public assistance agencies and other NVRA agencies
- 3. New registration applications processed by counties received from non-agency sources (excludes applications to change an existing registration record)
- 4. New registration applications processed by counties received from public assistance agencies (excludes applications to change an existing registration record)
- 5. Change applications processed by counties received from non-agency sources (includes only applications to change an existing registration record)
- 6. Change applications processed by counties received from public assistance agencies (includes only applications to change an existing voter registration record)

Appendix C1 VOTER REGISTRATION APPLICATIONS PROCESSSED FROM NON-AGENCY SOURCES

County	Counter	PennDOT	PennDOT	Mail	Online	Registra	tion Drive		Other
·		Initial	СОА			Paper	ΑΡΙ	Total	Means
ADAMS	82	2,751	6,573	320	1178	0	32	32	5
ALLEGHENY	283	26,177	89,840	3,241	23,921	3,001	6,272	9,273	916
ARMSTRONG	418	1,505	4,184	0	670	0	19	19	19
BEAVER	149	3,045	10,750	663	1,929	36	97	133	1,046
BEDFORD	80	878	3,046	224	436	0	8	8	0
BERKS	334	9,208	32,300	2,109	5,985	304	1,353	1,657	221
BLAIR	56	2,129	8,546	668	1,309	0	36	36	859
BRADFORD	230	1,208	3,592	234	614	0	10	10	55
BUCKS	144	13,915	37,200	3,021	10,382	479	414	893	693
BUTLER	44	4,260	13,116	1,022	2,563	0	70	70	29
CAMBRIA	103	2,387	8,326	613	1,414	28	30	58	745
CAMERON	29	70	323	14	41	0	1	1	13
CARBON	0	1,421	4,916	274	772	0	14	14	9
CENTRE	23	2,370	6,906	534	2,547	1,003	50	1,053	1,272
CHESTER	114	9,655	29,484	2,561	9,700	1,324	591	1,915	146
CLARION	53	485	2,153	85	345	0	6	6	35
CLEARFIELD	68	1,579	5,651	365	804	0	13	13	29
CLINTON	61	586	2,732	139	509	0	8	8	28
COLUMBIA	103	1,041	4,471	345	688	0	14	14	17
CRAWFORD	113	1,221	5,884	607	1,024	0	23	23	2
CUMBERLAND	208	5,786	19,325	1,175	3,751	330	166	496	580
DAUPHIN	96	7,962	25,873	710	3,542	1,708	1,420	3,128	9

County	Counter	PennDOT	PennDOT	Mail	Online	Registra	tion Drive		Other
		Initial	СОА			Paper	ΑΡΙ	Total	Means
DELAWARE	209	8,849	35,222	4,502	9,426	5,276	1,363	6,639	241
ELK	39	474	1,720	61	283	56	7	63	18
ERIE	338	4,244	17,279	1,673	2,948	72	83	155	22
FAYETTE	220	1,943	6,663	514	1,305	99	39	138	102
FOREST	16	117	399	45	47	0	0	0	1
FRANKLIN	142	4,063	9,200	271	1,482	28	37	65	125
FULTON	29	308	749	55	165	0	4	4	3
GREENE	100	542	1,813	93	403	0	14	14	4
HUNTINGDON	7	408	2,224	279	376	0	5	5	4
INDIANA	119	1,844	5,069	401	805	0	16	16	0
JEFFERSON	165	969	2,737	211	326	0	11	11	0
JUNIATA	28	281	1,390	68	203	1	5	6	37
LACKAWANNA	66	4,617	14,626	937	2,658	53	56	109	38
LANCASTER	102	12,101	38,052	3,531	6,742	257	822	1,079	1,020
LAWRENCE	31	1,490	5,718	498	838	0	31	31	1
LEBANON	9	2,753	11,310	923	1,659	0	58	58	15
LEHIGH	136	9,004	28,218	1,481	5,174	939	1,782	2,721	1,142
LUZERNE	62	6,805	23,244	1,231	4,495	13	129	142	24
LYCOMING	159	1,642	8,320	532	1,058	7	29	36	765
McKEAN	38	809	2,673	57	380	0	16	16	47
MERCER	108	2,041	6,932	432	995	202	20	222	876
MIFFLIN	125	495	2,951	104	505	0	19	19	12
MONROE	278	4,583	10,847	292	1,939	325	65	390	4
MONTGOMERY	55	16,052	54,361	2,975	15,301	493	599	1,092	402
MONTOUR	64	396	1,458	105	245	0	6	6	2

County	Counter	PennDOT	PennDOT	Mail	Online	Registra	tion Drive		Other
		Initial	СОА			Paper	ΑΡΙ	Total	Means
NORTHAMPTON	503	8,048	21,032	931	4,534	468	237	705	8
NORTHUMBERLAND	83	1,324	6,372	345	928	0	20	20	13
PERRY	54	885	3,382	444	494	8	14	22	2
PHILADELPHIA	206	23,907	108,543	4,390	26,649	18,576	13,005	31,581	17
ΡΙΚΕ	109	2,093	2,821	205	773	16	22	38	71
POTTER	39	300	1,141	70	191	0	2	2	104
SCHUYLKILL	174	2,465	9,803	456	1,663	50	41	91	1,077
SNYDER	68	496	2,181	123	324	44	16	60	2
SOMERSET	120	1,515	4,272	329	853	1	17	18	557
SULLIVAN	13	117	418	47	65	0	0	0	0
SUSQUEHANNA	0	896	2,342	252	436	0	14	14	1
TIOGA	85	1,098	2,489	218	456	0	8	8	42
UNION	63	540	2,442	51	438	0	11	11	3
VENANGO	75	1,036	3,714	265	528	6	8	14	4
WARREN	45	683	2,525	77	367	0	12	12	1
WASHINGTON	187	4,314	13,329	784	3,018	0	80	80	2
WAYNE	58	1,371	3,180	111	522	28	8	36	209
WESTMORELAND	62	7,222	22,600	1,313	4,236	114	185	299	87
WYOMING	44	590	1,825	64	265	0	5	5	153
YORK	138	13,649	36,593	1,683	6,516	1,310	694	2,004	856
PENNSYLVANIA	7,562	259,018	869,370	52 <i>,</i> 353	187,138	36,655	30,262	66,917	14,842

Appendix C2 VOTER REGISTRATION APPLICATIONS PROCESSED FROM NVRA AGENCIES

County	ASRC	wic	DA and County MH/ID Offices	CAO	соос	C&Y	HC	SS HE	AAA	Para- transit	PennDOT Mailed Application S	OCDEL
ADAMS	0	9	0	159	0	0	0	0	1	0	13	0
ALLEGHENY	0	24	10	2,496	12	2	2	1	12	7	196	1
ARMSTRONG	0	0	0	27	0	0	0	0	0	0	6	0
BEAVER	0	0	9	257	8	0	0	0	0	0	20	0
BEDFORD	0	1	0	30	0	0	0	0	3	0	8	0
BERKS	0	3	15	1,191	2	0	0	2	0	3	81	0
BLAIR	0	16	4	177	0	1	1	0	0	1	14	0
BRADFORD	0	1	0	111	4	0	0	0	1	0	8	0
BUCKS	0	1	1	827	4	0	3	0	1	7	137	0
BUTLER	0	0	0	178	0	0	0	0	0	0	37	0
CAMBRIA	0	3	1	349	0	0	1	0	0	2	13	0
CAMERON	0	0	0	20	0	0	0	0	0	0	0	0
CARBON	0	1	0	117	1	0	0	0	4	2	15	0
CENTRE	0	3	0	179	34	0	5	0	1	4	23	0
CHESTER	0	7	1	553	0	0	6	2	1	0	76	1
CLARION	0	0	2	70	11	0	0	0	0	0	4	0
CLEARFIELD	0	0	0	43	0	0	0	0	0	0	11	0
CLINTON	0	4	0	31	3	0	0	0	0	0	7	0
COLUMBIA	0	7	1	169	4	0	0	0	1	0	12	0
CRAWFORD	0	0	4	60	0	0	0	0	0	0	13	5
CUMBERLAND	0	5	2	341	0	0	0	0	2	0	38	0
DAUPHIN	0	24	6	839	8	0	0	0	0	0	48	1
DELAWARE	0	8	3	619	10	0	0	0	1	6	104	0
ELK	0	1	1	60	1	0	0	0	0	0	1	0
ERIE	0	2	9	325	36	0	3	0	1	0	33	0

County	ASRC	wic	DA and County MH/ID Offices	CAO	соос	C&Y	НС	SS HE	AAA	Para- transit	PennDOT Mailed Application S	OCDEL
FAYETTE	0	4	1	231	2	0	0	0	4	0	12	0
FOREST	0	0	1	9	0	0	0	0	0	0	1	0
FRANKLIN	0	7	0	257	1	0	0	0	0	0	29	0
FULTON	0	0	0	18	0	0	0	0	0	0	3	0
GREENE	0	3	1	22	0	0	0	0	0	0	5	0
HUNTINGDON	0	0	0	17	0	0	0	0	0	0	5	0
INDIANA	0	0	0	95	8	0	0	0	0	0	6	0
JEFFERSON	0	0	0	42	0	0	0	0	1	0	6	0
JUNIATA	0	3	0	34	0	0	0	0	0	1	2	0
LACKAWANNA	0	1	7	712	4	0	0	2	0	1	33	0
LANCASTER	0	10	1	810	2	0	5	0	6	0	58	0
LAWRENCE	0	1	0	71	0	0	0	0	2	0	12	0
LEBANON	0	7	1	183	0	0	0	0	0	2	18	0
LEHIGH	0	4	6	1,123	3	0	1	0	1	7	61	0
LUZERNE	0	1	6	676	4	0	0	0	5	0	39	0
LYCOMING	0	5	0	240	0	0	1	0	1	1	11	0
McKEAN	0	0	0	154	0	0	0	0	0	0	1	0
MERCER	0	0	1	276	0	0	0	0	1	0	14	0
MIFFLIN	0	5	1	83	2	0	0	0	0	0	4	0
MONROE	0	0	0	269	2	0	0	0	0	0	34	0
MONTGOMERY	0	6	8	1,011	1	0	5	0	6	1	143	2
MONTOUR	0	0	0	14	0	0	0	0	0	0	3	0
NORTHAMPTON	0	0	3	520	0	0	3	0	0	2	53	0
NORTHUMBERLAND	0	1	0	246	1	1	0	0	0	0	17	0
PERRY	0	3	0	69	0	0	0	0	0	0	4	0
PHILADELPHIA	0	109	17	7,284	11	0	0	0	0	12	172	1
PIKE	0	0	2	123	0	0	0	0	0	0	8	0
POTTER	0	0	0	26	0	0	0	0	0	1	2	0

County	ASRC	wic	DA and County MH/ID Offices	CAO	соос	C&Y	НС	SS HE	AAA	Para- transit	PennDOT Mailed Application s	OCDEL
SCHUYLKILL	0	5	12	396	3	1	0	0	2	1	18	0
SNYDER	0	0	1	62	4	0	0	0	0	0	6	0
SOMERSET	0	1	3	182	0	0	0	0	1	0	8	0
SULLIVAN	0	0	0	10	14	0	0	0	0	0	0	0
SUSQUEHANNA	0	1	0	42	4	0	0	0	0	0	5	0
TIOGA	0	0	0	68	4	0	0	0	0	0	3	0
UNION	0	0	0	26	0	0	0	0	0	0	7	0
VENANGO	0	0	0	59	1	2	0	0	1	0	24	0
WARREN	0	1	1	19	0	0	0	0	0	0	5	0
WASHINGTON	0	1	1	152	3	0	0	0	0	0	37	0
WAYNE	0	0	1	88	6	0	0	0	8	0	12	0
WESTMORELAND	0	2	2	624	0	0	0	0	0	1	49	0
WYOMING	0	0	0	54	4	0	0	0	1	0	1	0
YORK	0	14	3	955	0	0	1	0	0	1	99	1
PENNSYLVANIA	0	315	149	26,580	222	7	37	7	69	63	1,948	12

Agency L	egend
----------	-------

ASRC - Armed Services Recruiting Corps.

WIC - Women, Infants and Children

DA - Disability Agencies and County Mental Health and Intellectual Disabilities

CAO - County Assistance Offices

COOC - Clerk of Orphan's Court

C&Y - County Children and Youth Offices

HC - Health Care facilities

SSHE - State System of Higher Education and Special Ed. Program - Bureau of Special Education

AAA - Area Agencies on Aging

Para-transit - Para-transit providers

PennDOT Mailed Applications – voter registration applications mailed during COVID due to PennDOT office closures

OCDEL - Office of Child Development and Early Learning

Appendix C3

NEW VOTER REGISTRATION APPLICATIONS PROCESSED FROM NON-AGENCY SOURCES

County	Counter	PennDOT	PennDOT	Mail	Online	Registrat	tion Driv	/e	Other
		Initial	COA			Paper	ΑΡΙ	Total	Means
ADAMS	17	1,539	2	70	368	0	11	11	1
ALLEGHENY	90	11,023	171	980	5,845	1,593	1,955	3,548	106
ARMSTRONG	129	561	1	0	237	0	3	3	0
BEAVER	40	1,113	3	180	554	28	33	61	2
BEDFORD	21	432	5	77	140	0	1	1	0
BERKS	114	2,893	5	510	1,648	112	435	547	10
BLAIR	8	912	1	152	498	0	9	9	0
BRADFORD	54	564	1	74	193	0	4	4	7
BUCKS	47	4,309	2	684	3,079	208	139	347	9
BUTLER	10	1,419	6	227	695	0	29	29	0
CAMBRIA	9	1,063	1	115	462	6	11	17	3
CAMERON	10	35	0	4	12	0	0	0	8
CARBON	0	576	0	104	241	0	6	6	0
CENTRE	3	1,080	2	233	687	501	21	522	3
CHESTER	24	3,359	6	607	2,378	647	134	781	13
CLARION	11	191	0	24	97	0	2	2	0
CLEARFIELD	15	591	3	89	274	0	4	4	9
CLINTON	14	285	1	42	168	0	2	2	0
COLUMBIA	27	461	1	190	210	0	7	7	2
CRAWFORD	37	626	3	178	321	0	9	9	1
CUMBERLAND	63	2,192	1	353	1,070	173	67	240	4
DAUPHIN	27	2,739	30	219	879	605	329	934	1
DELAWARE	54	3,679	3	855	2,448	1,147	411	1,558	5
ELK	7	180	0	22	81	53	6	59	0
ERIE	157	1,758	5	468	787	62	37	99	7

County	Counter	PennDOT	PennDOT	oT Mail	Online	Registra	tion Driv	/e	Other Means
·····,		Initial	СОА			Paper	ΑΡΙ	Total	Means
FAYETTE	72	561	11	173	338	66	22	88	3
FOREST	5	50	1	15	8	0	0	0	0
FRANKLIN	37	2,020	2	101	522	13	19	32	0
FULTON	7	134	0	18	67	0	3	3	3
GREENE	41	240	4	38	102	0	5	5	0
HUNTINGDON	3	226	2	83	130	0	2	2	0
INDIANA	41	667	1	138	321	0	9	9	0
JEFFERSON	89	346	1	60	108	0	4	4	0
JUNIATA	8	117	0	30	86	0	4	4	1
LACKAWANNA	25	1,797	2	245	832	21	26	47	5
LANCASTER	10	4,883	21	843	1,757	152	288	440	0
LAWRENCE	8	759	2	179	318	0	11	11	1
LEBANON	2	1,251	4	292	488	0	26	26	2
LEHIGH	43	3,439	4	296	1,278	358	408	766	8
LUZERNE	19	3,257	5	373	1,434	4	46	50	1
LYCOMING	40	703	5	79	284	3	12	15	7
McKEAN	9	404	0	18	147	0	6	6	2
MERCER	29	664	4	88	236	153	10	163	11
MIFFLIN	33	280	0	48	167	0	5	5	0
MONROE	73	2,636	1	124	585	166	33	199	2
MONTGOMERY	18	5,221	6	710	4,170	206	223	429	59
MONTOUR	16	201	3	39	74	0	2	2	0
NORTHAMPTON	228	3,539	3	305	1,400	303	85	388	1
NORTHUMBERLAND	30	575	2	77	340	0	8	8	2
PERRY	13	251	2	73	170	4	6	10	0
PHILADELPHIA	73	11,937	26	1,039	5,378	5,134	4,518	9,652	10
РІКЕ	54	1,466	0	89	269	14	8	22	3
POTTER	5	125	1	17	64	0	1	1	12

County	Counter	PennDOT	PennDOT	Mail	Online	Registrat	tion Driv	/e	Other
		Initial	СОА			Paper	ΑΡΙ	Total	Means
SCHUYLKILL	52	794	2	124	477	25	14	39	1
SNYDER	24	182	2	40	103	33	4	37	0
SOMERSET	23	550	8	125	271	1	8	9	0
SULLIVAN	2	53	0	15	11	0	0	0	0
SUSQUEHANNA	0	439	1	90	173	0	4	4	0
TIOGA	24	443	3	69	173	0	2	2	1
UNION	52	329	1	48	207	0	7	7	1
VENANGO	14	466	1	84	167	3	3	6	0
WARREN	40	391	1	52	105	0	5	5	0
WASHINGTON	80	1,701	34	210	869	0	30	30	0
WAYNE	15	763	0	32	161	19	3	22	0
WESTMORELAND	15	2,369	31	395	1,211	54	102	156	2
WYOMING	17	186	1	18	96	0	3	3	0
YORK	79	5,367	16	420	1,975	243	216	459	19
PENNSYLVANIA	2,456	105,362	467	13,769	50,444	12,110	9,856	21,966	348

Appendix C4 NEW VOTER REGISTRATION APPLICATIONS BY NVRA AGENCIES

County	ASRC	WIC	DA and County MH/ID Offices	CAO	соос	C&Y	нс	SSHE	ΑΑΑ	Para- transit	PennDOT Mailed Applications	OCDEL
ADAMS	0	4	0	48	0	0	0	0	0	0	4	0
ALLEGHENY	0	9	2	568	7	0	0	1	3	3	34	1
ARMSTRONG	0	0	0	10	0	0	0	0	0	0	2	0
BEAVER	0	0	5	63	0	0	0	0	0	0	7	0
BEDFORD	0	0	0	14	0	0	0	0	2	0	1	0
BERKS	0	1	4	279	0	0	0	2	0	1	21	0
BLAIR	0	8	3	44	0	0	0	0	0	0	7	0
BRADFORD	0	1	0	31	4	0	0	0	1	0	1	0
BUCKS	0	1	1	246	0	0	1	0	0	3	30	0
BUTLER	0	0	0	47	0	0	0	0	0	0	10	0
CAMBRIA	0	1	0	108	0	0	1	0	0	2	4	0
CAMERON	0	0	0	12	0	0	0	0	0	0	0	0
CARBON	0	0	0	38	1	0	0	0	1	1	7	0
CENTRE	0	1	0	50	11	0	2	0	1	1	4	0
CHESTER	0	4	0	133	0	0	2	2	1	0	25	0
CLARION	0	0	1	20	6	0	0	0	0	0	1	0
CLEARFIELD	0	0	0	17	0	0	0	0	0	0	3	0
CLINTON	0	1	0	14	1	0	0	0	0	0	4	0
COLUMBIA	0	4	1	49	2	0	0	0	0	0	4	0
CRAWFORD	0	0	3	15	0	0	0	0	0	0	2	3
CUMBERLAND	0	4	2	115	0	0	0	0	0	0	6	0
DAUPHIN	0	8	4	198	2	0	0	0	0	0	15	0
DELAWARE	0	5	0	124	2	0	0	0	0	2	20	0

County	ASRC	wic	DA and County MH/ID Offices	CAO	соос	C&Y	НС	SSHE	ΑΑΑ	Para- transit	PennDOT Mailed Applications	OCDEL
ELK	0	1	1	27	1	0	0	0	0	0	0	0
ERIE	0	1	8	64	28	0	1	0	0	0	4	0
FAYETTE	0	2	0	76	1	0	0	0	1	0	4	0
FOREST	0	0	1	3	0	0	0	0	0	0	0	0
FRANKLIN	0	2	0	76	1	0	0	0	0	0	9	0
FULTON	0	0	0	10	0	0	0	0	0	0	0	0
GREENE	0	1	1	5	0	0	0	0	0	0	0	0
HUNTINGDON	0	0	0	4	0	0	0	0	0	0	3	0
INDIANA	0	0	0	30	4	0	0	0	0	0	3	0
JEFFERSON	0	0	0	16	0	0	0	0	0	0	2	0
JUNIATA	0	1	0	18	0	0	0	0	0	1	1	0
LACKAWANNA	0	1	0	203	0	0	0	2	0	0	8	0
LANCASTER	0	8	1	230	2	0	0	0	2	0	15	0
LAWRENCE	0	1	0	20	0	0	0	0	1	0	2	0
LEBANON	0	1	1	42	0	0	0	0	0	2	5	0
LEHIGH	0	1	2	210	1	0	1	0	0	1	23	0
LUZERNE	0	0	6	175	2	0	0	0	0	0	10	0
LYCOMING	0	1	0	74	0	0	1	0	0	1	1	0
McKEAN	0	0	0	54	0	0	0	0	0	0	0	0
MERCER	0	0	0	74	0	0	0	0	1	0	1	0
MIFFLIN	0	1	1	28	1	0	0	0	0	0	0	0
MONROE	0	0	0	99	0	0	0	0	0	0	12	0
MONTGOMERY	0	3	3	258	1	0	0	0	1	0	28	2
MONTOUR	0	0	0	6	0	0	0	0	0	0	2	0
NORTHAMPTON	0	0	2	119	0	0	0	0	0	2	18	0
NORTHUMBERLAND	0	1	0	74	0	1	0	0	0	0	3	0
PERRY	0	3	0	19	0	0	0	0	0	0	1	0
PHILADELPHIA	0	19	5	1,143	3	0	0	0	0	2	26	0

County	ASRC	WIC	DA and County MH/ID Offices	CAO	соос	C&Y	нс	SSHE	ΑΑΑ	Para- transit	PennDOT Mailed Applications	OCDEL
PIKE	0	0	2	41	0	0	0	0	0	0	3	0
POTTER	0	0	0	9	0	0	0	0	0	1	1	0
SCHUYLKILL	0	2	10	117	1	0	0	0	2	0	7	0
SNYDER	0	0	0	28	3	0	0	0	0	0	2	0
SOMERSET	0	0	1	62	0	0	0	0	0	0	5	0
SULLIVAN	0	0	0	4	5	0	0	0	0	0	0	0
SUSQUEHANNA	0	1	0	11	0	0	0	0	0	0	2	0
TIOGA	0	0	0	26	1	0	0	0	0	0	1	0
UNION	0	0	0	17	0	0	0	0	0	0	5	0
VENANGO	0	0	0	26	1	1	0	0	0	0	2	0
WARREN	0	1	0	4	0	0	0	0	0	0	3	0
WASHINGTON	0	0	1	30	0	0	0	0	0	0	8	0
WAYNE	0	0	0	28	1	0	0	0	3	0	5	0
WESTMORELAND	0	1	0	138	0	0	0	0	0	1	13	0
WYOMING	0	0	0	11	3	0	0	0	1	0	0	0
YORK	0	10	3	291	0	0	1	0	0	0	22	0
PENNSYLVANIA	0	115	75	6,243	96	2	10	7	21	24	472	6

Appendix C5 CHANGE APPLICATIONS BY NON-AGENCY SOURCES

						l	Reg. Drive	}	
County	Counter	PennDOT Initial	PennDOT COA Total	Mail	Online Total	Paper	Web API	Total	Other Means
ADAMS	17	1,539	2	70	368	0	11	11	1
ALLEGHENY	90	11,023	171	980	5,845	1,593	1,955	3,548	106
ARMSTRONG	129	561	1	0	237	0	3	3	0
BEAVER	40	1,113	3	180	554	28	33	61	2
BEDFORD	21	432	5	77	140	0	1	1	0
BERKS	114	2,893	5	510	1,648	112	435	547	10
BLAIR	8	912	1	152	498	0	9	9	0
BRADFORD	54	564	1	74	193	0	4	4	7
BUCKS	47	4,309	2	684	3,079	208	139	347	9
BUTLER	10	1,419	6	227	695	0	29	29	0
CAMBRIA	9	1,063	1	115	462	6	11	17	3
CAMERON	10	35	0	4	12	0	0	0	8
CARBON	0	576	0	104	241	0	6	6	0
CENTRE	3	1,080	2	233	687	501	21	522	3
CHESTER	24	3,359	6	607	2,378	647	134	781	13
CLARION	11	191	0	24	97	0	2	2	0
CLEARFIELD	15	591	3	89	274	0	4	4	9
CLINTON	14	285	1	42	168	0	2	2	0
COLUMBIA	27	461	1	190	210	0	7	7	2
CRAWFORD	37	626	3	178	321	0	9	9	1
CUMBERLAND	63	2,192	1	353	1,070	173	67	240	4
DAUPHIN	27	2,739	30	219	879	605	329	934	1

							Reg. Drive		
County	Counter	PennDOT Initial	PennDOT COA Total	Mail	Online Total	Paper	Web API	Total	Other Means
DELAWARE	54	3,679	3	855	2,448	1,147	411	1,558	5
ELK	7	180	0	22	81	53	6	59	0
ERIE	157	1,758	5	468	787	62	37	99	7
FAYETTE	72	561	11	173	338	66	22	88	3
FOREST	5	50	1	15	8	0	0	0	0
FRANKLIN	37	2,020	2	101	522	13	19	32	0
FULTON	7	134	0	18	67	0	3	3	3
GREENE	41	240	4	38	102	0	5	5	0
HUNTINGDON	3	226	2	83	130	0	2	2	0
INDIANA	41	667	1	138	321	0	9	9	0
JEFFERSON	89	346	1	60	108	0	4	4	0
JUNIATA	8	117	0	30	86	0	4	4	1
LACKAWANNA	25	1,797	2	245	832	21	26	47	5
LANCASTER	10	4,883	21	843	1,757	152	288	440	0
LAWRENCE	8	759	2	179	318	0	11	11	1
LEBANON	2	1,251	4	292	488	0	26	26	2
LEHIGH	43	3,439	4	296	1,278	358	408	766	8
LUZERNE	19	3,257	5	373	1,434	4	46	50	1
LYCOMING	40	703	5	79	284	3	12	15	7
McKEAN	9	404	0	18	147	0	6	6	2
MERCER	29	664	4	88	236	153	10	163	11
MIFFLIN	33	280	0	48	167	0	5	5	0
MONROE	73	2,636	1	124	585	166	33	199	2
MONTGOMERY	18	5,221	6	710	4,170	206	223	429	59
MONTOUR	16	201	3	39	74	0	2	2	0

						Reg. Drive			
County	Counter	PennDOT Initial	PennDOT COA Total	Mail	Online Total	Paper	Web API	Total	Other Means
NORTHAMPTON	228	3,539	3	305	1,400	303	85	388	1
NORTHUMBERLAND	30	575	2	77	340	0	8	8	2
PERRY	13	251	2	73	170	4	6	10	0
PHILADELPHIA	73	11,937	26	1,039	5,378	5,134	4,518	9,652	10
РІКЕ	54	1,466	0	89	269	14	8	22	3
POTTER	5	125	1	17	64	0	1	1	12
SCHUYLKILL	52	794	2	124	477	25	14	39	1
SNYDER	24	182	2	40	103	33	4	37	0
SOMERSET	23	550	8	125	271	1	8	9	0
SULLIVAN	2	53	0	15	11	0	0	0	0
SUSQUEHANNA	0	439	1	90	173	0	4	4	0
TIOGA	24	443	3	69	173	0	2	2	1
UNION	52	329	1	48	207	0	7	7	1
VENANGO	14	466	1	84	167	3	3	6	0
WARREN	40	391	1	52	105	0	5	5	0
WASHINGTON	80	1,701	34	210	869	0	30	30	0
WAYNE	15	763	0	32	161	19	3	22	0
WESTMORELAND	15	2,369	31	395	1,211	54	102	156	2
WYOMING	17	186	1	18	96	0	3	3	0
YORK	79	5,367	16	420	1,975	243	216	459	19
PENNSYLVANIA	2,456	105,362	467	13,769	50,444	12,110	9,856	21,966	348

Appendix C6 CHANGE APPLICATIONS BY AGENCY SOURCES

County	ASRC	wic	DA and County MH/ID Offices	CAO	соос	C&Y	нс	SSHE	ΑΑΑ	Para- transit	PennDOT Mailed Applications	OCDEL
ADAMS	0	4	0	63	0	0	0	0	1	0	5	0
ALLEGHENY	0	13	7	1,261	4	1	2	0	6	3	120	0
ARMSTRONG	0	0	0	3	0	0	0	0	0	0	1	0
BEAVER	0	0	3	112	8	0	0	0	0	0	10	0
BEDFORD	0	1	0	11	0	0	0	0	0	0	5	0
BERKS	0	2	9	478	2	0	0	0	0	2	50	0
BLAIR	0	4	1	81	0	0	1	0	0	1	7	0
BRADFORD	0	0	0	52	0	0	0	0	0	0	7	0
BUCKS	0	0	0	311	3	0	2	0	0	2	88	0
BUTLER	0	0	0	94	0	0	0	0	0	0	24	0
CAMBRIA	0	2	0	120	0	0	0	0	0	0	8	0
CAMERON	0	0	0	8	0	0	0	0	0	0	0	0
CARBON	0	0	0	44	0	0	0	0	1	0	7	0
CENTRE	0	2	0	73	16	0	2	0	0	3	17	0
CHESTER	0	2	1	181	0	0	3	0	0	0	41	1
CLARION	0	0	0	33	4	0	0	0	0	0	2	0
CLEARFIELD	0	0	0	14	0	0	0	0	0	0	5	0
CLINTON	0	2	0	10	1	0	0	0	0	0	3	0
COLUMBIA	0	2	0	99	2	0	0	0	1	0	8	0
CRAWFORD	0	0	1	28	0	0	0	0	0	0	11	2
CUMBERLAND	0	1	0	136	0	0	0	0	2	0	26	0
DAUPHIN	0	10	0	383	6	0	0	0	0	0	25	1
DELAWARE	0	1	0	205	6	0	0	0	1	2	62	0
ELK	0	0	0	20	0	0	0	0	0	0	0	0
ERIE	0	1	0	200	4	0	1	0	1	0	28	0

County	ASRC	wic	DA and County MH/ID Offices	CAO	соос	C&Y	нс	SSHE	ΑΑΑ	Para- transit	PennDOT Mailed Applications	OCDEL
FAYETTE	0	2	1	107	1	0	0	0	3	0	6	0
FOREST	0	0	0	4	0	0	0	0	0	0	1	0
FRANKLIN	0	5	0	83	0	0	0	0	0	0	15	0
FULTON	0	0	0	5	0	0	0	0	0	0	3	0
GREENE	0	1	0	2	0	0	0	0	0	0	3	0
HUNTINGDON	0	0	0	5	0	0	0	0	0	0	1	0
INDIANA	0	0	0	50	3	0	0	0	0	0	2	0
JEFFERSON	0	0	0	17	0	0	0	0	0	0	3	0
JUNIATA	0	1	0	10	0	0	0	0	0	0	0	0
LACKAWANNA	0	0	7	265	4	0	0	0	0	1	18	0
LANCASTER	0	2	0	420	0	0	5	0	3	0	39	0
LAWRENCE	0	0	0	37	0	0	0	0	1	0	9	0
LEBANON	0	5	0	66	0	0	0	0	0	0	10	0
LEHIGH	0	3	2	307	2	0	0	0	1	2	25	0
LUZERNE	0	1	0	233	1	0	0	0	2	0	25	0
LYCOMING	0	3	0	105	0	0	0	0	1	0	9	0
McKEAN	0	0	0	63	0	0	0	0	0	0	1	0
MERCER	0	0	0	129	0	0	0	0	0	0	10	0
MIFFLIN	0	3	0	29	1	0	0	0	0	0	3	0
MONROE	0	0	0	113	2	0	0	0	0	0	15	0
MONTGOMERY	0	2	2	388	0	0	4	0	3	1	95	0
MONTOUR	0	0	0	6	0	0	0	0	0	0	1	0
NORTHAMPTON	0	0	1	181	0	0	3	0	0	0	23	0
NORTHUMBERLAND	0	0	0	130	1	0	0	0	0	0	11	0
PERRY	0	0	0	26	0	0	0	0	0	0	3	0
PHILADELPHIA	0	77	10	3,753	7	0	0	0	0	10	134	1
PIKE	0	0	0	67	0	0	0	0	0	0	5	0
POTTER	0	0	0	12	0	0	0	0	0	0	1	0

County	ASRC	wic	DA and County MH/ID Offices	CAO	cooc	C&Y	нс	SSHE	AAA	Para- transit	PennDOT Mailed Applications	OCDEL
SCHUYLKILL	0	3	0	196	2	1	0	0	0	1	10	0
SNYDER	0	0	1	28	1	0	0	0	0	0	3	0
SOMERSET	0	0	2	75	0	0	0	0	1	0	3	0
SULLIVAN	0	0	0	4	9	0	0	0	0	0	0	0
SUSQUEHANNA	0	0	0	18	4	0	0	0	0	0	2	0
TIOGA	0	0	0	30	3	0	0	0	0	0	1	0
UNION	0	0	0	3	0	0	0	0	0	0	2	0
VENANGO	0	0	0	34	0	0	0	0	1	0	21	0
WARREN	0	0	0	6	0	0	0	0	0	0	1	0
WASHINGTON	0	1	0	57	3	0	0	0	0	0	22	0
WAYNE	0	0	1	37	4	0	0	0	3	0	5	0
WESTMORELAND	0	1	1	385	0	0	0	0	0	0	33	0
WYOMING	0	0	0	26	1	0	0	0	0	0	0	0
YORK	0	3	0	417	0	0	0	0	0	1	56	1
PENNSYLVANIA	0	160	50	11,949	105	2	23	0	32	29	1,190	6

Appendix D

This contains a summary of data relative to list maintenance activities in the counties between January 1, 2023, and December 31, 2023.

Appendix D1 through D7 summarizes total voter list maintenance notifications sent and voter responses received through December 31, 2023.

- 1. Five-Year Notice Summary
- 2. National Change of Address Notice Summary
- 3. Duplicate Notice Summary
- 4. In-State Moves Notice Summary
- 5. Out-of-State Moves Notice Summary
- 6. Address Verification Notice Summary
- 7. PennDOT Change of Address Processing Summary
- 8. Active Cancellations
- 9. Inactive Cancellations

Appendix D1 Five-Year Notice Mailings

County	Notices Mailed	Non Response	Return Confirmation	Returned Undeliverable	Voter Moved In County	Voter Moved Out Of County
ADAMS	181	0	8	33	0	4
ALLEGHENY	7,578	1	209	1,412	12	35
ARMSTRONG	350	11	16	0	0	0
BEAVER	518	0	60	71	1	3
BEDFORD	141	0	13	19	1	0
BERKS	5,415	0	435	825	10	57
BLAIR	2,384	1,758	116	479	7	17
BRADFORD	334	0	45	42	5	2
BUCKS	6,072	0	276	1,204	16	52
BUTLER	560	387	75	88	0	10
CAMBRIA	608	0	38	99	1	5
CAMERON	9	0	1	2	0	0
CARBON	471	0	26	93	0	0
CENTRE	3,441	604	26	440	2	11
CHESTER	1,262	4	82	185	2	10
CLARION	180	138	15	26	1	0
CLEARFIELD	1,276	0	58	200	0	4
CLINTON	168	0	14	35	1	2
COLUMBIA	192	39	8	29	0	0
CRAWFORD	281	0	26	37	0	3
CUMBERLAND	1,492	0	90	173	1	2
DAUPHIN	971	767	32	210	0	2
DELAWARE	3,032	0	122	552	7	25
ELK	110	0	20	13	0	1

County	Notices Mailed	Non Response	Return Confirmation	Returned Undeliverable	Voter Moved In County	Voter Moved Out Of County
ERIE	1,390	1,115	37	162	1	8
FAYETTE	410	0	26	42	0	3
FOREST	40	0	1	1	0	0
FRANKLIN	894	642	93	141	3	14
FULTON	432	14	1	1	0	0
GREENE	145	1	4	12	0	1
HUNTINGDON	385	0	4	1	5	2
INDIANA	99	0	10	22	2	1
JEFFERSON	92	67	9	16	0	0
JUNIATA	162	0	17	16	1	2
LACKAWANNA	1,303	0	2	277	2	8
LANCASTER	3,369	0	27	106	1	0
LAWRENCE	418	0	36	47	3	2
LEBANON	2,289	1	172	333	6	11
LEHIGH	1,417	1,322	64	6	1	4
LUZERNE	1,282	2	47	5	3	5
LYCOMING	482	366	25	74	1	0
McKEAN	404	0	40	62	2	5
MERCER	1,159	0	134	192	4	19
MIFFLIN	459	0	0	0	0	0
MONROE	285	241	14	28	1	0
MONTGOMERY	2,785	2,253	215	446	8	62
MONTOUR	1,645	1,185	26	51	0	1
NORTHAMPTON	1,056	821	98	160	2	7
NORTHUMBERLAND	324	0	10	77	- 0	2
PERRY	481	0	5	8	0	2
PHILADELPHIA	131,097	7	1,092	6,125	39	252

County	Notices Mailed	Non Response	Return Confirmation	Returned Undeliverable	Voter Moved In County	Voter Moved Out Of County
ΡΙΚΕ	853	767	53	13	1	15
POTTER	167	0	23	39	0	2
SCHUYLKILL	584	0	89	77	3	9
SNYDER	776	436	52	275	7	5
SOMERSET	319	224	32	59	0	4
SULLIVAN	15	0	2	8	0	0
SUSQUEHANNA	1,237	0	0	18	0	0
TIOGA	185	4	5	38	1	1
UNION	122	0	5	19	0	0
VENANGO	45	0	3	5	0	0
WARREN	124	1	4	32	0	0
WASHINGTON	928	5	44	132	2	1
WAYNE	322	0	30	74	0	4
WESTMORELAND	1,405	0	209	217	0	7
WYOMING	452	0	19	93	0	6
YORK	2,710	1	118	462	3	12
PENNSYLVANIA	201,574	13,184	4,708	16,239	169	722

Appendix D2 NCOA Mailings

County	Notices Mailed	Non Response	Return Confirmation	Returned Undeliverable	Voter Moved In County	Voter Moved Out Of County	Voter Moved Out Of State
ADAMS	981	720	5	55	52	30	119
ALLEGHENY	17,233	7	280	433	1,511	344	1,537
ARMSTRONG	446	378	3	2	20	10	27
BEAVER	1,696	1,249	29	36	170	30	180
BEDFORD	401	222	4	33	31	4	9
BERKS	3,850	3,209	37	108	197	51	247
BLAIR	1,902	1,716	39	44	45	10	48
BRADFORD	538	368	5	30	60	8	67
BUCKS	14,176	12,248	58	171	343	191	1,076
BUTLER	2,060	1,440	92	53	144	71	260
CAMBRIA	1,033	813	27	45	64	16	68
CAMERON	36	27	0	1	3	0	5
CARBON	572	483	1	9	35	8	36
CENTRE	1,557	1,144	25	10	106	26	242
CHESTER	6,411	2,944	34	144	259	80	475
CLARION	268	230	0	4	17	3	14
CLEARFIELD	614	0	7	35	57	11	25
CLINTON	273	224	10	11	17	3	8
COLUMBIA	545	544	0	0	0	0	0
CRAWFORD	1,632	964	1	521	74	20	51
CUMBERLAND	3,108	2,583	34	206	129	31	124
DAUPHIN	3,713	3,030	72	234	99	81	194
DELAWARE	6,375	5,281	189	286	110	64	432

County	Notices Mailed	Non Response	Return Confirmation	Returned Undeliverable	Voter Moved In County	Voter Moved Out Of County	Voter Moved Out Of State
ELK	235	173	5	1	46	2	8
ERIE	2,993	2,373	42	35	256	20	264
FAYETTE	889	693	29	24	72	17	52
FOREST	47	31	2	13	0	0	1
FRANKLIN	1,637	1,230	14	24	185	31	153
FULTON	254	121	5	4	0	2	6
GREENE	266	1	1	21	17	3	18
HUNTINGDON	288	288	0	0	0	0	0
INDIANA	465	0	3	6	34	6	38
JEFFERSON	441	131	34	64	5	11	14
JUNIATA	144	85	2	5	28	9	14
LACKAWANNA	4,432	2,309	61	97	117	6	54
LANCASTER	5,814	4,239	431	296	78	88	345
LAWRENCE	726	405	4	19	52	12	42
LEBANON	2,184	1,328	18	25	155	35	115
LEHIGH	8,056	5,517	40	944	152	52	159
LUZERNE	5,268	1	86	7	206	33	189
LYCOMING	1,044	868	5	40	65	15	50
McKEAN	365	297	9	7	24	0	28
MERCER	1,211	929	6	39	115	17	105
MIFFLIN	376	0	2	8	34	2	21
MONROE	1,796	1,535	7	30	46	9	162
MONTGOMERY	9,483	6,846	127	291	831	202	1,183
MONTOUR	193	29	0	144	0	0	0
NORTHAMPTON	3,515	2,491	39	162	273	87	463
NORTHUMBERLAND	873	743	5	32	47	24	21

County	Notices Mailed	Non Response	Return Confirmation	Returned Undeliverable	Voter Moved In County	Voter Moved Out Of County	Voter Moved Out Of State
PERRY	452	243	19	2	1	3	12
PHILADELPHIA	20,881	2	24	730	927	245	1,085
PIKE	728	720	4	0	1	0	3
POTTER	133	67	5	1	3	1	15
SCHUYLKILL	1,171	863	27	40	124	32	82
SNYDER	296	233	4	8	24	7	20
SOMERSET	618	413	10	13	86	23	73
SULLIVAN	65	29	3	1	2	2	5
SUSQUEHANNA	403	0	5	10	36	4	63
TIOGA	407	337	19	6	13	4	27
UNION	414	246	3	29	61	20	55
VENANGO	386	0	5	7	38	10	23
WARREN	274	0	10	13	8	1	0
WASHINGTON	1,889	1,354	27	55	170	43	236
WAYNE	498	0	14	7	42	5	66
WESTMORELAND	3,173	2,256	314	108	58	102	331
WYOMING	242	179	4	36	6	4	11
YORK	5,820	0	84	717	126	42	228
PENNSYLVANIA	160,265	79,429	2,510	6,592	8,107	2,323	11,084

Appendix D3 ERIC Duplicate Application Mailings

					Voter			
County	Notices Mailed	No Move	No Response	Not Deliverable	Confirmed Move	Voter Provided New Address		
ADAMS	1	0	0	1	0	0		
ALLEGHENY	837	17	0	32	0	0		
ARMSTRONG	42	0	0	1	3	0		
BEAVER	24	0	16	4	3	0		
BEDFORD	8	0	0	3	1	0		
BERKS	56	9	36	9	0	1		
BLAIR	1	0	0	0	0	0		
BRADFORD	5	0	0	0	0	0		
BUCKS	89	11	0	12	5	1		
BUTLER	59	3	21	13	3	0		
CAMBRIA	43	0	32	11	0	0		
CAMERON	0	0	0	0	0	0		
CARBON	21	0	0	3	0	0		
CENTRE	51	0	0	19	1	2		
CHESTER	72	4	0	12	0	0		
CLARION	7	0	4	2	0	1		
CLEARFIELD	8	0	0	1	1	0		
CLINTON	1	0	0	1	0	0		
COLUMBIA	18	0	0	3	2	0		
CRAWFORD	0	0	0	0	0	0		
CUMBERLAND	42	0	0	0	0	0		
DAUPHIN	108	5	75	24	2	2		

County	Notices Mailed	No Move	No Response	Not Deliverable	Voter Confirmed Move	Voter Provided New Address
DELAWARE	278	8	0	51	6	0
ELK	5	2	0	1	0	0
ERIE	35	0	0	14	0	0
FAYETTE	5	0	0	1	0	0
FOREST	2	0	0	0	0	0
FRANKLIN	19	2	0	3	0	0
FULTON	0	0	0	0	0	0
GREENE	8	1	1	2	0	0
HUNTINGDON	13	0	0	0	1	0
INDIANA	27	0	0	0	0	0
JEFFERSON	16	1	10	4	0	1
JUNIATA	2	1	0	0	0	1
LACKAWANNA	64	2	0	13	3	0
LANCASTER	87	3	56	21	6	0
LAWRENCE	24	4	0	2	1	1
LEBANON	134	19	0	10	2	4
LEHIGH	1	0	1	0	0	0
LUZERNE	157	15	0	0	3	7
LYCOMING	1	0	0	0	0	0
McKEAN	3	0	0	0	1	0
MERCER	10	0	6	3	1	0
MIFFLIN	32	4	0	2	0	0
MONROE	27	1	1	7	2	0
MONTGOMERY	121	4	57	32	2	5
MONTOUR	18	2	7	8	0	1

County	Notices Mailed	No Move	No Response	Not Deliverable	Voter Confirmed Move	Voter Provided New Address
NORTHAMPTON	144	7	60	13	4	1
NORTHUMBERLAND	109	8	0	36	3	1
PERRY	0	0	0	0	0	0
PHILADELPHIA	1,018	40	13	142	8	1
PIKE	5	1	0	0	0	0
POTTER	3	0	0	0	0	0
SCHUYLKILL	0	0	0	0	0	0
SNYDER	17	2	0	4	1	1
SOMERSET	8	0	0	0	1	0
SULLIVAN	1	0	0	0	0	0
SUSQUEHANNA	4	0	0	0	0	0
TIOGA	2	0	0	0	1	0
UNION	74	22	0	11	4	0
VENANGO	7	1	0	1	1	0
WARREN	41	3	0	2	0	0
WASHINGTON	49	3	0	12	3	1
WAYNE	6	1	0	2	0	1
WESTMORELAND	114	14	0	17	6	2
WYOMING	6	1	0	0	1	0
YORK	130	13	0	19	0	2
PENNSYLVANIA	4,320	234	396	584	82	37

Appendix D4 ERIC In-State Moves Mailing Summary

County	Notices Mailed	Non Response	Return Confirmation	Returned Undeliverable	Voter Moved In County	Voter Moved Out Of County	Voter Moved Out Of State
ADAMS	127	0	3	21	6	1	0
ALLEGHENY	4,575	1	32	1,076	61	13	2
ARMSTRONG	117	0	2	2	5	3	0
BEAVER	513	349	10	73	25	7	5
BEDFORD	157	0	1	27	4	2	0
BERKS	835	0	9	171	17	6	1
BLAIR	527	0	11	120	7	2	1
BRADFORD	81	0	0	24	4	0	2
BUCKS	1,940	0	45	343	59	30	1
BUTLER	397	0	14	124	19	9	2
CAMBRIA	231	0	16	37	6	2	0
CAMERON	13	0	1	5	0	0	0
CARBON	119	0	1	13	8	1	0
CENTRE	125	0	0	35	0	0	0
CHESTER	84	0	0	18	0	0	0
CLARION	66	0	0	23	5	3	0
CLEARFIELD	165	0	4	45	6	3	0
CLINTON	190	0	2	85	1	1	0
COLUMBIA	175	0	1	13	3	3	0
CRAWFORD	24	0	0	12	0	0	0
CUMBERLAND	432	0	8	120	10	5	0
DAUPHIN	1,007	685	10	299	7	5	1
DELAWARE	1,463	0	26	472	20	10	1
ELK	35	0	0	7	2	0	0
ERIE	661	2	14	206	24	1	1

County	Notices Mailed	Non Response	Return Confirmation	Returned Undeliverable	Voter Moved In County	Voter Moved Out Of County	Voter Moved Out Of State
FAYETTE	238	0	11	50	0	5	0
FOREST	5	0	0	1	0	0	0
FRANKLIN	257	199	9	19	21	5	1
FULTON	12	11	0	1	0	0	0
GREENE	62	0	0	15	4	0	0
HUNTINGDON	142	0	0	0	0	0	0
INDIANA	107	0	0	34	7	4	0
JEFFERSON	4	0	0	0	0	0	0
JUNIATA	38	0	2	15	4	1	0
LACKAWANNA	523	0	9	161	16	1	0
LANCASTER	1,974	0	16	302	43	7	2
LAWRENCE	218	0	3	61	10	4	0
LEBANON	357	0	1	80	5	5	0
LEHIGH	143	76	0	7	2	0	2
LUZERNE	648	1	10	1	14	0	1
LYCOMING	213	26	7	61	11	2	0
McKEAN	66	0	0	17	7	0	0
MERCER	197	0	8	56	5	5	0
MIFFLIN	60	0	0	5	0	0	0
MONROE	283	0	7	44	8	4	1
MONTGOMERY	1,330	795	60	399	52	20	1
MONTOUR	29	1	0	9	0	0	0
NORTHAMPTON	598	0	11	170	18	14	0
NORTHUMBERLAND	314	0	1	110	5	14	0
PERRY	71	0	5	4	0	2	0
PHILADELPHIA	6,021	0	9	48	1	1	0
PIKE	83	0	5	25	2	2	1
POTTER	22	0	0	7	1	1	0

County	Notices Mailed	Non Response	Return Confirmation	Returned Undeliverable	Voter Moved In County	Voter Moved Out Of County	Voter Moved Out Of State
SCHUYLKILL	271	0	2	94	13	6	0
SNYDER	57	0	1	16	1	0	0
SOMERSET	15	0	0	0	0	0	0
SULLIVAN	4	0	1	1	0	0	0
SUSQUEHANNA	70	0	2	11	0	0	0
TIOGA	78	1	2	22	3	2	0
UNION	143	0	0	39	3	4	0
VENANGO	219	5	2	64	6	1	0
WARREN	74	0	0	27	1	0	0
WASHINGTON	362	0	10	122	15	15	2
WAYNE	80	0	0	4	0	0	0
WESTMORELAND	554	0	20	175	27	19	0
WYOMING	44	29	1	9	1	1	0
YORK	952	0	11	316	9	5	2
PENNSYLVANIA	30,997	2,181	436	5,973	614	257	30

Appendix D5 ERIC Out-of-State Moves Mailing Summary

County	Notices Mailed	Non Response	Return Confirmation	Returned Undeliverable	Voter Moved In County	Voter Moved Out Of County	Voter Moved Out Of State
ADAMS	433	259	1	130	0	0	41
ALLEGHENY	6,925	0	18	2,244	2	0	417
ARMSTRONG	94	0	0	1	0	0	8
BEAVER	1,077	695	2	175	0	0	204
BEDFORD	169	0	2	64	1	0	15
BERKS	1,102	0	4	236	0	1	118
BLAIR	449	98	1	102	0	0	17
BRADFORD	110	0	0	0	0	0	0
BUCKS	4,584	0	14	454	2	0	485
BUTLER	745	371	7	275	0	1	91
CAMBRIA	330	165	1	138	0	0	26
CAMERON	8	0	0	2	0	0	1
CARBON	161	0	1	46	0	1	14
CENTRE	1,467	0	0	0	0	0	0
CHESTER	0	0	0	0	0	0	0
CLARION	82	46	0	26	0	0	10
CLEARFIELD	131	131	0	0	0	0	0
CLINTON	81	35	0	33	0	0	13
COLUMBIA	151	144	0	2	0	0	5
CRAWFORD	159	0	0	0	0	0	0
CUMBERLAND	1,148	0	2	422	0	0	68
DAUPHIN	1,132	606	5	463	0	0	58
DELAWARE	2,696	1,588	8	952	0	0	145

County	Notices Mailed	Non Response	Return Confirmation	Returned Undeliverable	Voter Moved In County	Voter Moved Out Of County	Voter Moved Out Of State
ELK	45	0	0	19	0	0	4
ERIE	994	555	6	263	0	0	170
FAYETTE	276	0	2	115	0	0	30
FOREST	20	0	0	7	0	0	0
FRANKLIN	553	378	2	49	0	0	124
FULTON	75	63	1	1	0	1	9
GREENE	954	4	0	153	2	0	15
HUNTINGDON	127	0	0	0	0	0	1
INDIANA	138	0	1	41	1	0	30
JEFFERSON	0	0	0	0	0	0	0
JUNIATA	26	19	0	6	0	0	1
LACKAWANNA	636	0	3	281	0	0	31
LANCASTER	3,189	2,396	2	457	7	1	317
LAWRENCE	261	0	4	94	0	0	20
LEBANON	401	229	1	100	0	1	70
LEHIGH	1,496	934	6	406	1	0	149
LUZERNE	921	1	0	2	0	1	117
LYCOMING	2	0	0	2	0	0	0
McKEAN	108	108	0	0	0	0	0
MERCER	494	260	5	170	0	3	56
MIFFLIN	0	0	0	0	0	0	0
MONROE	816	616	1	116	0	0	83
MONTGOMERY	3,304	1,665	27	1,148	1	0	463
MONTOUR	170	47	1	37	0	0	0
NORTHAMPTON	1,189	694	5	292	1	1	196
NORTHUMBERLAND	384	0	0	116	0	0	15

County	Notices Mailed	Non Response	Return Confirmation	Returned Undeliverable	Voter Moved In County	Voter Moved Out Of County	Voter Moved Out Of State
PERRY	0	0	0	0	0	0	0
PHILADELPHIA	0	0	0	0	0	0	0
PIKE	0	0	0	0	0	0	0
POTTER	44	0	0	12	0	0	6
SCHUYLKILL	233	125	3	72	0	1	32
SNYDER	84	0	0	37	0	1	14
SOMERSET	0	0	0	0	0	0	0
SULLIVAN	11	0	0	6	0	0	2
SUSQUEHANNA	119	0	0	0	0	0	0
TIOGA	184	4	0	41	0	0	23
UNION	191	0	1	155	0	0	5
VENANGO	115	0	2	24	0	0	21
WARREN	162	0	0	58	0	0	7
WASHINGTON	696	303	4	297	0	0	92
WAYNE	0	0	0	0	0	0	0
WESTMORELAND	930	426	2	349	0	0	151
WYOMING	67	0	1	28	3	0	4
YORK	1,942	0	2	822	0	0	80
PENNSYLVANIA	44,591	12,965	148	11,541	21	13	4,074

Appendix D6 Address Verification Notice Summary

County	Notices Mailed	Non Response	Return Confirmation	Returned Undeliverable	Voter Moved In County	Voter Moved Out Of County	Voter Moved Out Of State
ADAMS	818	0	6	39	21	4	26
ALLEGHENY	18,792	2	197	2,712	338	66	211
ARMSTRONG	798	0	2	2	14	3	11
BEAVER	3,364	363	56	248	93	33	107
BEDFORD	805	0	8	156	24	8	3
BERKS	4,020	0	33	392	79	22	83
BLAIR	1,143	0	25	458	11	2	2
BRADFORD	864	0	28	269	23	2	42
BUCKS	8,005	7	142	911	367	104	337
BUTLER	5,607	0	116	1936	158	69	265
CAMBRIA	1,296	0	37	232	40	3	24
CAMERON	37	0	1	7	0	0	0
CARBON	608	0	1	16	8	1	0
CENTRE	6,016	0	24	639	3	6	3
CHESTER	6,046	1	51	940	93	43	241
CLARION	307	0	3	29	10	6	4
CLEARFIELD	845	0	20	211	24	5	11
CLINTON	476	0	4	131	11	4	6
COLUMBIA	787	0	12	60	32	16	23
CRAWFORD	1,458	0	14	478	40	6	27
CUMBERLAND	4,069	0	69	946	79	28	98
DAUPHIN	5,665	4,569	82	1,410	49	45	190
DELAWARE	13,257	0	190	3,936	234	69	241

County	Notices Mailed	Non Response	Return Confirmation	Returned Undeliverable	Voter Moved In County	Voter Moved Out Of County	Voter Moved Out Of State
ELK	285	0	6	87	10	1	5
ERIE	3,438	10	53	575	208	15	109
FAYETTE	1,882	0	19	181	0	5	0
FOREST	54	0	0	17	0	0	2
FRANKLIN	1,549	1,177	17	94	67	12	83
FULTON	139	15	3	9	0	0	0
GREENE	161	0	2	76	5	0	1
HUNTINGDON	412	0	0	0	0	0	1
INDIANA	456	0	3	39	16	4	13
JEFFERSON	218	0	3	25	3	0	0
JUNIATA	158	0	5	32	15	3	2
LACKAWANNA	2,675	0	9	169	16	1	0
LANCASTER	9,132	1	123	1,548	374	58	220
LAWRENCE	1,281	0	9	203	34	8	34
LEBANON	1,631	0	8	225	31	26	42
LEHIGH	5,864	3,857	27	236	143	55	217
LUZERNE	2,994	1	12	2	17	0	1
LYCOMING	1,838	706	45	347	93	17	71
McKEAN	389	0	1	32	12	2	14
MERCER	1,410	9	46	340	49	13	36
MIFFLIN	2,028	0	8	74	19	1	7
MONROE	1,701	0	13	64	27	12	77
MONTGOMERY	8,805	7,022	183	2,596	316	140	400
MONTOUR	174	10	0	82	0	0	60
NORTHAMPTON	3,468	0	73	789	96	41	111
NORTHUMBERLAND	1,119	1	10	307	22	31	6

County	Notices Mailed	Non Response	Return Confirmation	Returned Undeliverable	Voter Moved In County	Voter Moved Out Of County	Voter Moved Out Of State
PERRY	362	0	13	37	0	9	3
PHILADELPHIA	25,008	0	153	553	24	5	6
PIKE	1,592	0	7	38	3	2	120
POTTER	153	0	0	24	8	1	3
SCHUYLKILL	1,640	0	17	472	56	22	49
SNYDER	309	0	3	35	16	3	4
SOMERSET	454	0	0	0	0	0	0
SULLIVAN	41	0	1	4	1	1	2
SUSQUEHANNA	641	0	28	147	3	0	2
TIOGA	757	6	11	57	25	4	15
UNION	762	0	1	518	6	4	2
VENANGO	696	298	11	177	7	2	0
WARREN	458	0	5	128	4	0	8
WASHINGTON	3,341	11	114	1,047	117	51	93
WAYNE	825	1	11	66	3	0	70
WESTMORELAND	2,892	0	66	647	45	40	41
WYOMING	415	140	4	39	8	5	5
YORK	9,212	1	89	3,067	69	20	157
PENNSYLVANIA	187,902	18,208	2,333	31,363	3,719	1,159	4,047

Appendix D7 PennDOT COA Summary

County	In County Changes	Out Of County Changes	Out Of State Changes	Total
ADAMS	1788	1045	1	2834
ALLEGHENY	47273	9228	33	56534
ARMSTRONG	1108	634	0	1742
BEAVER	3742	1444	3	5189
BEDFORD	1249	374	0	1623
BERKS	11588	3834	16	15438
BLAIR	3214	866	2	4082
BRADFORD	1511	281	2	1794
BUCKS	13497	6545	15	20057
BUTLER	4684	2110	2	6798
CAMBRIA	2598	1124	0	3722
CAMERON	107	55	0	162
CARBON	1085	917	3	2005
CENTRE	3035	1330	6	4371
CHESTER	9934	5423	10	15367
CLARION	707	393	3	1103
CLEARFIELD	1624	704	1	2329
CLINTON	919	427	1	1347
COLUMBIA	1469	736	1	2206
CRAWFORD	2176	624	0	2800
CUMBERLAND	5660	3387	4	9051
DAUPHIN	9473	4225	11	13709
DELAWARE	11533	6322	10	17865
ELK	639	188	1	828

County	In County Changes	Out Of County Changes	Out Of State Changes	Total
county	changes	chunges	out of state changes	10101
ERIE	9942	1107	4	11053
FAYETTE	2147	736	2	2885
FOREST	57	77	0	134
FRANKLIN	3349	1018	9	4376
FULTON	227	124	0	351
GREENE	624	217	0	841
HUNTINGDON	773	318	2	1093
INDIANA	1837	737	1	2575
JEFFERSON	761	466	0	1227
JUNIATA	365	231	1	597
LACKAWANNA	5146	1715	6	6867
LANCASTER	15642	4250	11	19903
LAWRENCE	2055	667	2	2724
LEBANON	3648	1357	1	5006
LEHIGH	8885	4627	10	13522
LUZERNE	10007	2521	11	12539
LYCOMING	3039	884	2	3925
McKEAN	960	238	0	1198
MERCER	2707	735	2	3444
MIFFLIN	1072	328	1	1401
MONROE	3287	1892	8	5187
MONTGOMERY	17552	10315	14	27881
MONTOUR	276	336	0	612
NORTHAMPTON	6715	3704	5	10424
NORTHUMBERLAND	1983	1118	1	3102
PERRY	729	660	0	1389
PHILADELPHIA	59553	14192	45	73790

	In County	Out Of County		
County	Changes	Changes	Out Of State Changes	Total
ΡΙΚΕ	1009	540	1	1550
POTTER	287	184	1	472
SCHUYLKILL	2950	1372	7	4329
SNYDER	592	368	0	960
SOMERSET	1585	575	0	2160
SULLIVAN	119	71	0	190
SUSQUEHANNA	759	323	0	1082
TIOGA	958	242	1	1201
UNION	594	430	1	1025
VENANGO	1361	485	1	1847
WARREN	1160	264	0	1424
WASHINGTON	5122	1966	3	7091
WAYNE	835	519	1	1355
WESTMORELAND	9004	3204	6	12214
WYOMING	468	376	4	848
YORK	15498	4232	23	19753
PENNSYLVANIA	346252	121937	312	468503

Appendix D8 Active Cancellation Summary by County

County	Canvass	Duplicate	Not Qualified	Other Move Confirmed	PennDOT Move Confirmed	Voter Removal Program	Voter's Death	Voter's Request
ADAMS	0	0	0	453	933	33	764	39
ALLEGHENY	0	33	11	3,511	8,657	286	11,051	658
ARMSTRONG	0	1	0	188	613	12	539	2
BEAVER	0	0	1	452	1,304	31	1,456	27
BEDFORD	0	0	1	121	330	6	400	4
BERKS	0	0	2	1,111	3,326	51	2,815	88
BLAIR	0	0	0	347	802	17	1,035	20
BRADFORD	0	0	0	104	249	7	459	12
BUCKS	0	0	3	2,244	5,920	242	5,211	234
BUTLER	1	0	0	897	1,877	81	1,474	75
CAMBRIA	0	0	1	270	965	16	1,174	31
CAMERON	0	0	0	20	46	0	45	0
CARBON	0	0	0	181	812	8	536	13
CENTRE	0	1	1	1,010	1,172	15	749	118
CHESTER	0	2	7	1,658	4,748	62	3,283	315
CLARION	0	2	0	98	330	4	319	6
CLEARFIELD	0	0	0	164	636	12	616	10
CLINTON	0	0	0	96	376	3	286	2
COLUMBIA	0	2	0	222	619	0	439	5
CRAWFORD	0	1	2	284	543	21	656	27
CUMBERLAND	0	13	1	899	2,915	30	1,711	91
DAUPHIN	0	2	6	942	3,724	68	1,676	60

County	Canvass	Duplicate	Not Qualified	Other Move Confirmed	PennDOT Move Confirmed	Voter Removal Program	Voter's Death	Voter's Request
DELAWARE	0	7	3	2,115	5,305	87	3,998	110
ELK	0	0	0	33	172	2	253	1
ERIE	0	0	2	606	987	18	2,065	89
FAYETTE	0	1	0	171	645	19	897	16
FOREST	0	0	0	14	68	1	61	8
FRANKLIN	0	1	0	321	907	28	1,107	40
FULTON	0	1	0	30	100	2	83	0
GREENE	0	0	1	80	196	4	223	5
HUNTINGDON	0	0	0	97	289	0	238	1
INDIANA	0	3	2	263	703	5	640	22
JEFFERSON	0	0	0	101	418	9	366	2
JUNIATA	0	0	0	56	213	9	185	2
LACKAWANNA	0	0	2	504	1,528	4	1,918	35
LANCASTER	0	0	2	2,614	3,852	11	3,525	133
LAWRENCE	0	3	0	310	606	20	755	7
LEBANON	0	0	0	436	1197	54	958	12
LEHIGH	0	0	4	1,047	3,987	48	2,141	214
LUZERNE	0	0	1	829	2,280	22	2,655	61
LYCOMING	0	1	0	245	762	22	888	87
McKEAN	0	0	0	79	211	1	306	7
MERCER	0	0	0	298	659	20	942	46
MIFFLIN	0	0	0	113	301	4	330	10
MONROE	0	0	0	700	1,589	9	1004	32
MONTGOMERY	1	3	4	3,745	9,171	300	5,685	323
MONTOUR	0	1	0	85	302	4	148	2

County	Canvass	Duplicate	Not Qualified	Other Move Confirmed	PennDOT Move Confirmed	Voter Removal Program	Voter's Death	Voter's Request
NORTHAMPTON	0	32	17	1,157	3,251	65	2,064	179
NORTHUMBERLAND	0	1	0	287	899	24	626	9
PERRY	0	0	0	140	586	6	346	6
PHILADELPHIA	11	354	44	6,938	12,485	384	9,985	540
PIKE	0	0	0	189	470	0	392	24
POTTER	0	0	0	57	174	4	174	2
SCHUYLKILL	0	0	2	282	1,183	26	1,179	27
SNYDER	0	0	0	106	352	12	247	9
SOMERSET	0	0	2	220	485	17	605	20
SULLIVAN	0	0	0	24	63	2	59	2
SUSQUEHANNA	0	0	0	190	296	3	356	15
TIOGA	0	2	0	103	211	3	359	9
UNION	0	0	0	155	392	16	255	15
VENANGO	0	0	0	91	444	13	433	10
WARREN	0	0	0	78	202	2	334	7
WASHINGTON	0	1	0	669	1708	66	1,685	18
WAYNE	0	0	1	198	434	4	455	25
WESTMORELAND	0	0	3	1,182	2837	88	2,962	69
WYOMING	0	0	0	80	352	4	234	0
YORK	0	0	7	1,006	3,651	33	2,778	151
PENNSYLVANIA	13	468	133	43,316	107,820	2,480	93,593	4,239

Appendix D9 Inactive Cancellation Summary by County

							Voter Rem	oval Progr	am		
County	Canvass	Duplicate Reg.	Not Qualified	Other Move Confirm	PennDO T Move Confirm	Five Year	Inactive for 2 Federal	Other Mailings	Voter Removal Program Total	Voter Death	Voter Request
ADAMS	0	0	0	129	145	0	0	43	43	76	18
ALLEGHENY	0	17	0	1,306	871	0	43,181	121	43,302	782	71
ARMSTRONG	0	0	0	28	23	0	0	2	2	27	1
BEAVER	0	0	0	413	141	0	0	51	51	141	2
BEDFORD	0	0	0	69	49	0	741	8	749	60	3
BERKS	0	0	0	461	503	0	14	79	93	362	18
BLAIR	0	0	0	71	69	0	1,869	16	1,885	55	1
BRADFORD	0	0	0	79	30	0	0	5	5	45	5
BUCKS	0	0	1	1,190	603	0	12,767	174	12,941	305	23
BUTLER	1	0	0	464	213	0	0	77	77	115	13
CAMBRIA	0	0	1	115	155	0	0	10	10	77	13
CAMERON	0	0	0	4	8	0	0	0	0	3	0
CARBON	0	0	0	67	101	0	0	4	4	35	2
CENTRE	0	0	0	254	166	0	0	28	28	54	10
CHESTER	0	2	1	669	692	0	9,563	89	9,652	244	52
CLARION	0	0	0	40	56	0	0	8	8	31	1
CLEARFIELD	0	0	0	37	67	0	0	11	11	45	3
CLINTON	0	0	0	42	56	0	444	6	450	30	1
COLUMBIA	0	4	0	99	119	1	796	19	816	68	6
CRAWFORD	0	0	0	61	77	0	2,896	14	2,910	62	8
CUMBERLAND	0	12	0	443	509	0	0	43	43	201	15

							Voter Rem	oval Progr	am		
County	Canvass	Duplicate Reg.	Not Qualified	Other Move Confirm	PennDO T Move Confirm	Five Year	Inactive for 2 Federal	Other Mailings	Voter Removal Program Total	Voter Death	Voter Request
DAUPHIN	0	0	0	485	564	0	0	49	49	159	8
DELAWARE	0	3	0	910	877	0	12,934	108	13,042	346	23
ELK	0	0	0	18	18	0	0	2	2	16	0
ERIE	0	0	0	385	125	0	0	21	21	201	12
FAYETTE	0	0	0	77	101	0	0	6	6	72	7
FOREST	0	0	0	8	10	0	173	1	174	3	0
FRANKLIN	0	0	0	269	118	0	0	30	30	69	3
FULTON	0	0	0	29	24	0	0	1	1	6	0
GREENE	0	0	0	39	21	0	0	4	4	18	0
HUNTINGDON	0	0	0	32	36	0	1,242	3	1,245	33	4
INDIANA	0	0	0	68	46	0	0	7	7	17	1
JEFFERSON	0	0	0	22	43	0	0	2	2	34	2
JUNIATA	0	0	0	19	18	0	0	6	6	18	0
LACKAWANNA	0	0	0	95	180	0	0	15	15	117	3
LANCASTER	0	0	2	1,235	456	0	1	123	124	302	10
LAWRENCE	0	1	0	131	51	0	1,280	9	1,289	73	2
LEBANON	0	0	0	212	170	0	1,658	50	1,708	124	7
LEHIGH	0	0	1	594	601	0	0	57	57	222	37
LUZERNE	0	0	0	268	216	0	0	21	21	178	11
LYCOMING	0	0	0	99	111	0	0	14	14	96	67
McKEAN	0	0	0	25	32	0	0	8	8	37	0
MERCER	0	0	0	156	81	0	1,887	34	1,921	82	5
MIFFLIN	0	0	0	28	30	0	1,441	2	1,443	20	0
MONROE	1	0	0	374	309	1	46	18	65	106	11
MONTGOMERY	8	1	19	1,557	1,169	0	0	236	236	442	37

							Voter Rem	oval Progr	am		
County	Canvass	Duplicate Reg.	Not Qualified	Other Move Confirm	PennDO T Move Confirm	Five Year	Inactive for 2 Federal	Other Mailings	Voter Removal Program Total	Voter Death	Voter Request
MONTOUR	0	0	0	80	39	0	491	2	493	13	0
NORTHAMPTON	0	16	5	646	445	0	1	88	89	180	46
NORTHUMBERLAND	0	0	0	143	222	0	0	37	37	81	3
PERRY	0	0	0	36	73	0	490	9	499	26	1
PHILADELPHIA	1	156	2	2,095	1,264	6,295	12,507	532	19,334	1,006	61
PIKE	0	0	0	183	72	0	739	18	757	48	10
POTTER	23	0	0	24	13	0	0	2	2	11	1
SCHUYLKILL	0	0	0	147	173	0	2,006	35	2,041	98	3
SNYDER	0	0	0	24	28	0	0	5	5	9	2
SOMERSET	0	0	0	46	85	0	1,094	11	1,105	73	1
SULLIVAN	0	0	0	13	9	0	0	6	6	10	1
SUSQUEHANNA	0	0	0	37	26	0	891	1	892	18	2
TIOGA	0	0	0	60	32	0	0	8	8	19	1
UNION	0	0	0	60	47	0	1,180	12	1,192	28	2
VENANGO	0	0	0	71	40	0	0	9	9	32	4
WARREN	0	0	0	50	54	0	0	2	2	44	2
WASHINGTON	0	0	0	310	239	0	0	38	38	188	2
WAYNE	0	0	0	93	77	0	0	5	5	19	4
WESTMORELAND	0	0	0	498	340	0	0	55	55	220	7
WYOMING	0	0	0	23	24	0	272	15	287	3	0
YORK	0	0	0	536	599	0	7,921	43	7,964	288	45
PENNSYLVANIA	34	212	32	18,351	13,961	6,297	120,525	2,568	129,390	8,023	714

Appendix E

This contains a summary of data received at PennDOT license centers.

This information is provided directly by the contracted vendor who processes the applications for the Department and PennDOT. These statistics relate to the number of individuals who applied to register to vote at a photo license center.

Appendix E1

Voter Registration Applications by Political Party Received at PennDOT Centers

County Name	Democratic	Republican	Other	Total	
ADAMS	573	1,424	643	2,640	
ALLEGHENY	9,663	6,084	5,932	21,679	
ARMSTRONG	208	666	205	1,079	
BEAVER	737	1,282	696	2,715	
BEDFORD	101	553	132	786	
BERKS	2,646	2,848	2,103	7,597	
BLAIR	383	961	434	1,778	
BRADFORD	177	682	256	1,115	
BUCKS	3,885	4,234	3,354	11,473	
BUTLER	826	1,881	930	3,637	
CAMBRIA	453	1,269	444	2,166	
CAMERON	13	38	14	65	
CARBON	254	578	307	1,139	
CENTRE	861	775	684	2,320	
CHESTER	3,639	3,243	2,932	9,814	
CLARION	77	276	116	469	
CLEARFIELD	200	751	276	1,235	
CLINTON	84	310	122	516	
COLUMBIA	205	488	254	947	
CRAWFORD	227	683	320	1,245	
CUMBERLAND	1,532	2,094	1,462	5,088	
DAUPHIN	2,442	1,857	1,886	6,185	
DELAWARE	3,734	2,272	2,194	8,200	
ELK	80	300	95	475	

County Name	Democratic	Republican	Other	Total
ERIE	1,260	1,579	1,189	4,028
FAYETTE	510	1,195	432	2,137
FOREST	9	42	15	66
FRANKLIN	745	1,674	913	3,332
FULTON	23	176	68	267
GREENE	124	391	130	645
HUNTINGDON	93	312	104	509
INDIANA	249	655	291	1,195
JEFFERSON	92	446	144	682
JUNIATA	40	175	50	265
LACKAWANNA	1,420	1,474	1,015	3,909
LANCASTER	2,978	4,110	2,816	9,904
LAWRENCE	310	769	317	1,396
LEBANON	675	1,253	706	2,634
LEHIGH	2,824	2,369	2,548	7,741
LUZERNE	1,618	2,328	1,438	5,384
LYCOMING	337	795	440	1,572
McKEAN	112	373	164	649
MERCER	528	1,088	491	2,107
MIFFLIN	99	328	121	548
MONROE	1,344	1,402	1,358	4,104
MONTGOMERY	5,996	3,927	3,836	13,879
MONTOUR	95	145	96	336
NORTHAMPTON	2,262	2,369	2,007	6,719
NORTHUMBERLAND	307	705	310	1,322
PERRY	119	413	180	712

County Name	Democratic	Republican	Other	Total
PHILADELPHIA	14,536	2,984	6,083	23,603
PIKE	508	965	676	2,149
POTTER	33	165	62	261
SCHUYLKILL	406	994	471	1,871
SNYDER	99	304	118	521
SOMERSET	197	875	231	1,303
SULLIVAN	18	55	29	102
SUSQUEHANNA	118	453	200	771
TIOGA	91	462	214	767
UNION	162	295	151	608
VENANGO	182	516	241	939
WARREN	109	420	192	721
WASHINGTON	966	1,876	851	3,693
WAYNE	256	654	370	1,280
WESTMORELAND	1,450	3,202	1,324	5,976
WYOMING	73	216	86	375
YORK	2,435	4,102	2,756	9,293
PENNSYLVANIA	78,808	84,580	61,025	224,638

Appendix F

This appendix contains a summary of the Department's compliance with the National Voter Registration Act of 1993.

The appendix illustrates the voter registration activity at the agency level monthly. Appendix F1 shows the total number of voter registration offers that were made, and Appendix F2 chart shows the number of offers that were declined.

		D.	County						Special Ed.		Para-	
Month	WIC	A.	MH/ID	CAO	cooc	C&Y	нс	SSHE	Prog.	AAA	Transit	Total
January	16,466	0	2,933	283,736	2,518	7,551	31	14	4	11,687	2,140	327,080
February	15,394	1	2,699	249,238	2,946	7,493	48	12	3	11,218	1,955	291,007
March	17,028	5	3,125	28,2736	4,316	7,934	26	13	0	12,688	2,287	330,158
April	14,384	0	2,816	249,721	5,258	6,997	46	18	0	10,869	1,959	29,2068
May	16,089	3	2,970	276,990	6,991	8,271	38	22	2	12,083	2,360	325,819
June	15,400	3	3,024	284,989	5,787	7,798	33	11	0	11,377	2,111	330,533
July	14,254	2	2,462	276,663	5,755	7,800	28	12	0	11,634	1,140	319,750
August	17,420	5	2,481	326,435	8,402	8,582	19	84	0	11,996	2,723	378,147
September	13,869	0	2,639	296,338	8,617	8,926	14	23	9	10,838	388	341,661
October	15,170	24	2,834	304,664	6,253	8,716	28	0	4	5,736	2,111	345,540
November	14,728	21	2276	338,663	3,725	7,328	37	0	0	10,695	2,096	377,293
December	13,639	19	2263	295,050	3,048	6,892	5	0	0	10,755	1,607	333,291
Total	183,841	83	32522	3,465,223	63,616	94,288	353	209	22	131,576	22,877	3,992347

Appendix F1 Number of voter registration offers made by NVRA agencies

Agency Legend
WIC - Women, Infants and Children
D.A Disability Agencies
County MH/ID - County Mental Health and Intellectual Disabilities
CAO - County Assistance Offices
COOC - Clerk of Orphan's Court
C&Y - County Children and Youth Offices
HC - Health Care facilities
SSHE - State System of Higher Education
Special Ed. Program - Bureau of Special Education
AAA - Area Agencies on Aging

Appendix F2
Number of voter registration offers declined

			County						Special Ed.		Para-	
Month	wic	D.A.	MH/ID	CAO	соос	C&Y	нс	SSHE	Prog.	AAA	Transit	Total
January	9,490	0	2,302	76,113	2,362	6,290	30	13	1	5,827	104	102,532
February	8,909	0	2,073	60,290	2,748	6,344	32	12	0	5,947	140	86,495
March	9,840	5	2,401	68,671	4,087	6,391	25	13	0	6,577	166	98,176
April	8,287	0	2,126	61,472	4,898	5,956	37	14	0	5,340	115	88,245
May	9,225	3	2,291	71,719	6,635	6,692	35	21	0	5,862	115	102,598
June	8,746	3	2,407	72,025	5,489	6,673	27	10	0	5,172	134	100,686
July	8,213	1	1,837	75,851	5,393	6,434	20	11	0	5,557	113	103,430
August	9,908	3	1,856	90,036	7,950	6,222	18	79	0	5,654	146	121,872
September	7,775	0	1,962	80,364	8,050	6,854	12	21	4	5,166	54	110,262
October	8,647	15	2,091	86,030	5,906	6,543	18	0	1	5,431	90	114,772
November	8,310	8	1675	96,630	3,167	5,514	28	0	0	4,921	93	118,671
December	7,762	13	1806	70,649	2,737	5,307	3	0	0	4,983	94	93,223
Total	105,112	51	24827	909,850	59422	75,220	285	194	6	66,437	1,364	1,240,962

Agency Legend
WIC - Women, Infants and Children
D.A Disability Agencies
County MH/ID - County Mental Health and Intellectual Disabilities
CAO - County Assistance Offices
COOC - Clerk of Orphan's Court
C&Y - County Children and Youth Offices
HC - Health Care facilities
SSHE - State System of Higher Education
Special Ed. Program - Bureau of Special Education
AAA - Area Agencies on Aging

